# Edinboro University

# MODERN FOOTBALL RECORDS AND FACTS BOOK 1965-93

## Edinboro University of Pennsylvania

## **1994 RECORDS AND FACTS BOOK**

## A proud member of the State System of Higher Education

The 1994 Modern Football Records and Football Facts Book has been compiled by the Edinboro University Sports Information Office to assist members of the media and other interested parties in the coverage of Fighting Scot football. It is designed as a supplement to the 1994 Football Media Guide to provide detailed information about Edinboro's football history and program.

All information contained within this publication dates back through 1965, unless otherwise noted. The reason for the discrepancies in a few areas is due to the fact that certain statistical categories were not maintained until the date indicated.

If additional information is desired, please contact the Sports Information Office, Todd V. Jay, director, Edinboro University, Edinboro, PA 16444. Office phone (814) 732-2811, FAX (814) 732-2596.

We in the Sports Information Office hope you find the 1994 Modern Football Records and Facts Book a useful tool in your continued support of Fighting Scot football. Enjoy the season.


#### Staff Credits:

William H. Adair, Assistant to the Sports Information Director Keith A. Uhrig, Former Graduate Assistant

## CONTENTS

#### **Team Records**

| Highs and Lows                 | 2   |
|--------------------------------|-----|
| Single Season Team Records     |     |
| The Last Time                  |     |
| All-Time Turnover Ratio        | 7   |
| Records Against All Opponents  | 8   |
| Edinboro's All-Time Record     |     |
| Edinboro's Biggest Wins/Losses | .14 |



Career Passing Yardage22Single Season Passing Yardage22Career Passing Attempts23Single Season Passing Attempts23Career Passing Completions24Single Season Passing Completions24Career Passing Touchdowns25Single Season Passing Touchdowns25Career Completion Percentage26Single Season Competion Percentage26Single Season Yards Per Completion27Single Season Thrown28Single Season Interceptions Thrown28

| ECEIVING                             | 29 |
|--------------------------------------|----|
| Career Receptions                    | 29 |
| Single Season Receptions             |    |
| Career Reception Yardage             |    |
| Single Season Reception Yardage      |    |
| Career Receiving Touchdowns          |    |
| Single Season Receiving Touchdowns . |    |
| Career Yards Per Catch               | 32 |
| Single Season Yards Per Catch        |    |
|                                      |    |

# KICKING33Career Kick Scoring33Single Season Kick Scoring33Career Field Goals34Single Season Field Goals34Career Field Goal Accuracy35Single Season Field Goal Accuracy35Career Extra Points36Single Season Extra Points36Career Extra Point Accuracy37Single Season Extra Point Accuracy37

| DEFENSE                            |
|------------------------------------|
| Career Tackles                     |
| Single Season Tackles              |
| Career Sacks40                     |
| Single Season Sacks40              |
| Career Tackles for Loss41          |
| Single Season Tackles for Loss41   |
| Career Interceptions               |
| Single Season Interceptions        |
| Career Pass Deflections            |
| Single Season Pass Deflections43   |
| Career Fumble Recoveries           |
| Single Season Fumble Recoveries 44 |

Year-By-Year Record .. Inside Back Cover 1994 Schedule ......Back Cover

## HIGHS AND LOWS

 Best Regular Season Record:
 9-0-0 (1971)

 Best Winning Percentage:
 .900 (1970, 7

 Worst Winning Percentage:
 .000 (1934, 3

 Most Wins:
 9 (1970, 71, 8

 Most Losses:
 8 (1955, 87)

 Longest Winning Streak:
 10 (1981-82)

 Longest Losing Streak:
 10 (1947-48)

9-0-0 (1971) .900 (1970, 71) .000 (1934, 35, 37, 40, 46, 51) 9 (1970, 71, 82, 90) 8 (1955, 87) 10 (1981-82) 10 (1947-48)

#### Most Consecutive Shutout Wins: Shutout Losses: Most Shutouts in a Single Season:

Most Times Shutout in a Single Season:

2 (1957, 70, 75, 80) 13 (1934-36) 3 (1975)

5 (1946, 47, 48, 55)

#### **Most Consecutive**

Regular Season Wins:18 (1970-72)Regular Season Losses:21 (1933-36)Most Consecutive Regular21 (1969-72)Most Consecutive Conference18 (1968-90)Games Without a Loss:18 (1988-90)

Most Consecutive Road Victories: Home Victories: Most Consecutive Winning Seasons: Losing Seasons:


13 (1989-91) 6 (1988-93) 11 (1942-55)

15 (1981-84)

#### **Highest National Rankings:**

During Season: Pre-Season: End of Season:

- #3 (1992, Week 8) #2 (1993 Football Digest) #7 (1989)
- NCAA Division II Playoff Appearances: 4 1989: North Dakota State 45, Edinboro 32 1990: Edinboro 38, Virginia Union 14 IUP 14, Edinboro 7 1992: Ferris State (MI) 19, Edinboro 15 1993: New Haven 48, Edinboro 28







## SINGLE SEASON TEAM RECORDS 1970-PRESENT

|                             | Most           | Least         |
|-----------------------------|----------------|---------------|
| First Downs                 | 243 (1990)     | 112 (1980)    |
| By Rush                     | 144 (1990)     | 60 (1978, 77) |
| By Pass                     | 91 (1990)      | 21 (1970)     |
| By Penalty                  | 21 (1993)      | 3 (1980)      |
| <b>Rushing Attempts</b>     | 582 (90)       | 378 (1974)    |
| Yards Rushing               | 3,078 (1971)   | 1,124 (1979)  |
| Yards Per Rush              | 6.2 (1971)     | 2.5 (1979)    |
| Passing Attempts            | 297 (1987)     | 109 (1970)    |
| Pass Completions            | 162 (1986)     | 37 (1970)     |
| Yards Passing               | 2,321 (1993)   | 585 (1970)    |
| Yards Per Pass              | 9.2 (1971)     | 5.0 (1981)    |
| Total Plays                 | 862 (1990)     | 564 (1980)    |
| Total Offense               | 5,148 (1990)   | 2,360 (1979)  |
| Yards Per Play              | 6.7 (1971)     | 3.8 (1979)    |
| Yards Per Game              | 448.6 (1989)   | 236.0 (1979)  |
| Penalties                   | 93 (1992)      | 43 (1973)     |
| Penalty Yards               | 947 (1976)     | 401 (1973)    |
| Fumbles                     | 42 (1977)      | 20 (1974)     |
| Fumbles Lost                | 28 (1977)      | 8 (1979, 74)  |
| Kickoff Returns             | 49 (1987)      | 18 (1980)     |
| <b>Kickoff Return Yards</b> | 1,000 (1987)   | 381 (1980)    |
| Kickoff Return Averag       | ge 25.2 (1984) | 14.7 (1979)   |
| Punts                       | 69 (1979)      | 38 (1989, 86) |
| Punt Yardage                | 2,597 (1977)   | 1,315 (1989)  |
| Punt Average                | 40.5 (1987)    | 31.0 (1979)   |
| Punt Returns                | 39 (1977)      | 19 (1993)     |
| Punt Return Yards           | 302 (1986)     | 105 (1993)    |
| Punt Return Average         | 15.0 (1971)    | 3.5 (1977)    |

## THE LAST TIME IN A GAME...

#### 500 Yards of Total Offense:

By Edinboro: 11/13/93 vs Millersville (524) By Opponent: 11/20/93 by New Haven (518)

#### 80 or More Offensive Plays:

By Edinboro: 11/20/93 vs New Haven (85) By Opponent: 11/6/93 by IUP (81)

#### 30 or More First Downs:

By Edinboro: 10/23/93 vs California (31) By Opponent: 11/20/93 by New Haven (30)

#### 30 or More Carries by an Individual:

By Edinboro: 10/30/93 Larry Jackson vs SlipperyRock(34) By Opponent: 11/6/93 Michael Mann, IUP (44)

#### 200 Yards Rushing by an Individual:

By Edinboro: 10/30/93 Larry Jackson vs Slippery Rock (201) By Opponent: 11/20/93 Roger Graham, New Haven (215)

#### 300 Yards Passing by an Individual:

By Edinboro: 11/3/90 Hal Galupi vs IUP (351) By Opponent: 10/3/92 Tim Myers, Clarion (327)

#### 20 Completions by an Individual:

By Edinboro: 11/20/93 Jody Dickerson vs New Haven (21) By Opponent: 11/7/92 Scott Woods, IUP (23)

#### 40 Passing Attempts by an Individual:

By Edinboro: 11/20/93 Jody Dickerson vs New Haven (42) By Opponent: 11/7/92 Scott Woods, IUP (40)

#### Three or More Touchdown Passes by Individual:

By Edinboro: 11/13/93 Jody Dickerson vs Millersville (3) By Opponent: 11/20/93 James Weir, New Haven (3)

#### 100 Yards Receiving by an Individual:

By Edinboro: 10/30/93 Lateef Walters vs Slippery Rock (139) By Opponent: 10/30/93 Duane Hitchcock, Slippery Rock (131)









## THE LAST TIME IN A GAME ...

#### Seven or More Receptions by an Individual:

By Edinboro: 10/31/92 Wrentie Martin vs Slippery Rock (7) By Opponent: 10/30/93 Greg Hopkins, Slippery Rock (8)

#### Three or More Touchdowns by an Individual:

By Edinboro: 10/24/92 Larry Jackson vs California (3) By Opponent: 10/30/93 Lamonte Coleman, Slippery Rock (4)

#### 15 or More Tackles by an Individual:

By Edinboro: 11/20/93 Jason Perkins vs New Haven (19) By Opponent: 10/30/93 Mike Elwood, Slippery Rock (20)

#### Two or More Interceptions by an Individual:

By Edinboro: 10/30/93 Jason Perkins vs Slippery Rock (2) By Opponent: 11/20/93 George Byrd, New Haven (2)

#### **Interception Returned for a Touchdown:**

By Edinboro: 10/24/92 Russell Cray vs California (31) By Opponent: 9/4/93 Mike Brooks, Ferris St. (25)

#### Fumble Returned for a Touchdown:

By Edinboro: 9/5/92 Devas Simmons vs Buffalo (recovered in endzone) By Opponent:

#### Safety Scored:

By Edinboro: 10/10/92 vs Lock Haven By Opponent: 10/30/93 by Slippery Rock

## Three or More Field Goals by an Individual:

By Edinboro: 9/12/92 Scott Rupert vs Northwood (3) By Opponent: 11/6/93 Mike Geary, IUP (3)

#### Six Extra Points by an Individual:

By Edinboro: 11/13/93 Scott Rupert vs Millersville (6) By Opponent: 11/20/93 John O'Riordan New Haven (6)

#### Punt Return for a Touchdown:

By Edinboro: 11/8/86 Floyd Faulkner vs California (80) By Opponent: 9/9/89 Phil DeBerry, Liberty (35)

## THE LAST TIME IN A GAME ...

#### **Kickoff Return for a Touchdown:**

By Edinboro: 10/30/93 Steve Russell vs Slippery Rock (92) By Opponent: 10/19/91 Winston Horshaw, Shippensburg (99)

#### Shutout:

By Edinboro: 10/2/93 vs Clarion (28-0) By Opponent: 11/2/91 by Slippery Rock (7-0)

#### Under 200 Yards of Total Offense:

By Edinboro: 9/7/91 vs Youngstown St. (163) By Opponent: 9/4/93 by Ferris St. (199)

#### Under 100 Yards Rushing as a Team:

By Edinboro: 10/31/92 vs Slippery Rock (72) By Opponent: 11/13/93 by Millersville (98)

#### Under 100 Yards Passing as a Team:

By Edinboro: 10/24/92 vs California (89) By Opponent: 11/6/93 by IUP (98)

## **TURNOVER RATIO 1970-PRESENT**

|             | RECORD       | FUMB      | LES       | FUMBLE    | s Lost    | INTERCER  | TIONS     | +/- |
|-------------|--------------|-----------|-----------|-----------|-----------|-----------|-----------|-----|
|             |              | EUP       | OPP       | EUP       | OPP       | EUP       | OPP       |     |
| 1993        | 8-3-0        | 26        | 24        | 13        | 15        | 15        | 22        | +9  |
| 1992        | 8-2-1        | 24        | 30        | 14        | 11        | 12        | 15        | 0   |
| 1991        | 7-4-0        | 34        | 22        | 19        | 14        | 14        | 7         | -12 |
| 1990        | 9-3-0        | 33        | 27        | 22        | 17        | 22        | 18        | -9  |
| 1989        | 8-3-0        | 25        | 32        | . 15      | 15        | 14        | 16        | +2  |
| 1988        | 5-4-1        | 24        | 18        | 11        | 13        | <u>16</u> | 22        | +8  |
| Under       |              |           |           |           |           |           |           |     |
| Hollma      | n 45-19-2    | 166       | 153       | 94        | 85        | 93        | 100       | -2  |
| 1987        | 3-8-0        | 24        | 26        | 10        | 15        | 16        | 14        | +3  |
| 1986        | 7-3-0        | 27        | 24        | 17        | 13        | 7         | 13        | +2  |
| 1985        | 5-4-1        | 21        | 19        | 9         | 6         | 11        | 14        | 0   |
| 1984        | 8-2-0        | 33        | 27        | 16        | 15        | 13        | 22        | +8  |
| 1983        | 8-2-0        | 27        | 31        | 15        | 16        | 9         | 22        | +14 |
| 1982        | 9-2-0        | 38        | 26        | 21        | 16        | 11        | 24        | +8  |
| 1981        | 4-6-0        | 39        | 12        | 22        | 8         | 19        | 23        | -10 |
| 1980        | 6-2-1        | 31        | 34        | 15        | 18        | 15        | 20        | +8  |
| 1979        | 4-6-0        | 22        | 24        | 8         | 12        | 13        | 19        | +10 |
| 1978        | 3-6-1        | 30        | 33        | 12        | 16        | 22        | 18        | 0   |
| 1977        | 3-6-1        | 42        | 30        | 28        | 15        | 14        | 13        | -14 |
| 1976        | 6-4-0        | 35        | 35        | 19        | 21        | 9         | 18        | +11 |
| 1975        | 8-3-0        | 35        | 28        | 22        | 13        | 13        | 16        | -6  |
| 1974        | 5-2-2        | 20        | 20        | 8         | 6         | 10        | 9         | -3  |
| 1973        | 4-4-1        | 27        | 30        | 17        | 21        | 10        | 15        | +9  |
| 1972        | 3-5-1        | 30        | 13        | 18        | 9         | 10        | 17        | -2  |
| 1971        | 9-1-0        | 30        | 22        | 21        | 12        | 9         | 26        | +8  |
| <u>1970</u> | <u>9-1-0</u> | <u>24</u> | <u>26</u> | <u>15</u> | <u>12</u> | <u>14</u> | <u>16</u> | -1  |
| 24 yrs      | 149-86-10    | 701       | 613       | 387       | 329       | 318       | 419       | +43 |

#### Winning Percentage: .629

Avg. Fumbles/Year: 29.2 Avg. Fumbles Lost/Year: 16.1 Avg. Interceptions Thrown/Year: 13.3 Avg. Fumbles Caused/Year: 25.5 Avg. Fumbles Recovered/Year: 13.7 Avg. Intercepted Passes/Year: 17.5

#### ALFRED

Edinboro's Record: 0-1-0 Last Played: 1928 Result: Lost 6-2 Longest Winning Streak By Edinboro: 0 By Alfred: 1 Current Streak: Lost 1 Largest Margin of Victory By Edinboro: never won By Alfred: 6-2 (1928)

#### ALLIANCE

Edinboro's Record: 5-4-0 Last Played: 1949 Result: Won 19-7 Longest Winning Streak By Edinboro: 3 By Alliance: 3 Current Streak: Won 1 Largest Margin of Victory By Edinboro: 83-0 (1928) By Alliance: 20-0 (1946)

#### BALDWIN-WALLACE

Edinboro's Record: 1-2-1 Last Played: 1975 Result: Lost 35-14 Longest Winning Streak By Edinboro: 1 By Baldwin-Wallace: 1 Current Streak: Lost 1 Largest Margin of Victory By Edinboro: 21-13 (1974) By Baldwin-Wallace: 68-0 (1966)

#### BRIDGEWATER

Edinboro's Record: 2-0-0 Last Played: 1965 Result: Won 29-13 Longest Winning Streak By Edinboro: 2 By Bridgewater: 0 Current Streak: Won 2 Largest Margin of Victory By Edinboro: 47-0 (1964) By Bridgewater: never won

#### **BUFFALO STATE**

Edinboro's Record: 1-0-0 Last Played: 1983 Result: Won 59-0 Longest Winning Streak By Edinboro: 1 By Buffalo State: 0 Current Streak: Won 1 Largest Margin of Victory By Edinboro: 59-0 (1983) By Buffalo State: never won

#### ALLEGHENY

Edinboro's Record: 2-2-0 Last Played: 1933 Result: Won 7-0 Longest Winning Streak By Edinboro: 2 By Allegheny: 2 Current Streak: Won 2 Largest Margin of Victory By Edinboro: 7-0 (Twice '32 & '33) By Allegheny: 21-0 (1930)

#### ASHLAND

Edinboro's Record: 3-2-0 Last Played: 1973 Result: Lost 37-0 Longest Winning Streak By Edinboro: 3 By Ashland: 2 Current Streak: Lost 2 Largest Margin of Victory By Edinboro: 52-7 (1953) By Ashland: 51-7 (1972)

#### BLOOMSBURG

Edinboro's Record: 4-0-0 Hollman: 2-0-0 Last Played: 1991 Result: Won 23-21 Longest Winning Streak By Edinboro: 4 By Bloomsburg: 0 Current Streak: Won 4 Largest Margin of Victory By Edinboro: 34-7 (1982) By Bloomsburg: never won

#### BROCKPORT STATE

Edinboro's Record: 7-5-1 Last Played: 1969 Result: Won 40-29 Longest Winning Streak By Edinboro: 3 By Brockport State: 3 Current Streak: Won 1 Largest Margin of Victory By Edinboro: 35-6 (1961) By Brockport State: 27-7 (1951)

#### BUFFALO

Edinboro's Record: 5-0-0 Holiman: 2-0-0 Last Played: 1993 Result: Won 28-17 Longest Winning Streak By Edinboro: 5 By Buffalo: 0 Current Streak: Won 5 Largest Margin of Victory By Edinboro: 37-0 (1928) By Buffalo: never won

#### C.W. Post

Edinboro's Record: 0-2-0 Last Played: 1978 Result: Lost 28-7 Longest Winning Streak By Edinboro: 0 By C.W. Post: 2 Current Streak: Lost 2 Largest Margin of Victory By Edinboro: never won By C.W. Post: 28-7 (1978)

#### CANISIUS

Edinboro's Record: 0-1-0 Last Played: 1930 Result: Lost 39-6 Longest Winning Streak By Edinboro: 0 By Canisius: 1 Current Streak: Lost 1 Largest Margin of Victory By Edinboro: never won By Canisius: 39-6 (1930)

#### CASE TECH

Edinboro's Record: 1-1-0 Last Played: 1956 Result: Won 27-15 Longest Winning Streak By Edinboro: 1 By Case Tech: 1 Current Streak: Won 1 Largest Margin of Victory By Edinboro: 27-15 (1956) By Case Tech: 19-0 (1955)

#### CHEYNEY

Edinboro's Record: 1-1-0 Last Played: 1970 Result: Won 37-0 Longest Winning Streak By Edinboro: 1 By Cheyney: 1 Current Streak: Won 1 Largest Margin of Victory By Edinboro: 37-0 (1970) By Cheyney: 13-12 (1967)

#### CORTLAND (NY)

Edinboro's Record: 1-1-0 Last Played: 1971 Result: Won 34-11 Longest Winning Streak By Edinboro: 1 By Cortland: 1 Current Streak: Won 1 Largest Margin of Victory By Edinboro: 34-11 (1971) By Cortland: 14-9 (1972)

#### CALIFORNIA (PA)

Edinboro's Record: 26-32-2 Holiman: 6-0-0 Last Played: 1993 Result: Won 32-7 Longest Winning Streak By Edinboro: 8 By California: 8 Current Streak: Won 6 Largest Margin of Victory By Edinboro: 47-7 (1971); 54-14 (1989) By California: 41-0 (1959)

#### **CARNEGIE TECH**

Edinboro's Record: 0-1-0 Last Played: 1954 Result: Lost 26-6 Longest Winning Streak By Edinboro: 0 By Carnegie Tech: 1 Current Streak: Lost 1 Largest Margin of Victory By Edinboro: never won By Carnegie Tech: 26-6 (1954)

#### **CENTRAL CONNECTICUT**

Edinboro's Record: 3-1-0 Last Played: 1987 Result: Won 14-7 Longest Winning Streak By Edinboro: 2 By Central Connecticut: 1 Current Streak: Won 2 Largest Margin of Victory By Edinboro: 40-13 (1985) By Central Connecticut: 24-11 (1973)

#### CLARION

Edinboro's Record: 31-32-2 Hollman: 6-0-0 Last Played: 1993 Result: Won 28-0 Longest Winning Streak By Edinboro: 6 By Clarion: 6 Current Streak: Won 6 Largest Margin of Victory By Edinboro: 68-0 (1930) By Clarion: 50-0 (1946)

#### CURRY

Edinboro's Record: 1-0-0 Last Played: 1965 Result: Won 48-0 Longest Winning Streak By Edinboro: 1 By Curry: 0 Current Streak: Won 1 Largest Margin of Victory By Edinboro: 48-0 (1965) By Curry: never won

#### DISTRICT OF COLUMBIA

Edinboro's Record: 1-0-0 Last Played: 1984 Result: Won 58-10 Longest Winning Streak By Edinboro: 1 By District of Columbia: 0 Current Streak: Won 1 Largest Margin of Victory By Edinboro: 58-10 (1984) By District of Columbia: never won

#### EAST STROUDSBURG

Edinboro's Record: 2-4-0 Last Played: 1985 Result: Won 30-14 Longest Winning Streak By Edinboro: 2 By East Stroudsburg: 4 Current Streak: Won 2 Largest Margin of Victory By Edinboro: 40-20 (1984) By East Stroudsburg: 49-15 (1968)

#### EUREKA (IL)

Edinboro's Record: 1-0-0 Last Played: 1971 Result: Won 57-0 Longest Winning Streak By Edinboro: 1 By Eureka: 0 Current Streak: Won 1 Largest Margin of Victory By Edinboro: 57-0 (1971) By Eureka: never won

#### FERRIS STATE (MI)

Edinboro's Record: 0-2-0 Holiman: 0-2-0 Last Played: 1993 Result: Lost 23-9 Longest Winning Streak By Edinboro: 0 By Ferris State: 2 Current Streak: Lost 2 Largest Margin of Victory By Edinboro: never won

#### FREDERICK

Edinboro's Record: 0-1-0 Last Played: 1961 Result: Lost 14-6 Longest Winning Streak By Edinboro: 0 By Frederick: 1 Current Streak: Lost 1 Largest Margin of Victory By Edinboro: never won By Frederick: 14-6 (1961)

#### DUQUESNE

Edinboro's Record: 0-1-0 Last Played: 1929 Result: Lost 14-0 Longest Winning Streak By Edinboro: 0 By Duquesne: 1 Current Streak: Lost 1 Largest Margin of Victory By Edinboro: never won By Duquesne: 14-0 (1929)

#### ELIZABETH CITY

Edinboro's Record: 1-0-0 Hollman: 1-0-0 Last Played: 1993 Result: Won 34-27 Longest Winning Streak By Edinboro: 1 By Elizabeth City: 0 Current Streak: Won 1 Largest Margin of Victory By Edinboro: 34-27 (1993) By Elizabeth City: never won

#### FAIRMONT STATE

Edinboro's Record: 4-6-2 Hollman: 2-0-0 Last Played: 1991 Result: Won 31-21 Longest Winning Streak By Edinboro: 3 By Fairmont State: 3 Current Streak: Won 3 Largest Margin of Victory By Edinboro: 57-33 (1986) By Fairmont State: 20-0 (1975)

#### FINDLAY

Edinboro's Record: 0-1-0 Last Played: 1947 Result: Lost 34-12 Longest Winning Streak By Edinboro: 0 By Findlay: 1 Current Streak: Lost 1 Largest Margin of Victory By Edinboro: never won By Findlay: 34-12 (1947)

#### **FROSTBURG STATE**

Edinboro's Record: 2-0-0 Last Played: 1977 Result: Won 19-0 Longest Winning Streak By Edinboro: 2 By Frostburg State: 0 Current Streak: Won 2 Largest Margin of Victory By Edinboro: 53-13 (1976) By Frostburg State: never won



Edinboro's Record: 5-1-0 Last Played: 1969 Result: Won 34-12 Longest Winning Streak By Edinboro: 4 By Geneva: 1 Current Streak: Won 4 Largest Margin of Victory By Edinboro: 31-7 (1968) By Geneva: 14-0 (1953)

#### HIRAM

Edinboro's Record: 0-0-1 Last Played: 1959 Result: Tied 6-6 Longest Winning Streak By Edinboro: 0 By Hiram: 0 Current Streak: 0 Largest Margin of Victory By Edinboro: never won By Hiram: never won

#### JOHN CARROLL

Edinboro's Record: 1-2-0 Last Played: 1960 Result: Won 14-7 Longest Winning Streak By Edinboro: 1 By John Carroll: 2 Current Streak: Won 1 Largest Margin of Victory By Edinboro: 14-7 (1960) By John Carroll: 32-0 (1955)

#### KENYON

Edinboro's Record: 1-0-0 Last Played: 1974 Result: Won 22-21 Longest Winning Streak By Edinboro: 1 By Kenyon: 0 Current Streak: Won 1 Largest Margin of Victory By Edinboro: 22-21 (1974) By Kenyon: never won

#### LIBERTY

Edinboro's Record: 0-3-0 Holiman: 0-2-0 Last Played: 1989 Result: Lost 51-27 Longest Winning Streak By Edinboro: 0 By Liberty: 3 Current Streak: Lost 3 Largest Margin of Victory By Edinboro: never won By Liberty: 51-27 (1989)

#### GROVE CITY

Edinboro's Record: 4-3-0 Last Played: 1963 Result: Won 27-7 Longest Winning Streak By Edinboro: 3 By Grove City: 2 Current Streak: Won 3 Largest Margin of Victory By Edinboro: 55-0 (1956) By Grove City: 33-0 (1933)

#### INDIANA (PA)

Edinboro's Record: 16-42-4 Holiman: 1-5-1 Last Played: 1993 Result: Lost 31-24 Longest Winning Streak By Edinboro: 3 (twice) By IUP: 14 Current Streak: Lost 1 Largest Margin of Victory By Edinboro: 37-0 (1989) By IUP: 58-0 (1968)

#### KENT STATE

Edinboro's Record: 1-1-0 Last Played: 1927 Result: Won 6-0 Longest Winning Streak By Edinboro: 1 By Kent State: 1 Current Streak: Won 1 Largest Margin of Victory By Edinboro: 6-0 (1927) By Kent State: 12-0 (1926)

#### KUTZTOWN

Edinboro's Record: 1-1-0 Holiman: 1-1-0 Last Played: 1989 Result: Won 42-21 Longest Winning Streak By Edinboro: 1 By Kutztown: 1 Current Streak: Won 1 Largest Margin of Victory By Edinboro: 42-21 (1989) By Kutztown: 34-22 (1988)

#### LOCK HAVEN

Edinboro's Record: 22-13-1 Hoilman: 6-0-0 Last Played: 1993 Result: Won 52-20 Longest Winning Streak By Edinboro: 12 By Lock Haven: 6 Current Streak: Won 12 Largest Margin of Victory By Edinboro: 52-0 (1975) By Lock Haven: 56-21 (1968)

#### LYCOMING

Edinboro's Record: 1-1-0 Last Played: 1961 Result: Won 20-6 Longest Winning Streak By Edinboro: 1 By Lycoming: 1 Current Streak: Won 1 Largest Margin of Victory By Edinboro: 20-6 (1961) By Lycoming: 12-6 (1960)

#### MERCYHURST

Edinboro's Record: 2-0-0 Last Played: 1983 Result: Won 74-13 Longest Winning Streak By Edinboro: 2 By Mercyhurst: 0 Current Streak: Won 2 Largest Margin of Victory By Edinboro: 74-13 (1983) By Mercyhurst: never won

#### MILLERSVILLE

Edinboro's Record: 3-3-0 Hollman: 2-0-0 Last Played: 1993 Result: Won 52-27 Longest Winning Streak By Edinboro: 3 By Millersville: 3 Current Streak: Won 3 Largest Margin of Victory By Edinboro: 28-0 (1980) By Millersville: 24-12 (1977)

#### NEW HAVEN

Edinboro's Record: 3-2-0 Holiman: 1-2-0 Last Played: 1993 Playoffs Result: Lost 48-28 Longest Winning Streak By Edinboro: 2 By New Haven: 1 Current Streak: Lost 1 Largest Margin of Victory By Edinboro: 46-13 (1989) By New Haven: 48-28 (1993 Playoffs)

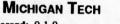
#### NORTHWOOD INSTITUTE

Edinboro's Record: 2-0-0 Holiman: 2-0-0 Last Played: 1992 Result: Won 37-13 Longest Winning Streak By Edinboro: 2 By Northwood: 0 Current Streak: Won 2 Largest Margin of Victory By Edinboro: 37-13 (1992) By Northwood: never won

#### MANSFIELD

Edinboro's Record: 10-11-1 Last Played: 1987 Result: Won 21-10 Longest Winning Streak By Edinboro: 9 By Mansfield: 10 Current Streak: Won 1 Largest Margin of Victory By Edinboro: 33-6 (1982) By Mansfield: 51-7 (1946)





Edinboro's Record: 0-1-0 Last Played: 1964 Result: Lost 8-7 Longest Winning Streak By Edinboro: 0 By Michigan Tech: 1 Current Streak: Lost 1 Largest Margin of Victory By Edinboro: never won By Michigan Tech: 8-7 (1964)

#### MUSKINGUM

Edinboro's Record: 1-1-0 Last Played: 1979 Result: Won 28-13 Longest Winning Streak By Edinboro: 1 By Muskingum: 1 Current Streak: Won 1 Largest Margin of Victory By Edinboro: 28-13 (1979) By Muskingum: 23-10 (1978)

#### NORTH DAKOTA STATE

Edinboro's Record: 0-1-0 Holiman: 0-1-0 Last Played: 1989 playoffs Result: Lost 45-32 Longest Winning Streak By Edinboro: 0 By North Dakota State: 1 Current Streak: Lost 1 Largest Margin of Victory By Edinboro: never won By North Dakota State: 45-32 (1992)

#### **OHIO NORTHERN**

Edinboro's Record: 2-1-0 Last Played: 1971 Result: Won 19-0 Longest Winning Streak By Edinboro: 1 By Ohio Northern: 1 Current Streak: Won 1 Largest Margin of Victory By Edinboro: 19-0 (1971) By Ohio Northern: 27-7 (1969)

#### SAGINAW VALLEY

Edinboro's Record: 2-1-0 Holiman: 1-0-0 Last Played: 1988 Result: Won 37-28 Longest Winning Streak By Edinboro: 1 By Saginaw Valley: 1 Current Streak: Won 1 Largest Margin of Victory By Edinboro: 21-0 (1975) By Saginaw Valley: 21-17 (1977)

#### SLIPPERY ROCK

Edinboro's Record: 18-37-7 Hollman: 3-2-1 Last Played: 1993 Result: Won 41-38 Longest Winning Streak By Edinboro: 5 By Slippery Rock: 15 Current Streak: Won 1 Largest Margin of Victory By Edinboro: 62-7 (1989) By Slippery Rock: 72-0 (1935)

#### SOUTHERN CONNECTICUT

Edinboro's Record: 2-0-0 Holiman: 2-0-0 Last Played: 1992 Result: Won 41-0 Longest Winning Streak By Edinboro: 2 By Southern Connecticut: 0 Current Streak: Won 2 Largest Margin of Victory By Edinboro: 41-0 (1992) By Southern Connecticut: never won

#### ST. VINCENT

Edinboro's Record: 0-2-0 Last Played: 1959 Result: Lost 29-23 Longest Winning Streak By Edinboro: 0 By St. Vincent: 2 Current Streak: Lost 2 Largest Margin of Victory By Edinboro: never won By St. Vincent: 40-0 (1929)

#### **VIRGINIA UNION**

Edinboro's Record: 1-0-0 Holiman: 1-0-0 Last Played: 1990 playoffs Result: Won 38-14 Longest Winning Streak By Edinboro: 1 By Virginia Union: 0 Current Streak: Won 1 Largest Margin of Victory By Edinboro: 38-14 (1990) By Virginia Union: never won

#### SHIPPENSBURG

Edinboro's Record: 15-17-1 Holiman: 5-1-0 Last Played: 1993 Result: Won 34-17 Longest Winning Streak By Edinboro: 5 By Shippensburg: 4 (twice) Current Streak: Won 2 Largest Margin of Victory By Edinboro: 60-6 (1989) By Shippensburg: 42-0 (1966)

#### SHEPHERD

Edinboro's Record: 1-2-0 Hollman: 1-0-0 Last Played: 1990 Result: Won 48-6 Longest Winning Streak By Edinboro: 1 By Shepherd: 2 Current Streak: Won 1 Largest Margin of Victory By Edinboro: 48-6 (1990) By Shepherd: 25-15 (1987)

#### ST. FRANCIS

Edinboro's Record: 0-1-0 Last Played: 1953 Result: Lost 13-6 Longest Winning Streak By Edinboro: 0 By St. Francis: 1 Current Streak: Lost 1 Largest Margin of Victory By Edinboro: never won By St. Francis: 13-6 (1953)

#### THIEL

Edinboro's Record: 1-8-0 Last Played: 1952 Result: Won 39-7 Longest Winning Streak By Edinboro: 1 By Thiel: 8 Current Streak: Won 1 Largest Margin of Victory By Edinboro: 39-7 (1952) By Thiel: 26-0 (1947)

#### WAYNESBURG

Edinboro's Record: 2-1-0 Last Played: 1972 Result: Won 23-6 Longest Winning Streak By Edinboro: 2 By Waynesburg: 1 Current Streak: Won 2 Largest Margin of Victory By Edinboro: 32-10 (1971) By Waynesburg: 13-7 (1957)

#### WAYNE STATE

Edinboro's Record: 1-0-1 Last Played: 1986 Result: Won 27-24 Longest Winning Streak By Edinboro: 1 By Wayne State: 0 Current Streak: Won 1 Largest Margin of Victory By Edinboro: 27-24 (1986) By Wayne State: Tied 23-23 (1985)

#### WEST LIBERTY

Edinboro's Record: 2-2-0 Last Played: 1984 Result: Won 40-14 Longest Winning Streak By Edinboro: 2 By West Liberty: 2 Current Streak: Won 2 Largest Margin of Victory By Edinboro: 41-3 (1983) By West Liberty: 26-0 (1947)

#### WESTMINSTER

Edinboro's Record: 2-12-0 Last Played: 1980 Result: Won 24-0 Longest Winning Streak By Edinboro: 2 By Westminster: 12 Current Streak: Won 2 Largest Margin of Victory By Edinboro: 24-0 (1980) By Westminster: 45-0 (1935) WEST CHESTER

Edinboro's Record: 1-3-0 Last Played: 1987 Result: Lost 49-28 Longest Winning Streak By Edinboro: 1 By West Chester: 3 Current Streak: Lost 3 Largest Margin of Victory By Edinboro: 14-6 (1970) By West Chester: 37-9 (1986)

#### WEST VIRGINIA WESLEYAN

Edinboro's Record: 3-0-0 Last Played: 1984 Result: Won 42-0 Longest Winning Streak By Edinboro: 3 By West Virginia Wesleyan: 0 Current Streak: Won 3 Largest Margin of Victory By Edinboro: 42-0 (1984) By West Virginia Wesleyan: never won

#### YOUNGSTOWN STATE

Edinboro's Record: 0-3-0 Holiman: 0-3-0 Last Played: 1991 Result: Lost 24-0 Longest Winning Streak By Edinboro: 0 By Youngstown State: 3 Current Streak: Lost 3 Largest Margin of Victory By Edinboro: never won By Youngstown State: 24-0 (1991)

EDINBORO'S OVERALL RECORD 1926-93: vs. PSAC-WEST: 131-171-17 vs. Non -Conference: 103-106-7 OVERALL: 234-277-24

3. 58 points (58-0 to IUP, 1968)

4. 50 points (50-0 to Clarion, 1950)

## EDINBORO'S BIGGEST WINS EDINBORO'S BIGGEST LOSSES

- 1. 83 points (83-0 vs. Alliance, 1928)
- 2. 68 points (68-0 vs. Clarion, 1930)
- 3. 61 points (74-13 vs. Mercyhurst, 1983)
- 4. 59 points (59-0 vs. Buffalo State, 1983)
- 5. 57 points (57-0 vs. Eureka, IL, 1971)
- 55 points (62-7 vs. Slippery Rock, 1989)
   55 points (55-0 vs. Grove City, 1956)
- 8. 54 points (60-6 vs. Shippensburg, 1989)
- 9. 52 points (52-0 vs. Lock Haven, 1975)
- 10. 48 points (58-10 vs. District of
- Columbia, 1984) 48 points (48-0 vs. Curry, 1965)

49 points (49-0 to Grove City, 1933)
 45 points (45-0 to Westminster, 1935)
 44 points (51-7 to Ashland, 1972)
 44 points (51-7 to Mansfield, 1946)

1. 72 points (72-0 to Slippery Rock, 1935)


2. 68 points (68-0 to Baldwin-Wallace, 1966)

9. 42 points (42-0 to Shippensburg, 1966)
 10. 41 points (41-0 to California, 1959)

# CAREER AND SINGLE SEASON INDIVIDUAL RECORDS

## RUSHING CAREER RUSHING LEADERS

| Player             | Years    | Yardage Total |
|--------------------|----------|---------------|
| 1. Al Raines       | 1969-71  | 3,399         |
| 2. Elbert Cole     | 1986-89  | 3,341         |
| 3. Lester Frye     | 1989-91  | 2,626         |
| 4. LARRY JACKSON   | 1991-PRI |               |
| 5. Dave Green      | 1975-76  | 1,978         |
| 6. Floyd Faulkner  | 1984-87  | 1,845         |
| 7. Keith Collier   | 1981-83  | 1,684         |
| 8. Derrick Russell | 1990-92  | 1,673         |
| 9. Bob Mengerink   | 1969-71  | 1,435         |
| 10. Rich Holmes    | 1974-75  | 1,302         |
| 11. Jim Romaniszyn | 1970-72  | 1,266         |
| 12. Damon Chambers | 1982-84  | 1,227         |
| 13. Dave Span      | 1981-85  | 1,107         |
| 14. Joe Early      | 1977-80  | 1,095         |
| 15. Chris Conway   | 1987-90  | 1,034         |
| 16. Bryan Libert   | 1974-77  | 1,031         |
| 17. Joe Sanford    | 1970-71  | 1,026         |
| 18. Blair Hrovat   | 1981-84  | 967           |
| 19. Andy Parma     | 1977-79  | 885           |
| 20. Mike Ray       | 1978-81  | 843           |
| 21. Ray Rhodes     | 1983-84  | 806           |
| 22. Jeff Delbane   | 1975-77  | 734           |
| 23. Jim Pisano     | 1983-86  | 728           |
| 24. Bob Klenk      | 1982-84  | 713           |
| 25. Ross Rankin    | 1985-86  | 681           |



## SINGLE SEASON RUSHING LEADERS

| Player              | Year | Yardage Total |
|---------------------|------|---------------|
| 1. Lester Frye      | 1990 | 1,630         |
| 2. Elbert Cole      | 1989 | 1,507         |
| 3. Al Raines        | 1971 | 1,358         |
| 4. Dave Green       | 1975 | 1,239         |
| 5. Larry Jackson    | 1992 | 1,218         |
| 6. Al Raines        | 1969 | 1,208         |
| 7. Larry Jackson    | 1993 | 1,171         |
| 8. Elbert Cole      | 1988 | 909           |
| 9. Jim Romaniszyn   | 1972 | 859           |
| 10. Al Raines       | 1970 | 833           |
| 11. Floyd Faulkner  | 1986 | 824           |
| 12. Rich Holmes     | 1975 | 822           |
| 13. Bob Mengerink   | 1971 | 812           |
| 14. Keith Collier   | 1981 | 764           |
| 15. Lester Frye     | 1991 | 741           |
| 16. Dave Green      | 1976 | 739           |
| 17. Bryan Libert    | 1977 | 713           |
| 18. Andy Parma      | 1978 | 706           |
| 19. Dave Span       | 1985 | 685           |
| 20. Derrick Russell | 1990 | 656           |
| 21. Elbert Cole     | 1987 | 635           |
| 22. Joe Sanford     | 1970 | 620           |
| 23. Ray Rhodes      | 1984 | 619           |
| 24. Derrick Russell | 1992 | 614           |
| 25. Bob Mengerink   | 1970 | 610           |

## CAREER RUSHING ATTEMPTS

| Player                | Year         | Attempts |
|-----------------------|--------------|----------|
| 1. Elbert Cole        | 1986-89      | 642      |
| 2. Al Raines          | 1969-71      | 506      |
| 3. Lester Frye        | 1989-91      | 503      |
| 4. LARRY JACKSON      | 1991-PRESENT | 443      |
| 5. Blair Hrovat       | 1981-84      | 377      |
| 6. Dave Green         | 1975-76      | 361      |
| 7. Floyd Faulkner     | 1984-87      | 357      |
| 8. Keith Collier      | 1981-83      | 333      |
| 9. JODY DICKERSON     | 1991-PRESENT | 294      |
| 10. Rich Holmes       | 1974-75      | 286      |
| 11. Derrick Russell   | 1990-92      | 282      |
| 12. Bob Mengerink     | 1969-71      | 273      |
| 13. Joe Early         | 1977-80      | 271      |
| Jim Romaniszyn        | 1970-72      | 271      |
| 15. Bryan Libert      | 1974-77      | 238      |
| 16. Mike Ray          | 1978-81      | 224      |
| 17. Chris Conway      | 1987-90      | 215      |
| 18. Joe Sanford       | 1970-71      | 201      |
| 19. Damon Chambers    | 1982-84      | 196      |
| 20. Andy Parma        | 1977-79      | 194      |
| 21. Corey Hill        | 1990-93      | 185      |
| 22. Dave Span         | 1981-85      | 176      |
| 23. Scott Dodds       | 1984-86      | 175      |
| 24. Melvin Morrisette | 1973-75      | 169      |
| 25. Jim Pisano        | 1983-86      | 167      |



## SINGLE SEASON RUSHING ATTEMPTS

| Player             | Year | Attempts |
|--------------------|------|----------|
| 1. Lester Frye     | 1990 | 317      |
| 2. Elbert Cole     | 1989 | 238      |
| 3. Dave Green      | 1975 | 217      |
| 4. Larry Jackson   | 1992 | 213      |
| 5. Elbert Cole     | 1988 | 212      |
| 6. Larry Jackson   | 1993 | 201      |
| 7. Al Raines       | 1969 | 201      |
| 8. Jim Romaniszyn  | 1972 | 180      |
| 9. Andy Parma      | 1978 | 164      |
| 10. Rich Holmes    | 1975 | 160      |
| 11. Al Raines      | 1971 | 159      |
| 12. Corey Hill     | 1993 | 155      |
| 13. Keith Collier  | 1981 | 153      |
| 14. Blair Hrovat   | 1982 | 148      |
| 15. Lester Frye    | 1991 | 146      |
| Bryan Libert       | 1977 | 146      |
| Al Raines          | 1970 | 146      |
| 18. Dave Green     | 1976 | 144      |
| 19. Elbert Cole    | 1987 | 140      |
| 20. Bob Mengerink  | 1971 | 137      |
| 21. Bob Mengerink  | 1970 | 133      |
| 22. Joe Early      | 1980 | 130      |
| 23. Floyd Faulkner | 1986 | 127      |
| 24. Rich Holmes    | 1974 | 126      |
| 25. Floyd Faulkner | 1987 | 123      |

## CAREER RUSHING TOUCHDOWNS

| Player             | Years R     | ushing TDs |
|--------------------|-------------|------------|
| 1. Elbert Cole     | 1986-89     | 40         |
| 2. Al Raines       | 1969-71     | 37         |
| 3. LARRY JACKSON   | 1991-PRESEN | NT 27      |
| Lester Frye        | 1989-91     | 27         |
| 5. Floyd Faulkner  | 1984-87     | 18         |
| 6. Jim Romaniszyn  | 1970-72     | 16         |
| 7. Derrick Russell | 1990-92     | 15         |
| Damon Chambers     | 1982-84     | 15         |
| Dave Green         | 1975-76     | 15         |
| Rich Holmes        | 1974-75     | 15         |
| Bob Mengerink      | 1969-71     | 15         |
| 12. Chris Conway   | 1987-90     | 12         |
| Blair Hrovat       | 1981-84     | 12         |
| 14. Bob Klenk      | 1982-84     | 10         |
| Joe Sanford        | 1970-71     | 10         |
|                    |             |            |

## SINGLE SEASON RUSHING TOUCHDOWNS

| Plaver           | Year | <b>Rushing TDs</b> |
|------------------|------|--------------------|
| 1. Elbert Cole   | 1989 | 21*                |
| 2. Larry Jackson | 1992 | 17                 |
| 3. Al Raines     | 1971 | 16                 |
| 4. Al Raines     | 1969 | 13                 |
| 5. Lester Frye   | 1990 | 12                 |
| Jim Romaniszyn   | 1972 | 12                 |
| 7. Lester Frye   | 1991 | 11                 |
| Floyd Faulkner   | 1986 | 11                 |
| 9. Bob Mengerink | 1971 | 10                 |
| 10. Elbert Cole  | 1988 | 9                  |
| Bob Klenk        | 1983 | 9                  |
| Dave Green       | 1975 | 9                  |
| Rich Holmes      | 1975 | 9                  |

\*PSAC Record

## CAREER YARDS PER CARRY MINIMUM 150 CARRIES

ŧ.

|  | OU UAIMILU  |           |
|--|-------------|-----------|
| Player   | Years 1     | Yds/Carry |
| 1. Al Raines   | 1969-71     | 6.7       |
| 2. Dave Span   | 1981-85     | 6.3       |
| Damon Chambers   | 1982-84     | 6.3       |
| 4. Derrick Russell   | 1990-92     | 5.9       |
| 5. LARRY JACKSON   | 1991-PRESEN | Г 5.8     |
| 6. Dave Green  | 1975-76     | 5.5       |
| 7. Ray Rhodes  | 1983-84     | 5.3       |
| Bob Mengerink  | 1969-71     | 5.3       |
| 9. Lester Frye   | 1989-91     | 5.2       |
| Elbert Cole  | 1986-89     | 5.2       |
| Floyd Faulkner   | 1984-87     | 5.2       |
| 12. Keith Collier  | 1981-83     | 5.1       |
| Joe Sanford  | 1970-71     | 5.1       |
| 14. Chris Conway   | 1987-90     | 4.8       |
| 15. Jim Romaniszyn   | 1970-72     | 4.7       |
| the second s |             |           |

## SINGLE SEASON YARDS PER CARRY MINIMUM 50 CARRIES

| <u>Player</u>      | Years | Yds/Carry |
|--------------------|-------|-----------|
| 1. Al Raines       | 1971  | 8.7       |
| 2. Bob Klenk       | 1983  | 7.2       |
| 3. Derrick Russell | 1990  | 6.8       |
| 4. Floyd Faulkner  | 1986  | 6.5       |
| 5. Elbert Cole     | 1989  | 6.3       |
| Damon Chambers     | 1983  | 6.3       |
| Jack McCurry       | 1970  | 6.3       |
| 8. Al Raines       | 1969  | 6.0       |
| 9. Derrick Russell | 1991  | 5.9       |
| Bob Mengerink      | 1971  | 5.9       |
| 11. Larry Jackson  | 1993  | 5.8       |
| Dave Span          | 1985  | 5.8       |
| Damon Chambers     | 1984  | 5.8       |
| 14. Larry Jackson  | 1992  | 5.7       |
| Dave Green         | 1975  | 5.7       |
| Al Raines          | 1970  | 5.7       |
|                    |       |           |

## PASSING CAREER PASSING YARDAGE

| Player              | Years               | Yards |
|---------------------|---------------------|-------|
| 1. Hal Galupi       | 1987-90             | 5,650 |
| 2. JODY DICKERSON   | <b>1991-PRESENT</b> | 5,426 |
| 3. Blair Hrovat     | 1981-84             | 5,103 |
| 4. Jude Basile      | 1973-75             | 3,382 |
| 5. Scott Dodds      | 1984-86             | 3,292 |
| 6. Jim Ross         | 1986-89             | 2,578 |
| 7. Rick Shover      | 1976-79             | 2,492 |
| 8. Mike Hill        | 1976-78             | 2,483 |
| 9. Joe Sanford      | 1970-71             | 1,224 |
| 10. Dan McHenry     | 1974-76             | 1,040 |
| 11. Scott McKissock | 1970-72             | 1,024 |
| 12. Mike Malone     | 1965                | 751   |
| 13. Bob Jacobs      | 1980-81             | 687   |
| 14. Sean Seibert    | 1989-92             | 656   |
| 15. Barry Masterson | 1968-70             | 634   |
|                     |                     |       |

## SINGLE SEASON PASSING YARDAGE

| Player             | Year | Yards |
|--------------------|------|-------|
| 1. Jody Dickerson  | 1993 | 2,209 |
| 2. Hal Galupi      | 1990 | 2,097 |
| 3. Hal Galupi      | 1989 | 1,911 |
| 4. Jim Ross        | 1987 | 1,903 |
| 5. Jody Dickerson  | 1992 | 1,855 |
| 6. Scott Dodds     | 1986 | 1,752 |
| 7. Blair Hrovat    | 1982 | 1,702 |
| 8. Blair Hrovat    | 1983 | 1,595 |
| 9. Blair Hrovat    | 1984 | 1,517 |
| 10. Hal Galupi     | 1988 | 1,473 |
| 11. Scott Dodds    | 1985 | 1,380 |
| 12. Jude Basile    | 1975 | 1,369 |
| 13. Jody Dickerson | 1991 | 1,362 |
| 14. Rick Shover    | 1979 | 1,184 |
| 15. Jude Basile    | 1974 | 1,175 |

## CAREER PASSING ATTEMPTS

| Player            | Years               | Attempts |
|-------------------|---------------------|----------|
| 1. Hal Galupi     | 1987-90             | 706      |
| 2. JODY DICKERSON | <b>1991-PRESENT</b> | 701      |
| 3. Blair Hrovat   | 1981-84             | 618      |
| 4. Scott Dodds    | 1984-86             | 482      |
| 5. Jude Basile    | 1973-75             | 462      |
| 6. Jim Ross       | 1986-89             | 384      |
| 7. Rick Shover    | 1976-79             | 363      |
| 8. Mike Hill      | 1976-78             | 349      |
| 9. Joe Sanford    | 1970-71             | 168      |
| 10. Dan McHenry   | 1974-761            | 156      |
| Scott McKissock   | 1970-72             | 156      |

## SINGLE SEASON PASSING ATTEMPTS

| Player             | Year | Attempts |
|--------------------|------|----------|
| 1. Jody Dickerson  | 1993 | 277      |
| 2. Jim Ross        | 1987 | 276      |
| 3. Hal Galupi      | 1990 | 253      |
| 4. Scott Dodds     | 1986 | 243      |
| 5. Jody Dickerson  | 1992 | 230      |
| 6. Hal Galupi      | 1989 | 224      |
| 7. Scott Dodds     | 1985 | 216      |
| 8. Hal Galupi      | 1988 | 210      |
| 9. Blair Hrovat    | 1984 | 199      |
| 10. Jody Dickerson | 1991 | 194      |
| Blair Hrovat       | 1982 | 194      |

## CAREER PASSING COMPLETIONS

| Player            | Years Co           | ompletions |
|-------------------|--------------------|------------|
| 1. Hal Galupi     | 1987-90            | 372        |
| 2. JODY DICKERSON | <b>1991-PRESEN</b> | T 362      |
| 3. Blair Hrovat   | 1981-84            | 309        |
| 4. Scott Dodds    | 1984-86            | 274        |
| 5. Jude Basile    | 1973-75            | 224        |
| 6. Jim Ross       | 1986-89            | 200        |
| 7. Rick Shover    | 1976-79            | 179        |
| 8. Mike Hill      | 1976-78            | 162        |
| 9. Dan McHenry    | 1974-76            | 78         |
| 10. Joe Sanford   | 1970-71            | 75         |

## SINGLE SEASON PASSING COMPLETIONS

| Player            | Year | <b>Completions</b> |
|-------------------|------|--------------------|
| 1. Scott Dodds    | 1986 | 153                |
| 2. Jim Ross       | 1987 | 147                |
| 3. Jody Dickerson | 1993 | 140                |
| 4. Hal Galupi     | 1990 | 130                |
| 5. Hal Galupi     | 1989 | 122                |
| 6. Jody Dickerson | 1992 | 119                |
| 7. Scott Dodds    | 1985 | 111                |
| 8. Hal Galupi     | 1988 | 110                |
| 9. Jody Dickerson | 1991 | 103                |
| 10. Blair Hrovat  | 1983 | 99                 |

## CAREER PASSING TOUCHDOWNS

| <u>Player</u>     | Years            | Touchdowns |
|-------------------|------------------|------------|
| 1. Hal Galupi     | 1987-90          | 50         |
| 2. Blair Hrovat   | 1981-84          | 49         |
| 3. JODY DICKERSON | <b>1991-PRES</b> | ENT 45     |
| 4. Scott Dodds    | 1984-86          | 27         |
| 5. Jude Basile    | 1973-75          | 21         |
| 6. Jim Ross       | 1986-89          | 17         |
| Mike Hill         | 1976-78          | 17         |
| 8. Rick Shover    | 1976-79          | 16         |
| 9. Joe Sanford    | 1970-71          | 15         |
| 10. Mike Malone   | 1965             | 8          |

## SINGLE SEASON PASSING TOUCHDOWNS

| Player            | Year | Touchdowns |
|-------------------|------|------------|
| 1. Jody Dickerson | 1993 | 25         |
| 2. Hal Galupi     | 1989 | 22         |
| 3. Blair Hrovat   | 1983 | 19         |
| 4. Hal Galupi     | 1990 | 17         |
| Scott Dodds       | 1986 | 17         |
| 6. Blair Hrovat   | 1984 | 14         |
| Blair Hrovat      | 1982 | 14         |
| 8. Jody Dickerson | 1992 | 12         |
| Jim Ross          | 1987 | 12         |
| 10. Hal Galupi    | 1988 | 10         |

## CAREER COMPLETION PERCENTAGE

| Player            | Years        | Comp. % |
|-------------------|--------------|---------|
| 1. Scott Dodds    | 1984-86      | 56.9    |
| 2. Hal Galupi     | 1987-90      | 52.7    |
| 3. Jim Ross       | 1986-89      | 52.1    |
| 4. JODY DICKERSON | 1991-PRESENT | Г 51.6  |
| 5. Blair Hrovat   | 1981-84      | 50.0    |
| Dan McHenry       | 1974-76      | 50.0    |
| 7. Rick Shover    | 1976-79      | 49.3    |
| 8. Bob Jacobs     | 1980-81      | 48.9    |
| 9. Jude Basile    | 1973-75      | 48.5    |
| 10. Mike Hill     | 1976-78      | 46.4    |

## SINGLE SEASON COMPLETION PERCENTAGE

| Player            | Year | Comp % |
|-------------------|------|--------|
| 1. Scott Dodds    | 1986 | 62.7   |
| 2. Blair Hrovat   | 1983 | 54.7   |
| 3. Hal Galupi     | 1989 | 54.4   |
| 4. Jim Ross       | 1987 | 53.3   |
| 5. Jody Dickerson | 1991 | 53.1   |
| 6. Hal Galupi     | 1988 | 52.3   |
| 7. Jody Dickerson | 1992 | 51.7   |
| 8. Rick Shover    | 1979 | 51.5   |
| 9. Hal Galupi     | 1990 | 51.4   |
| 10. Scott Dodds   | 1985 | 51.3   |

## CAREER YARDS PER COMPLETION

## **Minimum 100 Completions**

| Player            | Years       | Yds/Comp |
|-------------------|-------------|----------|
| 1. Blair Hrovat   | 1981-84     | 16.5     |
| 2. Mike Hill      | 1976-78     | 15.3     |
| 3. Hal Galupi     | 1987-90     | 15.1     |
| 4. JODY DICKERSON | 1991-PRESEN | Т 15.0   |
| Jude Basile       | 1973-75     | 15.0     |

## SINGLE SEASON YARDS PER COMPLETION

## **Minimum 50 Completions**

| Player            | Year | Yds/Comp |
|-------------------|------|----------|
| 1. Blair Hrovat   | 1982 | 18.5     |
| 2. Hal Galupi     | 1990 | 16.1     |
| Blair Hrovat      | 1983 | 16.1     |
| 4. Jody Dickerson | 1993 | 15.8     |
| 5. Hal Galupi     | 1989 | 15.7     |
| Jude Basile       | 1975 | 15.7     |
| 7. Jody Dickerson | 1992 | 15.6     |
| Blair Hrovat      | 1984 | 15.6     |
| 9. Jude Basile    | 1974 | 14.9     |
| 10. Jude Basile   | 1973 | 14.4     |

## CAREER INTERCEPTIONS THROWN

| Pla | ver                   | Years Interc        | eptions |
|-----|-----------------------|---------------------|---------|
| 1.  | Hal Galupi            | 1987-90             | 48      |
| 2.  | <b>JODY DICKERSON</b> | <b>1991-PRESENT</b> | 37      |
| 3.  | Blair Hrovat          | 1981-84             | 34      |
| 4.  | Jude Basile           | 1973-75             | 26      |
| 5.  | Rick Shover           | 1976-79             | 24      |
| 6.  | Mike Hill             | 1976-78             | 23      |
| 7.  | Jim Ross              | 1986-89             | 19      |
| 8.  | Scott Dodds           | 1984-86             | 18      |
| 9.  | Joe Sanford           | 1970-71             | 13      |
| 10. | Scott McKissock       | 1970-72             | 11      |
|     | Barry Masterson       | 1968-70             | 11      |
|     | Bob Jacobs            | 1980-81             | 11      |

## SINGLE SEASON INTERCEPTIONS THROWN

| Player            | Year | Interceptions |
|-------------------|------|---------------|
| 1. Hal Galupi     | 1990 | 20            |
| 2. Hal Galupi     | 1989 | 14            |
| 3. Jody Dickerson | 1993 | 13            |
| Jody Dickerson    | 1991 | 13            |
| Jim Ross          | 1987 | 13            |
| 6. Hal Galupi     | 1988 | 12            |
| Rick Shover       | 1978 | 12            |
| Mike Hill         | 1977 | 12            |
| 9. Jody Dickerson | 1992 | 11            |
| Scott Dodds       | 1985 | 11            |
| Blair Hrovat      | 1984 | 11            |
| Blair Hrovat      | 1982 | 11            |
| Jude Basile       | 1975 | 11            |

## **RECEIVING** CAREER RECEPTIONS

| Player                    | Years               | Catches |
|---------------------------|---------------------|---------|
| 1. Ernest Priester        | 1986-90             | 148     |
| 2. Howard Hackley         | 1973-76             | 135     |
| 3. Wrentie Martin         | 1989-92             | 131     |
| 4. Tim Beacham            | 1977-80             | 91      |
| 5. Elbert Cole            | 1986-89             | 89      |
| 6. John Toomer            | 1985-88             | 78      |
| Cleveland Pratt           | 1985-88             | 78      |
| 8. Eric Bosley            | 1981-84             | 61      |
| 9. Paul Stone             | 1989-92             | 59      |
| 10. Bob Jahn              | 1976-78             | 58      |
| 11. Jim Romaniszyn        | 1970-72             | 57      |
| 12. Floyd Faulkner        | 1984-87             | 55      |
| 13. Bob Klenk             | 1982-84             | 47      |
| <b>14. LATEEF WALTERS</b> | <b>1991-PRESENT</b> | 47      |
| Bob Suren                 | 1984-86             | 46      |
| Bob Suleli                | 1904-00             | 40      |

## SINGLE SEASON RECEPTIONS

| Player              | Year | Catches |
|---------------------|------|---------|
| 1. Wrentie Martin   | 1992 | 50      |
| 2. Ernest Priester  | 1989 | 49      |
| 3. Ernest Priester  | 1990 | 47      |
| Howard Hackley      | 1976 | 47      |
| 5. John Toomer      | 1988 | 43      |
| 6. Wrentie Martin   | 1991 | 39      |
| 7. Charles Pollick  | 1968 | 37      |
| 8. Marcus Griffin   | 1993 | 36      |
| Ernest Priester     | 1986 | 36      |
| Bob Jahn            | 1978 | 36      |
| 11. Dan Bissontz    | 1968 | 35      |
| 12. Howard Hackley  | 1975 | 31      |
| Howard Hackley      | 1975 | 31      |
| 14. Cleveland Pratt | 1988 | 30      |
| 15. Elbert Cole     | 1989 | 28      |
|                     |      |         |

-29-

## CAREER RECEPTION YARDAGE

| Player             | Years               | Yards |
|--------------------|---------------------|-------|
| 1. Ernest Priester | 1986-90             | 3,064 |
| 2. Howard Hackley  | 1973-76             | 2,467 |
| 3. Wrentie Martin  | 1989-92             | 1,871 |
| 4. Tim Beacham     | 1977-80             | 1,812 |
| 5. John Toomer     | 1985-88             | 1,204 |
| 6. Jim Romaniszyn  | 1970-72             | 1,083 |
| 7. Cleveland Pratt | 1985-88             | 1,064 |
| 8. LATEEF WALTERS  | <b>1991-PRESENT</b> | 994   |
| 9. Gary McKnight   | 1981-84             | 986   |
| 10. Elbert Cole    | 1986-89             | 918   |
| 11. Bob Jahn       | 1976-78             | 868   |
| 12. Eric Bosley    | 1981-84             | 808   |
| 13. Paul Stone     | 1989-92             | 787   |
| 14. Brian Heebsh   | 1990-92             | 732   |
| 15. Steve Larson   | 1973-76             | 708   |

## SINGLE SEASON RECEPTION YARDAGE

| Player              | Year | Yards |
|---------------------|------|-------|
| 1. Ernest Priester  | 1989 | 1,128 |
| 2. Ernest Priester  | 1990 | 1,102 |
| 3. Howard Hackley   | 1976 | 972   |
| 4. Wrentie Martin   | 1992 | 809   |
| 5. John Toomer      | 1988 | 745   |
| 6. Wrentie Martin   | 1991 | 607   |
| 7. Howard Hackley   | 1975 | 599   |
| 8. Tim Beacham      | 1979 | 590   |
| 9. Lateef Walters   | 1993 | 550   |
| 10. Tim Beacham     | 1980 | 547   |
| 11. Bob Jahn        | 1978 | 533   |
| 12. Marcus Griffin  | 1993 | 517   |
| 13. Tim Beacham     | 1978 | 508   |
| 14. Ernest Priester | 1986 | 500   |
| 15. Eric Bosley     | 1984 | 489   |

## CAREER RECEIVING TOUCHDOWNS

| Pla | ver             | Years To           | ouchdowns |
|-----|-----------------|--------------------|-----------|
| 1.  | Ernest Priester | 1986-90            | 35        |
| 2.  | Howard Hackley  | 1973-76            | 19        |
| 3.  | Tim Beacham     | 1977-80            | 14        |
| 4.  | Bob Suren       | 1984-86            | 13        |
| 5.  | Bob Jahn        | 1976-78            | 11        |
| 6.  | Eric Bosley     | 1981-84            | 10        |
|     | Gary McKnight   | 1981-84            | 10        |
|     | Jim Romaniszyn  | 1970-72            | 10        |
| 9.  | John Toomer     | 1985-88            | 9         |
| 10. | LATEEF WALTERS  | <b>1991-PRESEN</b> | T 8       |
|     | Wrentie Martin  | 1989-92            | 8         |
|     | Mike Romeo      | 1970-72            | 8         |

## SINGLE SEASON RECEIVING TOUCHDOWNS

| Plaver             | Year | Touchdowns |
|--------------------|------|------------|
| 1. Ernest Priester | 1989 | 16         |
| 2. Ernest Priester | 1990 | 15         |
| 3. Howard Hackley  | 1976 | 9          |
| 4. Bob Suren       | 1986 | 8          |
| 5. Marcus Griffin  | 1993 | 6          |
| Lateef Walters     | 1993 | 6          |
| John Toomer        | 1988 | 6          |
| Eric Bosley        | 1984 | 6          |
| Bob Jahn           | 1978 | 6          |
| Mike Romeo         | 1971 | 6          |
| Jim Romaniszyn     | 1970 | 6          |

## CAREER YARDS PER CATCH

## **Minimum 40 Receptions**

| Plaver             | Years   | Yds/Catch |
|--------------------|---------|-----------|
| 1. LATEEF WALTERS  |         | T 21.6    |
| 2. Ernest Priester | 1986-90 | 20.7      |
| 3. Tim Beacham     | 1977-80 | 19.9      |
| 4. Eric Bosley     | 1981-84 | 19.7      |
| 5. Jim Romaniszyn  | 1970-72 | 19.0      |
| 6. Howard Hackley  | 1973-76 | 18.3      |
| 7. Brian Heebsh    | 1990-92 | 16.6      |
| Ron Rankin         | 1981-83 | 16.6      |
| 9. John Toomer     | 1985-88 | 15.4      |
| 10. Bob Jahn       | 1976-78 | 15.0      |
|                    |         |           |

## SINGLE SEASON YARDS PER CATCH

## **Minimum 20 Receptions**

| Year | Yds/Catch  |
|------|--|
| 1978 | 24.2   |
| 1993 | 23.9   |
| 1990 | 23.4   |
| 1989 | 23.0   |
| 1984 | 21.3   |
| 1971 | 20.9   |
| 1976 | 20.7   |
| 1980 | 20.3   |
| 1991 | 19.3   |
| 1975 | 19.3   |
|      | 18.4   |
| 1979 | 17.4   |
|      | 1978<br>1993<br>1990<br>1989<br>1984<br>1971<br>1976<br>1980<br>1991<br>1975<br>1987 |

## KICKING

## CAREER KICK SCORING

| Player              | Years               | <b>Points</b> |
|---------------------|---------------------|---------------|
| 1. Jim Trueman      | 1983-86             | 246           |
| 2. Rich Ruszkiewicz | 1979-82             | 182           |
| 3. Darren Weber     | 1987-89             | 129           |
| 4. SCOTT RUPERT     | <b>1991-PRESENT</b> | 124           |
| 5. John Serrao      | 1976-78             | 99            |

## SINGLE SEASON KICK SCORING

| Player              | Year | <b>Points</b> |
|---------------------|------|---------------|
| 1. Jim Trueman      | 1984 | 75            |
| 2. Rich Ruszkiewicz | 1982 | 70            |
| 3. Jim Trueman      | 1983 | 69            |
| 4. Scott Rupert     | 1993 | 58            |
| 5. Jim Trueman      | 1986 | 53            |
| 6. Rich Ruszkiewicz | 1981 | 50            |
| 7. Jim Trueman      | 1985 | 49            |
| 8. John Serrao      | 1976 | 47            |
| 9. Darren Weber     | 1987 | 46            |
| 10. Darren Weber    | 1988 | 44            |

## CAREER FIELD GOALS

| Player              | Years 1     | Field Goals |
|---------------------|-------------|-------------|
| 1. Rich Ruszkiewicz | 1979-82     | 43          |
| 2. Jim Trueman      | 1983-86     | 36          |
| 3. John Serrao      | 1976-78     | 16          |
| 4. Darren Weber     | 1987-89     | 15          |
| 5. SCOTT RUPERT     | 1991-PRESEN | T 13        |

## CAREER FIELD GOAL ACCURACY

#### MINIMUM 20 ATTEMPTS

| Years    | Percentage                                       |
|----------|--|
| 1983-86  | 64.2 (36-56)                                     |
| 1976-78  | 64.0 (16-25)                                     |
| 1979-82  | 57.3 (43-75)                                     |
| 1991-PR. | 50.0 (13-26)                                     |
| 1987-89  | 48.4 (15-31)                                     |
|          | 1983-86<br>1976-78<br>1979-82<br><b>1991-PR.</b> |

## SINGLE SEASON FIELD GOALS

| Pla | ver              | Year | <b>Field Goals</b> |
|-----|------------------|------|--------------------|
| 1.  | Rich Ruszkiewicz | 1982 | 15                 |
| 2.  | Rich Ruszkiewicz | 1981 | 12                 |
| 3.  | Jim Trueman      | 1984 | 11 mil 11          |
|     | Rich Ruszkiewicz | 1980 | 11                 |
| 5.  | John Bauman      | 1990 | 10                 |
|     | Jim Trueman      | 1985 | 10                 |
|     | Jim Trueman      | 1983 | 10                 |
| 8.  | John Serrao      | 1978 | 8                  |
| 9.  | Darren Weber     | 1988 | 7                  |
|     | Darren Weber     | 1987 | 7                  |
| 10. | Frank Berzansky  | 1972 | 6                  |

## SINGLE SEASON FIELD GOAL ACCURACY

#### MINIMUM 10 ATTEMPTS

| Year | Percentage   |
|------|--|
| 1984 | 68.8 (11-16)   |
| 1985 | 66.7 (10-15)   |
| 1983 | 66.7 (10-15)   |
| 1990 | 62.5 (10-16)   |
| 1982 | 62.5 (15-24)   |
| 1980 | 57.9 (11-19)   |
| 1978 | 57.1 (8-14)  |
| 1981 | 54.5 (12-22)   |
| 1987 | 50.0 (7-14)  |
| 1986 | 50.0 (5-10)  |
| 1979 | 50.0 (5-10)  |
|      | 1984<br>1985<br>1983<br>1990<br>1982<br>1980<br>1978<br>1981<br>1987<br>1986 |

## CAREER EXTRA POINTS

| Player              | Years               | PAT's |
|---------------------|---------------------|-------|
| 1. Jim Trueman      | 1983-86             | 138   |
| 2. SCOTT RUPERT     | <b>1991-PRESENT</b> | 85    |
| 3. Darren Weber     | 1987-89             | 83    |
| 4. Tom Rockwell     | 1968-70             | 57    |
| 5. Rich Ruszkiewicz | 1979-82             | 53    |

## SINGLE SEASON EXTRA POINTS

| Player               | Year | PAT's |
|----------------------|------|-------|
| 1. Scott Rupert      | 1993 | 43    |
| 2. Jim Trueman       | 1984 | 42    |
| 3. Jim Trueman       | 1983 | 39    |
| 4. Jim Trueman       | 1986 | 38    |
| 5. Darren Weber      | 1989 | 36    |
| 6. Frank Berzansky   | 1971 | 31    |
| 7. John Serrao       | 1976 | 29    |
| 8. Tom Rockwell      | 1970 | 27    |
| 9. Larry Littler     | 1975 | 26    |
| 10. Rich Ruszkiewicz | 1982 | 25    |
|                      |      |       |

## CAREER EXTRA POINT ACCURACY

#### MINIMUM 50 ATTEMPTS

| ver           | Years  | Pe   | rcentage  |
|---------------|--|--|---|
| John Sarrao   | 1976-78  | 94.4   | (51-54)   |
| Jim Trueman   | 1983-86  | 93.2 (   | 138-148)  |
| SCOTT RUPERT  | 1991-PR.   | 86.7   | (85-98)   |
| Larry Littler | 1972-75  | 86.4   | (51-59)   |
| Tom Rockwell  | 1968-70  | 86.4   | (57-66)   |
| Darren Weber  | 1987-89  | 84.7   | (83-98)   |
|               | ver<br>John Sarrao<br>Jim Trueman<br>SCOTT RUPERT<br>Larry Littler<br>Tom Rockwell<br>Darren Weber | John Sarrao         1976-78           Jim Trueman         1983-86           SCOTT RUPERT         1991-PR.           Larry Littler         1972-75           Tom Rockwell         1968-70 | John Sarrao1976-7894.4Jim Trueman1983-8693.2 (SCOTT RUPERT1991-PR.86.7Larry Littler1972-7586.4Tom Rockwell1968-7086.4 |

## SINGLE SEASON EXTRA POINT ACCURACY

#### MINIMUM 15 ATTEMPTS

| Year | Percentage   |
|------|--|
| 1978 | 100.0 (17-17)  |
| 1984 | 97.7 (42-43)   |
| 1986 | 97.4 (38-39)   |
| 1976 | 96.7 (29-30)   |
| 1970 | 96.4 (27-28)   |
| 1987 | 96.0 (24-25)   |
| 1990 | 95.7 (22-23)   |
| 1993 | 95.6 (43-45)   |
| 1981 | 93.3 (14-15)   |
| 1983 | 90.7 (39-43)   |
|      | 1978<br>1984<br>1986<br>1976<br>1970<br>1987<br>1990<br>1993<br>1981 |

## DEFENSE CAREER TACKLES

| Player              | Years           | Tackles |
|---------------------|-----------------|---------|
| 1. Jim Krentz       | 1975-78         | 572     |
| 2. Jason Perkins    | 1990-93         | 480     |
| 3. Rich Iorfido     | 1970-72         | 432     |
| 4. Greg Sullivan    | 1974-77         | 429     |
| 5. Ron Gooden       | 1974-77         | 428     |
| 6. Al Donahue       | 1987-90         | 423     |
| 7. Bob Cicerchi     | 1978-81         | 398     |
| 8. Ron Link         | 1977-81         | 339     |
| 9. Bob King         | 1969-71         | 319     |
| 10. Gary Sisko      | 1969-71         | 317     |
| 11. Michael Willis  | 1985-88         | 289     |
| 12. Jeff Shaw       | 1973-76         | 280     |
| 13. Willie Chealey  | 1981-84         | 272     |
| 14. Marion Houston  | 1990-93         | 269     |
| 15. Bob Beauregard  | 1980-83         | 267     |
| 16. Willie Curry    | 1976-79         | 263     |
| 17. Ebby Hollins    | 1969-70         | 253     |
| 18. George Miller   | 1973-76         | 246     |
| 19. Wade Smith      | 1988-91         | 245     |
| 20. Anthony Ross    | 1989-92         | 241     |
| 21. Mike Barnes     | 1989-92         | 236     |
| 22. Michael Wayne   | 1988-89         | 234     |
| 23. John Williams   | 1987-89         | 226     |
| Tom Lang            | 1975-78         | 226     |
| 25. Bryan Smith     | 1975-78         | 213     |
| 26. Phil Giavasis   | 1980-83         | 212     |
| 27. MIKE EDWARDS    | 1990, 92, 93-PR | . 211   |
| 28. Georj Lewis     | 1989-92         | 209     |
| 29. Jim McClure     | 1973-74         | 208     |
| 30. Mike Wetherholt | 1985-87         | 207     |
| Bill Bender         | 1970-72         | 207     |

## SINGLE SEASON TACKLES

| Player              | Year | Tackles |
|---------------------|------|---------|
| 1. Jim Krentz       | 1978 | 200     |
| 2. Greg Sullivan    | 1977 | 182     |
| 3. Rich Iorfido     | 1972 | 171     |
| 4. Bob Cicerchi     | 1981 | 169     |
| 5. Ebby Hollins     | 1970 | 161     |
| 6. Jim Krentz       | 1977 | 156     |
| 7. Al Donahue       | 1987 | 150     |
| 8. Rich Iorfido     | 1970 | 141     |
| 9. Jason Perkins    | 1993 | 139     |
| Greg Sullivan       | 1975 | 139     |
| 11. Ron Gooden      | 1975 | 137     |
| 12. Jason Perkins   | 1991 | 135     |
| Michael Wayne       | 1989 | 135     |
| 14. Ron Gooden      | 1977 | 133     |
| 15. Mike Edwards    | 1993 | 127     |
| 16. Bob Cicerchi    | 1980 | 126     |
| 17. Mark Worley     | 1972 | 124     |
| 18. Jason Perkins   | 1992 | 123     |
| Bob King            | 1970 | 123     |
| 20. Willie Chealey  | 1983 | 122     |
| 21. Rich Iorfido    | 1971 | 120     |
| Gary Sisko          | 1971 | 120     |
| 23. Anthony Ross    | 1990 | 115     |
| 24. Jim Krentz      | 1976 | 113     |
| 25. Bob King        | 1971 | 112     |
| 26. Michael Willis  | 1988 | 111     |
| Ron Link            | 1981 | 111     |
| 28. Jeff Shaw       | 1976 | 109     |
| 29. Mike Wetherholt | 1987 | 108     |
| 30. Willie Curry    | 1979 | 107     |

## CAREER SACKS

#### 1976-PRESENT

| Player            | Years               | Sacks |
|-------------------|---------------------|-------|
| 1. Rick Jordan    | 1981-84             | 25.5  |
| 2. Ron Link       | 1977-81             | 24    |
| 3. Matt Miller    | 1988-90             | 19.5  |
| 4. Russell Cray   | 1990-93             | 19    |
| 5. John Messura   | 1988-91             | 17    |
| 6. Delvin Pickett | 1988-91             | 15    |
| 7. Anthony Ross   | 1989-92             | 14    |
| Matt Grebenc      | 1982-85             | 14    |
| 9. Bob Beauregard | 1980-83             | 13.5  |
| 10. PAT SCHUSTER  | <b>1992-PRESENT</b> | 12    |
| Sean Henderson    | 1983-85             | 12    |
| 12. Jeff Jacobs   | 1988-90             | 11.5  |
| John Brenneman    | 1982-85             | 11.5  |

## SINGLE SEASON SACKS

#### 1976-PRESENT

| Plaver          | Year | Sacks |
|-----------------|------|-------|
| 1. Ron Link     | 1981 | 15    |
| 2. Rick Jordan  | 1983 | 12    |
| 3. Pat Schuster | 1993 | 11    |
| 4. Anthony Ross | 1992 | 10    |
| Matt Miller     | 1990 | 10    |
| Rick Jordan     | 1982 | 10    |
| 7. Russell Cray | 1992 | 9     |
| John Messura    | 1990 | 9     |
| Ron Link        | 1980 | 9     |
| 10. Matt Miller | 1989 | 8.5   |
|                 |      |       |

## CAREER TACKLES FOR LOSS

#### **1984-PRESENT**

| Years   | TFL   |  |  |
|---------|---|--|--|
| 1990-93 | 49  |  |  |
| 1988-91 | 28  |  |  |
| 1990-93 | 23  |  |  |
| 1989-92 | 18  |  |  |
| 1988-91 | 18  |  |  |
| 1988-90 | 15  |  |  |
|         | 1990-93<br>1988-91<br>1990-93<br>1989-92<br>1988-91 |  |  |

## SINGLE SEASON TACKLES FOR LOSS

#### 1984-PRESENT Player Year TFL 1. Jason Perkins 1993 19 **Jason Perkins** 1992 19 3. Russell Cray 1992 14 John Messura 1991 14 5. Anthony Ross 1992 13 6. Matt Grebenc 1985 12 7. John Messura 1990 10 Matt Miller 1989 10

## CAREER INTERCEPTIONS

| Player           | Years Interce | ptions |
|------------------|---------------|--------|
| 1. STEVE RUSSELL | 1991-PRESENT  | 14     |
| 2. Ken Petardi   | 1977-79       | 13     |
| 3. Wade Smith    | 1988-91       | 12     |
| Dave Parker      | 1980-83       | 12     |
| Ron Miller       | 1977-80       | 12     |
| John Walker      | 1971-73       | 12     |
| 7. Ray Bracy     | 1982-85       | 11     |
| Jim Krentz       | 1975-78       | 11     |
| 9. Greg Rose     | 1981-83       | 10     |
| Dan Allie        | 1978-80       | 10     |
| George Miller    | 1973-76       | 10     |

## CAREER PASS DEFLECTIONS

1977-PRESENT

| Player           | Years   | Deflections |
|------------------|---------|-------------|
| 1. Mario Houston | 1990-93 | 53          |
| 2. Wade Smith    | 1988-91 | 46          |
| 3. Dave Parker   | 1980-83 | 26          |
| 4. Georj Lewis   | 1989-92 | 25          |
| 5. Mike Barnes   | 1989-92 | 24          |

## SINGLE SEASON PASS DEFLECTIONS

## SINGLE SEASON INTERCEPTIONS

| Player           | Year | Interceptions |
|------------------|------|---------------|
| 1. Dave Parker   | 1982 | 8             |
| 2. Steve Russell | 1993 | 7             |
| Martelle Betters | 1984 | 7             |
| 4. Jason Perkins | 1993 | 6             |
| Ray Bracy        | 1984 | 6             |
| Ken Petardi      | 1978 | 6             |
| Ron Miller       | 1980 | 6             |
| Dan Allie        | 1980 | 6             |
| John Walker      | 1973 | 6             |
| 10. Mike Barnes  | 1992 | 5             |
| Steve Russell    | 1992 | 5             |
| Mario Houston    | 1990 | 5             |
| Wade Smith       | 1988 | 5             |
| Mark Perkins     | 1985 | 5             |
| Greg Rose        | 1981 | 5             |
| Rich Iorfido     | 1972 | 5             |

#### 1977-PRESENT

| Player           | Year | Deflections |
|------------------|------|-------------|
| 1. Mario Houston | 1990 | 16          |
| 2. Mario Houston | 1993 | 15          |
| 3. Wade Smith    | 1990 | 13          |
| Wade Smith       | 1989 | 13          |
| Dave Parker      | 1983 | 13          |
| 6. Mario Houston | 1991 | 12          |
| Michael Willis   | 1988 | 12          |

## CAREER FUMBLE RECOVERIES

| Player        | Years   | <b>Recoveries</b> |
|---------------|---------|-------------------|
| 1. Wade Smith | 1988-91 | 8                 |
| Bob Cicerchi  | 1979-81 | 8                 |
| Greg Sullivan | 1974-77 | 8                 |
| Dave Seigh    | 1973-75 | 8                 |
| 5. Tom Lang   | 1975-78 | 7                 |

## SINGLE SEASON FUMBLE RECOVERIES

| Player           | Year | Recoveries |
|------------------|------|------------|
| 1. Bob Cicerchi  | 1980 | 5          |
| 2. Greg Sullivan | 1977 | 4          |
| Jeff Shaw        | 1976 | 4          |

| Year | Record      | Pct. | Year | Record | Pct. |
|------|-------------|------|------|--------|------|
| 1926 | 3-3         | .500 | 1960 | 3-4-1  | .438 |
| 1927 | 3-2         | .600 | 1961 | 4-3-1  | .563 |
| 1928 | 5-2         | .714 | 1962 | 3-5    | .375 |
| 1929 | 2-4         | .333 | 1963 | 2-6    | .250 |
| 1930 | 3-4         | .429 | 1964 | 2-5-1  | .313 |
| 1931 | 1-5         | .167 | 1965 | 6-2-1  | .722 |
| 1932 | 3-2         | .600 | 1966 | 1-6-1  | .188 |
| 1933 | 1-6         | .143 | 1967 | 2-7    | .222 |
| 1934 | 0-6         | .000 | 1968 | 2-7    | .222 |
| 1935 | 0-6         | .000 | 1969 | 4-4-1  | .500 |
| 1936 | 1-4         | .200 | 1970 | 9-1    | .900 |
| 1937 | 0-4-1       | .100 | 1971 | 9-1    | .900 |
| 1938 | 1-4         | .200 | 1972 | 3-5-1  | .389 |
| 1939 | 1-6         | .143 | 1973 | 4-4-1  | .500 |
| 1940 | 0-7         | .000 | 1974 | 5-2-2  | .667 |
| 1941 | 2-2-1       | .500 | 1975 | 8-3    | .727 |
| 1942 | 1-3         | .250 | 1976 | 6-4    | .600 |
| 1943 | no football |      | 1977 | 3-6-1  | .350 |
| 1944 | World       |      | 1978 | 3-6-1  | .350 |
| 1945 | War II      |      | 1979 | 4-6    | .400 |
| 1946 | 0-6         | .000 | 1980 | 6-2-1  | .722 |
| 1947 | 1-6         | .143 | 1981 | 4-6    | .400 |
| 1948 | 1-7         | .125 | 1982 | 9-2    | .819 |
| 1949 | 1-5-2       | .250 | 1983 | 8-2    | .800 |
| 1950 | 3-4         | .429 | 1984 | 8-2    | .800 |
| 1951 | 0-5-1       | .083 | 1985 | 5-4-1  | .550 |
| 1952 | 3-4         | .429 | 1986 | 7-3    | .700 |
| 1953 | 3-5-1       | .389 | 1987 | 3-8    | .273 |
| 1954 | 1-6         | .143 | 1988 | 5-4-1  | .550 |
| 1955 | 1-8         | .111 | 1989 | 8-3    | .727 |
| 1956 | 5-4         | .555 | 1990 | 9-3    | .750 |
| 1957 | 3-4         | .429 | 1991 | 7-4    | .636 |
|      |             |      |      |        |      |

.500

.438

4-4-1

3-4-1

1992

1993

YEAR-BY-YEAR RESULTS

1958

1959

234-277-24 .460

.773

.727

8-2-1

8-3

## 1994 FOOTBALL SCHEDULE

ŝ

0

0

¢

| 0             |                |      | 1 00 |
|---------------|----------------|------|------|
| Sept. 3       | Hillsdale      | Away | 1:00 |
| Sept. 10      | Mansfield      | Away | 1:00 |
| SEPT. 17      | ELIZABETH CITY | HOME | 1:00 |
| Sept. 24      | Open           |      |      |
| Oct. 1        | Lock Haven     | Away | 1:00 |
| <b>OCT. 8</b> | SHIPPENSBURG   | HOME | 2:00 |
| Oct. 15       | California     | Away | 1:00 |
| ОСТ. 22       | SLIPPERY ROCK  | HOME | 1:00 |
| Oct. 29       | Indiana        | Away | 1:30 |
| NOV.5         | AMERICAN INT.  | HOME | 1:00 |
| NOV. 12       | CLARION        | HOME | 1:00 |
|               |                |      |      |