
# EDINBORO UNIVERSITY 1989 FOOTBALL

## ATHLETIC DIRECTORY

| NAME                    | POSITION  | PHONE         |
|-------------------------|---|---------------|
| Baumgartner, Bruce      | Assistant Wrestling Coach                               | 732-2853      |
| Browning, Scott         | Assistant Football Coach                                | 732-2568/2749 |
| Conley, Glen            |   | 732-2584      |
| DeAnna, Mike            |   | 732-2853      |
| Eshelman, Carla         | Athletic Secretary                                      | 732-2776/2778 |
| Gierlak, Dan            | Assistant Football Coach/Softball Coach                 | 732-2568/2749 |
| Hollman, Tom            | Head Football Coach                                     | 732-2568/2749 |
| Jay, Todd               | Sports Information Director                             | 732-2811/2237 |
| Lipkovich, Dr. Kathleen | Associate Athletic Director                             | 732-2472      |
| McDonald, Jim           | Athletic Director                                       | 732-2776/2778 |
| Niswonger, Mark         | Assistant Football Coach                                | 732-2568/2749 |
| Radovich, John          | Head Baseball and<br>Assistant Women's Basketball Coach | 732-2876      |
| Roberts, George         | Director of Sports Medicine                             | 732-2473      |
| Smiley, Tim             | Assistant Men's Basketball Coach                        | 732-2248      |
| Stamm, Paul             | Head Swimming Coach*                                    | 732-2471      |
| Swank, Stan             |   | 732-2238      |
| Umbarger, Harold        | Assistant to the Athletic Director                      | 732-2472      |
| Walcavich, Greg         |   | 732-2248      |
|                         | Head Cross Country and Track Coach*                     |               |
| *Denotes Men's and Wome |   |               |





### MEMO TO THE MEDIA

Edinboro University's 1989 football guide has been designed to assist members of the media in the coverage of Fighting Scot football. Press releases, photographs and statistics will be made available for your use throughout the season. Pre-game football material (rosters, starters, statistics and records) will be available in the press box, and play-by-play, halftime and final statistics will be provided for each home game. If additional information is desired, please contact the Sports Information Office, Todd V. Jay, director, Edinboro University, Edinboro, Pa. 16444. Office phone (814) 732-2811, Press box phone (814) 732-2808.

#### FOLLOW THE FIGHTING SCOTS

Guide Editor: Todd V. Jay Staff Credit: Pat Donghia, Jim Ross Photo Credits: Bob Lowry, Rob Ruby and Bob Wheeler

FOLLOW FIGHTING SCOT FOOTBALL ON WFSE RADIO, 3000 WATTS 88.9 - THE RADIO VOICE OF EDINBORO UNIVERSI-TY.

Edinboro University is committed to affirmative action for all persons in its educational programs, activities and employment practices. Please direct equal opportunity inquiries to the Affirmative Action Officer, Edinboro University.

# EDINBORO UNIVERSITY


# of Pennsylvania

A Member of the State System of Higher Education

# 1989 FOOTBALL GUIDE

| FLIP TO IT FAST<br>MEET THE SCOTS<br>Athletic DirectoryInside Front |
|---|
| History2  |
| President Foster Diebold3   |
| Athletic Director Jim McDonald4                                     |
| Head Coach Tom Hollman5   |
| Assistant Coaches6-7  |
| Athletic Staff8-9   |
| A Look at the 1989 Season10-11                                      |
| Scouting the Scots11  |
| Team Roster12-13  |
| Player Profiles14-18  |
| THE CHALLENGERS 1989 Opponents                                      |
| THE PAST  |
| 1988 in Review  |
| 1988 Individual and Team Stats29-30                                 |
| Previous Games Against Foes31-32                                    |
| Records, Points and Percentages                                     |
| Checking the Records  |
| Scots Against Their Opponents                                       |
| All-Time Scores   |
| Coaches and Their Records40   |
| Pennsylvania Conference41   |
| PSAC Football Records42-43  |
| Media Outlets44   |
| State System of Higher<br>EducationInside Back                      |

# ATHLETIC DIRECTOR JIM McDONALD



Jim McDonald

Edinboro University's athletic program was placed under the talented and aggressive leadership of Jim McDonald in July of 1981. Increased emphasis on fund raising to provide a sound scholarship foundation has become his top priority while numerous changes and innovations have also keyed the Scots' athletic program under his direction.

Through his efforts more than \$3 million has been raised during the past seven years. The funds generated by the energetic athletic director's efforts will be used to assist Edinboro's men and women athletes who compete in the Scots fifteen intercollegiate sports.

In addition to maintaining Edinboro's respected winning tradition in intercollegiate athletics, the former health and physical education professor has vastly expanded the University's summer activities.

Fifty-two camps were sponsored by the Fighting Scots Booster Club this past summer on the University's campus. Sox Harrison Stadium is the site of the Cleveland Browns vs. the Buffalo Bills annual rookie scrimmage, which has been a yearly mid-summer highlight.

The personable athletic director also introduced Edinboro's Hall of Fame program which has evolved into an annual year-ending event to honor present and past athletes.

McDonald has been at Edinboro since 1962 and for 12 years served as the Fighting Scot basketball coach (1962-1975) and never experienced a losing season while his teams compiled an impressive 181 wins against only 89 losses. During that span, his cagers won four Western Division Pennsylvania Conference crowns, the PC state championship and two District 18 titles that netted trips to the NAIA National Tournament. His teams set 27 University records and made 19 post-season appearances while four of his players were named All-Americans.

Prior to accepting his position at Edinboro, McDonald served as assistant basketball coach in Erie, Pa. He is a 1956 graduate of Bridgeport High School in his home town of Bridgeport, West Virginia.


In 1960 he received a degree in chemistry and physical education from West Virginia Wesleyan College and he also holds a master's degree in health from the University of Buffalo.

As an undergraduate, he set nine school records at Wesleyan and was twice voted both AP and UPI basketball All-American. In 1960, he was the second leading scorer in the United States, averaging slightly over 33 points a game, and led his team to the national basketball tournament in Kansas City, Missouri. He was named to the NAIA's All-Tournament Team in 1959 and 1960.

In 1966, McDonald was selected Area Eight Coach of the Year by the eastern seaboard coaches and that same year was honored as one of the top ten finalists in the Coach of the Year national poll. McDonald's honors also include selection to the West Virginia All-Time College Basketball Team and membership in the West Virginia Sports Hall of Fame.

As a resident of Edinboro, McDonald has a record of extensive community involvement. He was Little League Baseball director for four years and also held a four-year post as a member of the General McLane School Board. He and his wife, Mary Lou, have three sons -Mark, Mike and Matthew.

# **HEAD COACH TOM HOLLMAN**



**Tom Hollman** 

In January 1988, Edinboro University hired Tom Hollman, Athens, Ohio, as its eleventh head football coach in the school's history. Hollman comes to Edinboro from Ohio University, where he was the defensive coordinator for the past three seasons.

"Last season was a very exciting one and we are simply looking to improve each year," Hollman stated after his initial term. Hollman led the Scots to a 5-4-1 mark, becoming only the second head coach in Edinboro football history to post a winning season his first year.

"As a staff and team we are looking forward to an excellent season. We finished just a half game out of the division crown last year so that should give us the extra incentive we need in 1989."

"As a coach, I have been fortunate to coach at many different levels, from high school to Division I. The Division II level here at Edinboro is very appealing to me in relation to my career goals. It is a great feeling to be a head coach at this level."

"I still feel one of the most important things about football on the Division II level is to make it fun for the players involved. My initial goal for this team when I got here was to make football an enjoyable environment for the team and coaching staff," Hollman added.

Hollman's educational background begins with a high school diploma from Memorial High School in St. Mary's, Ohio, followed by his undergraduate degree in education from Ohio Northern University in 1968. Three years later Hollman received his master of science degree in education from Xavier University in Cincinnati, Ohio.

While at Ohio Northern, Hollman was a three-year starter for the football team and a two-way performer as a defensive back and offensive end during his junior and senior years. He holds the school record with 13 career interceptions and earned All-American and All-District honors during the 1966 and 1967 seasons. Hollman also lettered in baseball for three years during his stay at Ohio Northern.

A chronological look at Hollman's coaching career begins in 1968 as an assistant coach at Sidney High School in Sidney, Ohio. From there, Hollman moved on to Greenville High School in Ohio where he became head coach from 1971-73. His Greenville squads posted an impressive 26-2-2 mark during his three-year stay.

Hollman then moved on to Fremont Ross High School as head coach for the 1974 and 1975 seasons, where his squad recorded 15 wins against three setbacks and two ties. Fremont was the Buckeye Conference champs in '74, unbeaten at 9-0-1.

In '76, Hollman moved on to the collegiate ranks where he was the defensive coordinator for his alma mater at Ohio Northern University.

The following year, Hollman accepted the head coach position at Wooster College (OH) and guided his squad to the best four-year record in the school's history (24-11-1).

In 1981, Hollman took an assistant coaching spot with Ball State University which he held through the '84 campaign. Then, beginning in 1985 Hollman held the defensive coordinator position at Ohio University.

"It has been a very comfortable transition for me," Hollman added. "I have found the community to be supportive and the administration is giving me every opportunity to be successful here at Edinboro," he concluded.

### ASSISTANT COACHES




Scott Browning Secondary

Moving to the defensive side of the ball, from the offensive backfield, Scott brings a wealth of coaching experience in his fourth year at the Boro.

Scott came to Edinboro from Ohio State University, where he coached receivers and runningbacks including Keith Byers. Prior to his start at OSU, Browning coached at Worthington and Dayton-Fairview High Schools in Ohio, from 1979-81. Then, as a graduate assistant, he coached the defensive secondary at New Mexico State in 1982.

In 1983, he mentored the receivers at Idaho State University which advanced to the Division I-AA playoffs.

Browning earned a master's degree in education administration from New Mexico State in 1983, and a BS in education from Ohio State in 1981. Earlier, before transferring to OSU, Scott attended Capital University where he played football for one season. Browning was a four-year letterman in four sports at Loudenville High School (OH) prior to his collegiate days. He is single and resides in Edinboro. The Scot secondary intercepted 22 passes last season under the direction of Browning.



Dan Gierlak enters his third season as a full-time coach with his responsibilities concerning the running backs. He is also the head women's softball coach for the Scots and led the squad to a 19-14 overall slate last year.

Gierlak came to the 'Boro from Thiel College (Pa.) where he coached the defensive secondary for the 1984 season. Dan, a starter and three-year letterwinner for the Plaid in the secondary, moved on to the semi-pro ranks with the Chicago Cowboys. During his short stint with the Cowboys, Gierlak's squad gained national championship honors in 1984 and runner up nationally in the 1985 season. Gierlak brings both playing and coaching experience to the staff, giving the Scot players an added plus on the offensive side of the ball.

Originally from Buffalo, New York, Dan graduated from Edinboro with a degree in secondary education. He is single and resides in Edinboro.



Mark Niswonger Defensive Coordinator/ Linebackers

Mark Niswonger, a veteran of the coaching ranks for 16 years, begins his second year with the Plaid as defensive coordinator and linebacker coach. Former understudy of head coach Tom Hollman at Findley College (OH), Mark brings extensive experience both on and off the field to the Scot coaching staff.

His coaching stint began back while attending Findley when he was the head scout for Arlington High School. The next two seasons, Niswonger was the defensive coordinator at West Carrollton High School (OH) where his squad posted an impressive 17-1-2 slate. During his stay there, he also helped coach the offensive line and aided in the scheme of the team's offensive structure. Following his first high school coaching days, he then returned to graduate school at Ball State University where he helped with the tight ends and offensive linemen.

From 1981-84, Niswonger was the head coach at Franklin City Schools and was named "coach of the year" in 1982 when his squad won its first league championship in 18 years. He then moved on to the collegiate ranks in 1984 at Manchester College as defensive coordinator and then back to his alma mater from 85-87 as their secondary coach.

Niswonger's education includes an undergraduate degree in physical education from Findley and a MA in physical education from Ball State. Mark is single and resides in Edinboro.

Gene Smith Defensive Line




Gene Smith will enter his second season directing the Scot defensive line. Along with Niswonger, he has helped turn the team's defensive fortunes around in a very short period of time.

Smith also has past association with Coach Hollman as he was a graduate assistant under Hollman at Ohio University. The following season with the Bobcats, Smith moved to the offensive side of the ball as tight end/tackle coach for OU. He also worked extensively with the weight training program as a strength coach.

As a player, he enjoyed an outstanding career at Heidelberg College. Starting every game for four years at defensive line, Smith captained Heidelberg his senior season. He obtained his B.S. degree in education during his undergraduate years and later completed his M.S. in athletic administration from Ohio University. Smith has also completed postgraduate hours as well.

Smith, originally from Monroeville, Ohio, is single and resides in Edinboro.



Edinboro University 1989 Coaching Staff: (L-R) Scott Browning, Mark Niswonger, Tom Hollman, Gene Smith and Dan Gierlak.

### ATHLETIC STAFF



Dr. Kathleen Lipkovich Associate Athletic Director

Dr. Kathleen Lipkovich was named Edinboro's first associate athletic director at the outset of the 1981 school year to help administer both the men's and women's athletic program.

Originally from Youngstown, Ohio, Dr. Lipkovich has had teaching and coaching experience at West Virginia University, Central Connecticut State College, and Trinity College. The Ohio native, who graduated from Chaney High School, began her teaching and coaching career in 1972 with the Howland School District in Howland, Ohio, and then held a similar position from 1972 through 1975 at McDonald High School in McDonald, Ohio.

The 1972 Youngstown State graduate received her M.S. degree in 1975 from West Virginia University and was awarded a doctorate from that same institution in 1977 after majoring in educational administration prior to her arrival at Edinboro.

Harold "Hal" Umbarger Assistant to the Athletic Director



Harold "Hal" Umbarger joined Edinboro University's athletic staff six years ago as assis-

tant to the athletic director. He brings a wealth of talent and experience to the administrative level of the athletic program and plays a vital role in overseeing the academic progress of student athletics as well as coordinating the ongoing functions of the athletic director's office and the summer programs which involve the department. The West Newton, Pa., native is a 1954 Slippery Rock University graduate and also owns a master's degree from Penn State. After a three-year stint with the U.S. Army Security Agency in Europe, he coached basketball and baseball at Moshannon Valley (Pa.) High School before accepting a guidance position in the West York Area School District in 1961. He became a member of Edinboro's admissions office a year later and in 1967 was named director of admissions.



Todd V. Jay Sports Information and Promotions Director

Todd Jay begins his fifth year in charge of Sports Information and Promotions for the Athletic Department. A graduate of Clarion University of Pennsylvania, Todd received a bachelor of science in education in 1982 and a master of science in communications in May of 1985. The New Castle native served as assistant to the sports information director at Clarion.

Since joining the staff in 1985, he has promoted Edinboro University's 15 intercollegiate sports, hosted a weekly cable television show and oversees the promotions of special sporting events held at the University. He was in charge of promoting the USA/USSR Olympic style wrestling match held in McComb in April 1989.

He also coordinates and is the master of ceremonies for the annual Hall of Fame cere-

monies held on campus each spring.

A three-year letterwinner in baseball at Clarion, Jay served as news-sports reporter for the New Castle News, while also serving as assistant basketball coach for Neshannock High School during his teaching stay in New Castle.

The voice of the Fighting Scots for home football games, Todd resides in Edinboro.

George Roberts Director of Sports Medicine



George M. Roberts of Titusville, Pa., is beginning his fifth year as director of sports medicine at Edinboro University.

A 1972 graduate of Titusville High


School, Roberts received a bachelor of science from Edinboro in 1976. He completed the NATA (National Athletic Trainers Association) curriculum at West Chester University and earned a master of education degree from Slippery Rock University in 1980.

In his most recent position, the newest addition to the Fighting Scot athletic staff was employed as athletic trainer at Hamot Medical Center in Erie, Pa. He served as student trainer during his college career and from 1976 to 1984, Roberts was a teacher, trainer, and assistant football coach at Titusville High School.

Since 1980, Roberts has spent much of his time as a trainer for the National Sports Festivals (III, IV, V and now VII), for the World University Games in Edmonton, Alberta, and for the United States Olympic Team during the 1984 Summer Olympics in Los Angeles.

Roberts is a member of the National Trainers Association, the Eastern Athletic Trainers Association and the Pennsylvania Athletic Trainers Society.

George and his wife, Penny, have a sevenyear-old daughter, Kristen and a newborn son, Brian.



Four-tier taping bench: training room facility in McComb Fieldhouse

### A LOOK AT THE 1989 SEASON

If the Edinboro University Fighting Scot football team can make the same strides in 1989 that they made last season, their goal of the Pennsylvania State Athletic Conference championship is very realistic.

The Scots came within a victory of a share of the Western Division crown a year ago, posting a 4-1-1 slate in the west for a third place showing. Edinboro finished one half game behind Shippensburg and Indiana.

Their overall mark of 5-4-1 in '88 was a major turnaround from their sub .500 season in 1987. First-year head coach Tom Hollman became just the second coach in Edinboro's football history to post a winning record in his initial season.

"Expectations, coaches all have high hopes at the beginning of the season. As a team, you have to set goals, realistic goals, and try to achieve them," Hollman stated. "We felt we had enough talent a year ago to contend and we made a run at it. But we did not win the championship, just came close. Hopefully the momentum and the hunger for the title will be back this fall."

"Sure, I was happy with the progress in my first season but we have to keep making positive strides.

Edinboro opens its season against a NCAA Division I-AA opponent and concludes with one as well.

On the 9th of September the Scots will once again travel to Lynchburg, Va., to battle Liberty University. The Flames are under the direction of former Cleveland Brown head coach Sam Rutigliano. The following week, the Scots open their home slate against New Haven.

On the 23rd the Indians of IUP will enter Sox Harrison Stadium for the PSAC West opener. It will mark the second consecutive year that the Scots will tangle with IUP in their divisional opener. The 30th of the month will have Edinboro playing its third straight game on home turf, entertaining the Bears of Kutztown on Homecoming.

On October 7th a trip to Clarion is on tap for the Scots followed by Lock Haven back home on the 14th.

The remaining four weeks of the regular season will be a rugged test for Hollman's clan,

as the Scots play three of four contests on the road. A trip across Pennsylvania to Shippensburg greets the Scots on the 21st, followed by senior day at Sox Harrison against California on the 28th. In week number nine the Scots conclude their Western Division slate on the 4th at Slippery Rock before closing out their season at Youngstown State on the 11th.

1989 will mark the first time that Edinboro has played two Division I-AA opponents in one season.

#### **OFFENSE: SKILL POSITIONS**

The offensive backfield returns All-American running back Elbert Cole, quarterbacks Hal Galupi and Jim Ross and fullbacks Matt Koehle and Steve Clare. Cole, a two-time All-PSAC West selection, led the Scots in rushing (909), TDs (10) and scoring (62 pts.) a year ago. He enters the year with 1,834 career yards on 404 carries.

Galupi secured the starting quarterback spot a year ago, and threw for 1,473 yards and ten touchdowns with a 53% completion percentage. Ross remains the school record holder for yards passing (1,903) and attempts (276) in one season, set in 1987.

Koehle and Clare return to solidify the fullback spot. Both freshmen a year ago, the twosome combined for 395 yards and three touchdowns on 96 carries.

Running back Chris Conway will also return to give support to Cole and the Scot offense.

The receiving corps could be the biggest question mark for the Scots this fall. Gone are All-Conference performers John Toomer and Cleveland Pratt. Between the two, they caught 73 passes for 1,225 and nine TDs last season. The Plaid will be without a proven deep threat to open camp and will be looking to a number of roster players to fill the void. Ernest Priester, one of the squad's top performers in 1986 and 87, is expected in camp this August after missing last season. He led the Scot receivers in receptions (35) in '86 and in touchdowns (4) in '87.

#### **OFFENSIVE LINE**

The strength of the Scot offense could be a veteran offensive front. All-Conference picks

Ron Hainsey (OT) and Joe Brooks (OG) return for their senior year, as does two-year starter Dean Gallagher. Guard Brad Powell and tackle Curtis Rose also return as does backup center Dave Pinkerton and tight end Randy McIlwain. The returning seven average 6-3, 245 pounds. A pair of freshmen, Jeff Zilko and Mike Kegarise gives the team depth here.

#### PLACEKICKING

The Scots return All-Conference placekicker Darren Weber. A second-team selection in '88, Weber has connected on 14-of-29 field goals and 47-of-52 extra points in his first two seasons with the Scots. His 52-yard field goal against IUP as a freshman in '87 remains the second longest in PSAC history. Weber has scored a two-year total of 89 points.

#### **DEFENSIVE LINE**

The Scots return nine starters on defense including all of the defensive front. All-Conference tackle Chip Conrad heads the returnees. He was credited with 43 tackles, including a team high five QB sacks. Jeff Jacobs, a second-team All-PSAC pick at end, also returns coming off a season where he registered 44 tackles.

DTs Matt Miller (50 stops, three fumble recoveries) and Mark Jozefov (32 tackles) also return up front. Sophomore John Messura will give the squad depth. Coach Gene Smith is also looking for help from freshman Troy Marin, 6-2, 275 lbs., from nearby Meadville High School.

#### LINEBACKERS

A plethora of great athletes makes the linebacking position very solid for the Scots.

Second-team All-Conference middle linebacker Michael Wayne (99 stops, three interceptions), '87 All-Conference pick Al Donahue (83 stops, three fumble recoveries) and three-year starter John Williams (198 career tackles) all return. Anthony Ross, a transfer from Central State, Ohio, should press the three for a starting spot.

#### SECONDARY

All-American Michael Willis returns at free safety for his senior season to anchor the defensive secondary. A two-time All-PSAC selection, he led the squad with 111 tackles a year ago. He also led with a dozen pass breakups and was second on the squad with four interceptions. Willis has been credited with 229 tackles in just 25 games during his career at Edinboro.

Sophomore Wade Smith will also return at one cornerback spot. He led the squad with five interceptions as a freshman and he only started eight games. Smith was also credited with 41 tackles and 11 pass break-ups.

At the other corner, the Plaid is looking to replace Claude Webb. Sophomore James Ferguson (6 tackles) has the inside track going into camp with plenty of quality recruits pushing him for the starting position. The Scots will also have to fill a void at the strong safety spot.

#### PUNTING

Sophomore Bill Burford returns as the team's punter. A local product from nearby Harborcreek, Burford showed some promise a year ago and averaged 33.4 yards per punt.

### Scouting the Scots

Name: Edinboro University of Pa. (1857) Location: Edinboro, Pa. 16444 President: Foster F. Diebold (Aug., 1979) Enrollment: 7,500 Colors: Red and White Conference: Pennsylvania State Athletic Affiliation: NCAA Division II Stadium: Sox Harrison (4,500) Athletic Director: James K. McDonald Athletic Dept. Phone: 814-732-2776/2778 Sports Information Director: Todd V. Jav Sports Info. Phone: 814-732-2811 (office) 814-734-4317 (home) Head Coach: Tom Hollman (Ohio Northern 1968) Seasons, Overall Record: 1, 5-4-1 Press Box Phone: 814-732-2808 Team Trainer: George Roberts 1988 Record: 5-4-1, conference 4-1-1 Assistant Coaches: Scott Browning, Dan Gierlak, Mark Niswonger, Gene Smith 1989 Team Captains: TBA Lettermen Returning/Lost: 35/12 **Starters Returning: 17** Team Strengths: Running Backs, Linebackers Team Question Marks: Wide Receiver, Secondary

# **1989 VETERAN ROSTER**

| NAME               | YR  | POS | HT   | WT  | HOMETOWN/HIGH SCHOOL                 |
|--------------------|-----|-----|------|-----|--------------------------------------|
| Allgood, James     | Jr. | DB  | 5-11 | 212 | Ashtabula, OH/Ashtabula              |
| Apple, Bruce       | So. | QB  | 6-0  | 180 | Medina, OH/Medina                    |
| Brooks, Joseph     | Sr. | ÕL  | 6-1  | 250 | Youngstown, OH/Austintown Fitch      |
| Burford, William   | So. | P   | 6-2  | 165 | Erie, PA/Harborcreek                 |
| Castellarin, Gregg | So. | DE  | 6-2  | 210 | University Heights, OH/Walsh Jesuit  |
| Churn, Michael     | Sr. | DB  | 5-8  | 160 | Cleveland, OH/Central Catholic       |
| Clare, Steve       | So. | FB  | 6-0  | 200 | Lockport, NY/Starpoint Central       |
| Cole, Elbert       | Sr. | RB  | 5-9  | 180 | Rochester, NY/Charlotte              |
| Conrad, Chip       | Sr. | DT  | 6-3  | 265 | Altoona, PA/Bishop Guilfoyle         |
| Conway, Chris      | Jr. | RB  | 5-9  | 185 | Oil City, PA/Oil City                |
| Dickman, John      | Jr. | OL  | 6-3  | 225 | Sandusky, OH/Sandusky                |
| Donahue, Al        | Jr. | LB  | 6-1  | 205 | Bellaire, OH/St. John Cent. Catholic |
| Donovan, Gerard    | So. | DB  | 6-0  | 170 | Trafford, PA/Penn Trafford           |
| Edwards, Michael   | So. | LB  | 6-1  | 205 | Caledonia, NY/Caledonia Mumford      |
| Ferguson, James    | So. | DB  | 6-0  | 175 | Barberton, OH/Barberton              |
| Gallagher, Dean    | Sr. | OL  | 6-3  | 245 | Kenmore, NY/Kenmore                  |
| Galupi, Hal        | Jr. | OB  | 6-1  | 185 | Ambridge, PA/Ambridge                |
| Glunt, Gary        | Sr. | DL  | 5-11 | 215 | Penn, PA/Penn Trafford               |
| Hall, Duane        | So. | WR  | 5-8  | 155 | Cheektowaga, NY/Maryvale             |
| Harmon, Jason      | So. | LB  | 6-3  | 205 | Gahanna, OH/Gahanna Lincoln          |
| Harnden, Doug      | Jr. | DB  | 6-1  | 180 | Somerset, PA/Somerset                |
| Hibbert, Andrew    | So. | LB  | 6-0  | 210 | Clewiston, FL/Clewiston              |
| Izydorczak, Tom    | Sr. | OL  | 6-2  | 245 | Blasdell, NY/Frontier                |
| Jacobs, Jeff       | Jr. | DL  | 6-3  | 245 | Connellsville, PA/Connellsville      |
| Jozefov, Mark      | Jr. | DL  | 6-1  | 245 | Lakewood, OH/Lakewood                |
| Koehle, Matt       | So. | FB  | 6-0  | 205 | Altoona, PA/Bishop Guilfoyle         |
| Marin, Troy        | Fr. | DL  | 6-2  | 275 | Meadville, PA/Meadville              |
| Marratta, Joel     | So. | LB  | 5-11 | 190 | Springfield, OH/Kenton Ridge         |
| McIlwain, Randy    | Sr. | TE  | 6-2  | 225 | Canton, OH/Canton Timken             |
| McNally, William   | Sr. | DB  | 5-10 | 190 | Pittsburgh, PA/Springdale            |
| Messura, John      | So. | DL  | 6-2  | 260 | Rochester, NY/Aquinas Institute      |
| Miller, Matt       | Sr. | DL  | 6-0  | 240 | Oil City, PA/Oil City                |
| Nickel, Scott      | So. | DT  | 6-5  | 240 | Conneaut, OH/Conneaut                |
| Pickett, Delvin    | So. | DL  | 6-2  | 210 | Akron, OH/Garfield                   |
| Pierce, Scott      | Sr. | DL  | 6-3  | 225 | Glenn Campbell, PA/Punxsutawney      |
| Pinkerton, Dave    | Sr. | OL  | 6-2  | 230 | Canton, OH/Perry                     |
| Powell, Brad       | Sr. | OL  | 6-2  | 265 | West Middlesex, PA/West Middlesex    |
| Rose, Curtis       | So. | OL  | 6-3  | 245 | Logan, OH/Logan                      |
| Ross, Anthony      | Jr. | LB  | 6-0  | 230 | Cleveland, OH/Shaw                   |
| Ross, James        | Sr. | QB  | 6-1  | 180 | Euclid, OH/Lake Catholic             |
| Rounds, Charles    | So. | TE  | 6-2  | 210 | Williamsville, NY/Williamsville Sth. |
| Schmidhamer, Kurt  | So. | DL  | 6-3  | 245 | Altoona, PA/Bishop Guilfoyle         |
| Sims, Chris        | Fr. | QB  | 5-11 | 180 | Bethel Park, PA/Bethel Park          |
| Smith, Wade        | So. | DB  | 5-9  | 180 | Lockport, NY/Lockport                |
| Spisak, Wally      | Jr. | OL  | 6-2  | 250 | Wickliffe, OH/Wickliffe              |

| Stone, Paul        | So. | RB | 6-1  | 205 | Norton, OH/Norton              |
|--------------------|-----|----|------|-----|--------------------------------|
| Thompson, Gerard   | Jr. | DB | 6-0  | 190 | Coraopolis, PA/Cornell         |
| Walker, John       | So. | LB | 5-8  | 170 | Ashtabula, OH/Harper           |
| Weber, Darren      | Jr. | PK | 5-10 | 170 | Erie, PA/McDowell              |
| Whitfield, Phillip | So. | DL | 6-0  | 210 | Detroit, MI/Detroit Chadsey    |
| Williams, James    | So. | LB | 6-2  | 225 | Rochester, PA/Rochester        |
| Williams, John     | Sr. | LB | 6-0  | 210 | Cleveland, OH/Shaw             |
| Willis, Michael    | Sr. | FS | 6-0  | 190 | Maitland, FL/Orlando Edgewater |
| Wimer, Dale        | So. | LB | 5-10 | 200 | Meadville, PA/Meadville        |
|                    |     |    |      |     |                                |

# **1989 FRESHMAN ROSTER**

| NAME                | POS   | НТ   | WT  | HOMETOWN/HIGH SCHOOL               |
|---------------------|-------|------|-----|------------------------------------|
| Barns, Mike         | FB/LB | 5-11 | 212 | Euclid, OH/Euclid                  |
| Bedotto, Brian      | TB/P  | 5-10 | 175 | Haledon, NJ/Manchester Regional    |
| Bennett, Mike       | QB    | 6-4  | 185 | Akron, OH/Manchester               |
| Bradley, Ryan       | OT/DT | 6-6  | 260 | Pompton Lakes, NJ/Pompton Lakes    |
| Bocharski, Nicholas | OG/T  | 6-4  | 225 | Machias, NY/Pioneer                |
| Carney, David       | DT    | 6-3  | 250 | Lorain, OH/Admiral King            |
| Childress, Paul     | G/T   | 6-0  | 210 | Tonawanda, NY/Tonawanda            |
| Chill, John         | T/G/E | 6-2  | 245 | New Castle, PA/Mohawk              |
| Dattalo, Frank      | TB/DB | 5-10 | 185 | Rochester, NY/Greece Arcadia       |
| Friburger, William  | OT/DT | 6-3  | 260 | Shirley, NY/William Floyd          |
| Heinauer, Craig     | T     | 6-3  | 250 | Pittsburgh, PA/North Hills         |
| Johnson, Mark       | TE/DE | 6-4  | 200 | Pittsburgh, PA/Westinghouse        |
| Kegarise, Mike      | OT    | 6-7  | 270 | Milan, OH/Edison                   |
| Koel, Treg          | QB    | 6-4  | 200 | Lockport, NY/Lockport              |
| Lang, Matt          | FB/LB | 6-1  | 205 | Cheektowaga, NY/Maryvale           |
| Lewis, Georj        | TB/LB | 5-10 | 165 | Connellsville, PA/Connellsville    |
| Luciano, Paul       | T/NG  | 6-2  | 240 | Rochester, NY/Irondequoit          |
| Mariani, Anthony    | LB    | 5-11 | 220 | Pittsburgh, PA/Central Catholic    |
| McCrary, Delmar     | TB/DB | 5-11 | 170 | Washington, OH/Washington C.H.     |
| McKinzie, Sheldon   | DB    | 5-11 | 160 | Lauderhill, FL/St. Thomas-Acquinas |
| Morrison, Joel      | T/E   | 6-2  | 220 | Sharon, PA/Sharon                  |
| Nagy, Steve         | LB    | 6-2  | 215 | Stow, OH/St. Vincent-St. Mary      |
| Perkins, Jason      | LB    | 6-0  | 213 | Geneva, OH/Geneva                  |
| Russell, Derrick    | TB/DB | 5-11 | 173 | Pittsburgh, PA/Perry T.A.          |
| Scott, Anthony      | WR/DB | 5-9  | 170 | Pittsburgh, PA/Perry T.A.          |
| Seibert, Sean       | QB/S  | 6-2  | 206 | Painesville, OH/Thomas W. Harvey   |
| Simmons, Ron        | DB    | 6-2  | 205 | Rochester, NY/East                 |
| Smith, John         | TB/LB | 6-1  | 192 | Erie, PA/Cathedral Prep            |
| Smith, Jim          | TB/LB | 6-1  | 190 | Monessen, PA/Monessen              |
| Smith, Scott        | TB/LB | 5-9  | 175 | Boonton, NJ/Parsippany             |
| Vollmer, Chris      | TE/DE | 6-5  | 210 | Westlake, OH/Westlake              |
| Walters, Lateef     | WR/DB | 5-10 | 162 | Pittsburgh, PA/Westinghouse        |
| Wagner, Anthony     | RB/DB | 5-10 | 170 | Parma, OH/Holy Name                |
| Webb, Jeremy        | TE/DE | 6-4  | 220 | Columbus, OH/Franklin Heights      |
| Whited, Jason       | WR/DB | 5-10 | 170 | Belle Vernon, PA/Belle Vernon Area |
| Williams, Emile     | RB/DB | 6-0  | 160 | Pittsburgh, PA/Westinghouse        |
| Zilko, Jeff         | OG/T  | 6-2  | 245 | Pittsburgh, PA/Woodland Hills      |

# PLAYER PROFILES

### JOE BROOKS Sr., OL, 6-1, 250 Youngstown, Ohio

- graduate of Austintown Fitch High School
- three-year starter for the Scots
- second-team All-PSAC in '88 at guard
- can play three positions across the offensive line
- helped the Scots average over 160 yards per game rushing in '88

### **ELBERT COLE**

Sr., RB, 5-9, 175 **Rochester, New York** 

- graduate of Charlotte High School
- Associated Press HM All-American last season
- first-team PSAC running back in 1987 and 1988
- led Scots in rushing (909), TDs (10) and scoring (62 pts.) in '88
- career rushing stats: 1,834 yards on 404 carries for a 4.5 YPC

### CHIP CONRAD

Sr., DT, 6-3, 250 Altoona, Pennsylvania

- graduate of Bishop Guilfoyle High School
- first-team All-PSAC defensive tackle last season
- second-team Pittsburgh Press All-District in '88
- has led the Scots in QB sacks the last two years
- 105 tackles, 13 for loss, in his last 21 games

# AL DONAHUE

Jr., LB, 6-1, 210 Bellaire, Ohio

- graduate of St. John Central High School
- credited with 223 total tackles in his first two seasons
- third on the squad last season with 83 stops and first (150) in '87
- two interceptions, eight breakups, two fumbles caused and four fumble recoveries over the last two seasons.



### DEAN GALLAGHER

Sr., OL, 6-3, 240 Kenmore, New York

- graduate of Kenmore West High School
- has started the past two seasons for the Scots at guard
- excellent trap blocker for the Plaid
- projected starter once again in '89
- great work ethic, one of the team's strongest players

### HAL GALUPI

Jr., OB, 6-1, 190 Ambridge, Pennsylvania

- graduate of Ambridge High School
- Scots' starter at quarterback last season as a sophomore
- in '87 completed 110-of-210 passes for 1,473 yards, 10 touchdowns and a dozen interceptions



### **RON HAINSEY**

Sr., OT, 6-5, 270 Pittsburgh, Pennsylvania

- graduate of Swissvale High School
- originally a walk-on for the Scots
- second-team All-PSAC and Pittsburgh Press All-District in '88
- won two team awards last year for his performance
- great pass blocker, will anchor the left tackle position

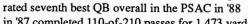



### JEFF JACOBS Jr., DL, 6-3, 240 Connellsville, Pennsylvania

- graduate of Connellsville High School
- second-team All-PSAC at defensive end last season
- converted offensive lineman in 1988
- recorded 44 tackles, including six for loss last season
- knocked down three passes at the line of scrimmage in '88









### MARK JOZEFOV Jr., DT, 6-1, 245 Lakewood, Ohio

- graduate of Lakewood High School
- □ credited with 32 tackles in five games last season
- recovering from knee injury, should be full strength in '89
- second-team All-PSAC defensive line as a freshman in '87
- has registered 101 tackles in his first two seasons

### MATT KOEHLE

#### So., FB, 6-0, 205 Altoona, Pennsylvania

- graduate of Bishop Guilfoyle High School
- □ as a freshman he was second on the squad in rushing yards with 298
- carried 76 times for a 3.9 yards per carry mark and scored three TDs last season
- excellent blocker, will see plenty of action in 1989

### **RANDY McILWAIN**

Sr., TE, 6-3, 240 Canton, Ohio

- graduate of Canton Timken High School
- will start at tight end this fall
- fourth on the squad in receptions last season with seven
- □ his 13.7 yards per catch average was second on the squad in '88
- great run blocker, anchors the offensive line at TE

### MATT MILLER

Sr., DT, 6-1, 240 Oil City, Pennsylvania

- Garaduate of Oil City High School
- □ started only five games and finished with 50 stops in '88
- □ solid force at defensive tackle and end
- three tackles for loss and three fumble recoveries last year
- recorded one QB sack and caused a fumble last season

### **BRAD POWELL** Sr., OL, 6-2, 265 West Middlesex, Pennsylvania

- graduate of West Middlesex High School
- a starter at guard last season he will likely start at tackle in '89
- helped lead the Scots to the fourth best offense in the entire PSAC last season
- **u** great strength, gives the Plaid plenty of muscle up front
- □ helped the team average over 160 yards on the ground last year

### JIM ROSS

Sr., QB, 6-1, 180 Euclid, Ohio


- graduate of Lake Catholic High School
- □ Scot starter as a sophomore in '87, backup a year ago
- holds school's single season record for attempts (276) and yards (1,903) passing, both set in '87
- will once again battle for the starting spot with Galupi



### KURT SCHMIDHAMER So., DE, 6-3, 235

Altoona, Pennsylvania

- Garaduate of Bishop Guilfoyle High School
- □ sat out the entire '88 season with a shoulder injury
- will likely contribute heavily this season
- □ credited with 33 tackles in '87 as a freshman
- caused one fumble and two tackles for loss in just seven games




### WADE SMITH

So., DB, 5-9, 180 Lockport, New York

- graduate of Lockport High School
- started eight games for the Plaid at DB as a frosh in '88
- led the team with five interceptions last season
- second on the squad with eleven pass break-ups last year
- □ credited with 41 tackles, including 30 solo stops









### *MICHAEL WAYNE* Sr., LB, 6-0, 210

- Erie, Pennsylvania
- Garaduate of Tech Memorial High School
- □ second-team All-PSAC last year at linebacker
- second on the squad in '88 with 99 total tackles
- credited with three intercepts and five tackles for loss
- led the squad with four caused fumbles

### *DARREN WEBER* Jr., PK, 5-10, 170

Erie, Pennsylvania

- graduate of McDowell High School
- second-team All-PSAC as a sophomore last season
- □ his 52-yard FG as a frosh is second longest in PSAC history
- □ has connected on 14-of-29 field goals and 47-of-52 extra points for 89 points in his first two seasons

### JOHN WILLIAMS

Sr., LB, 6-0, 200 Cleveland, Ohio

- graduate of Shaw High School
- has been a starter for the Scots since his freshman year
- credited with 81 tackles a year ago, fourth best on the squad
- over his first three seasons with the Scots, he has registered 198 total tackles

### MICHAEL WILLIS

Sr., FS, 6-0, 190 Maitland, Florida


- graduate of Orlando Edgewater High School
- Associated Press HM All-American last season
- two-time All-PSAC pick at free safety
- team high 111 tackles last season
- □ credited with 229 tackles in just 25 games for the Scots during his outstanding career











# THE CHALLENGERS ....

### LIBERTY UNIVERSITY

September 9, 1989

**City Stadium** 

1:40 p.m. Kickoff

Location: Lynchburg, VA Enrollment: 10,000 Nickname: Flames Head Coach: Sam Rutigliano 1988 Overall Record: First year 1988 Conference Place/Record: None Athletic Director: Al Worthington Sports Information Director: Mitch Goodman SID Phone: 804-846-2292 Press Box Phone: 804-846-1647 or 847-6167 Leatermen Lost/Returning: 12/34



Head Coach Sam Rutigliano

Flames Outlook: Liberty enters its second season at the Division I-AA level, finishing with an 8-3 record last year. First-year head coach Sam Rutigliano will bring a wealth of coaching experience to the Flames this year. QB Paul Johnson (133 of 228 for 1578 yards and 18 TDs) will lead Liberty's offense this year. His main targets will be Pat Nelson (28 receptions), L. G. Parrish (14), and Eric Green (13). RB Leroy Kinard (13 receptions, 721 rushing yards) also returns. CB Eric Carroll (107 tackles, two interceptions) leads the Flame defense.

### UNIVERSITY OF NEW HAVEN

September 16, 1989

Sox Harrison Stadium

1:00 p.m. Kickoff

Location: West Haven, CT Enrollment: 2,500 Nickname: Chargers Head Coach: Mark Whipple 1988 Overall Record: 7-3 1988 Conference Place/Record: None Athletic Director: Bill Leete Sports Information Director: Jack Jones SID Phone: 203-932-7025 Press Box Phone: 203-932-7016 Lettermen Lost/Returning: 11/35



Head Coach Mark Whipple

Chargers Outlook: The main task of head coach Mark Whipple will be replacing outstanding OB Mike Horton and his main target Bob Wietecha. The offensive line will also need to be revamped with the loss of three starters, including All-American tackle Rob Thompson. The Charger offense will be spearheaded by workhorse fullback Keith McCoy, who has rushed for 818 yards over the past two seasons. McCoy is also a top receiver in a corp that boasts returners Dan Schwab and Pierre Fils. The Charger defense will be anchored by an impressive defensive line, led by Keith Dudzinski, who was a LB last year.

### IUP

September 23, 1989

Sox Harrison Stadium

Location: Indiana, PA Enrollment: 13,600 Nickname: Indians Head Coach: Frank Cignetti 1988 Overall Record: 8-3-0 1988 Conference Place/Record: Second, 5-1-0 Athletic Director: Frank Cignetti Sports Information Director: Larry Judge SID Phone: 412-357-2747 Press Box Phone: 412-357-2762 Lettermen Lost/Returning: 17/30



Head Coach Frank Cignetti

Indians Outlook: Head coach Frank Cignetti will be helped by one of the strongest returning line crews in the PSAC. Offensively, tackles Jim Uncapher and Mike Muscella, guard Mike Egan, and center Shawn Kunes all return. Defensive starters returning include nose guard Joe Donati, tackle Jeff Johnson, end Stan Celich (who led IUP with 13 tackles for losses), and LB Bryon Whipkey (10 sacks). The skill positions on offense will be led by wide receivers Andrew Hill (43 receptions for 672 vds, and 5 TDs), Rex Pynos (27 rec, for 320 vds.) and tight end Paul Kovell (30 rec, for 367 yds.).

### **KUTZTOWN UNIVERSITY**

September 30, 1989 HOMECOMING Sox Harrison Stadium 2:00 p.m. Kickoff

Location: Kutztown, PA Enrollment: 6,800 Nickname: Golden Bears Head Coach: Barry Fetterman 1988 Overall Record: 2-8-0 1988 Conference Place/Record: Seventh, 0-6-0 Athletic Director: Irv Hess Sports Information Director: Pete Katsafanas SID Phone: 215-683-4182 or 4114 Press Box Phone: 215-683-4000, ext. 5122 Lettermen Lost/Returning: 20/14



**Head Coach Barry Fetterman** 

Golden Bears Outlook: Head coach Barry Fetterman will be relying on his running game with versatile backs Mark Steinmeyer and Joe Svede leading the way. Steinmeyer accounted for over 1,300 all-purpose yards while Svede led the team in receiving. The offensive line will be anchored by tackle John Eagles. The defense will be led by linebacker Erv Kelly. This will be only the second meeting ever between Edinboro and Kutztown, the Golden Bears coming away with a 34-22 win over Edinboro last year.

1:00 p.m. Kickoff

## **CLARION UNIVERSITY**

#### October 7, 1989

**Memorial Stadium** 

2:00 p.m. Kickoff

Location: Clarion, PA Enrollment: 6,600 Nickname: Golden Eagles Head Coach: Gene Sobolewski 1988 Overall Record: 3-7-0 1988 Conference Place/Record: Fifth, 2-4-0 Athletic Director: Frank Lignelli Sports Information Director: Richard Herman SID Phone: 814-226-2334 Press Box Phone: 814-226-2334 Lettermen Lost/Returning: 8/32



Head Coach Gene Sobolewski

Golden Eagles Outlook: Clarion mentor Gene Sobolewski has a wealth of talent returning on offense this year, especially at QB where there are six strong candidates for the position. Mike Carter (753 yds. passing in five games) and Tim Myers are the top candidates. RB Ken Dworek (4.3 YPC) and WR Ron Urbansky (35 rec. for 491 yds.) also return on offense. FS Jacque DeMatteo (second on team with 113 tackles) will lead an Eagle defense that has seven starters returning. DT Mark Williams (86 tackles) and LB Doug Caruso (82 tackles) are also returning.

## LOCK HAVEN UNIVERSITY

#### October 14, 1989

Sox Harrison Stadium

1:00 p.m. Kickoff

Location: Lock Haven, PA Enrollment: 3,000 Nickname: Bald Eagles Head Coach: Tom Jones 1988 Overall Record: 2-7-2 1988 Conference Place/Record: Seventh, 0-5-1 Athletic Director: Sharon Taylor Sports Information Director: Buck O'Reilly SID Phone: 717-893-2350 Press Box Phone: 717-893-2390 Lettermen Lost/Returning: 8/39



Head Coach Tom Jones

**Bald Eagles Outlook:** Head coach Tom Jones, entering his third year at the helm of the Bald Eagles, is beginning to see progress. After two seasons, LHU now has the experience necessary to contend in the PC-West. The offensive line boasts a depth of experience with Randy Freed, Jim Saylor, Fritz Sevrain (second-team All-Conference last year), and John King all returning. LHU's wide receiver corp will be strong with the return of All-Conference player Richard Nurse. All-Conference defensive tackle Scott Govern will anchor a solid returning defensive unit along with All-Conference safety DeWayne Tooles.

# SHIPPENSBURG UNIVERSITY

### October 21, 1989

Seth Grove Stadium

Location: Shippensburg, PA Enrollment: 5,300 Nickname: Red Raiders Head Coach: Joe Bottiglieri 1988 Overall Record: 6-4-0 1988 Conference Place/Record: First, 5-1-0 Athletic Director: Dr. James Pribula Sports Information Director: John Alosi SID Phone: 717-532-1201 Press Box Phone: 717-532-1391 Lettermen Lost/Returning: 15/32



Head Coach Joe Bottiglieri

**Red Raiders Outlook:** Defending PSAC-West champion Shippensburg will be counting on defense this year, the same type of defense that earned them the title last year. Tackle Robert Davis (88 tackles) and end Mike Swope will spearhead the defensive line. David Russell (86 tackles) and Steve Gironda will lead the linebacking corp. Darien Smith and Jeff Fickes will both be back in the secondary. Fullback Bob Plummer (602 yards rushing) will lead the offense while tackle Clyde Tinner will anchor the line.

## **CALIFORNIA UNIVERSITY**

October 28, 1989

Sox Harrison Stadium

1:00 p.m. Kickoff

Location: California, PA Enrollment: 6,500 Nickname: Vulcans Head Coach: Jeff Petrucci 1988 Overall Record: 2-8-0 1988 Conference Place/Record: Sixth, 1-5-0 Athletic Director: Jan McConnell Sports Information Director: Bruce Wald SID Phone: 412-938-4552 Press Box Phone: 412-938-4234 Lettermen Lost/Returning: 13/37



Head Coach Jeff Petrucci

Vulcans Outlook: Boasting one of the Conference's most prolific offenses last year, head coach Jeff Petrucci will again have the services of All-Conference QB Sam Mannery, who passed for 1,910 yards and 21 TDs last year. Tailback Steve Brown will also be back to handle running chores out of the backfield as well as doubling time as a kick returner. The defense will be led by returning linebacker Tom Cawoski (123 tackles), end Odell Jones and safety Joe Waskiewicz (seven interceptions).

1:00 p.m. Kickoff

### SLIPPERY ROCK UNIVERSITY

November 4, 1989

N. Kerr Thompson Stadium

Location: Slippery Rock, PA Enrollment: 7,500 Nickname: The Rock Head Coach: George Mihalik 1988 Overall Record: 5-3-2 1988 Conference Place/Record: Fourth, 2-2-2 Athletic Director: Bill Lennox Sports Information Director: John Carpenter SID Phone: 412-794-7216 Press Box Phone: 412-794-7216 Lettermen Lost/Returning: 13/28



Head Coach George Mihalik

**Rocks Outlook:** Revenge will be on the mind of the Scots as they travel to Slippery Rock to face the team that ended Edinboro's dream of the PC-West title last year. Coming off their first winning season in four years, Slippery Rock is faced with the chore of replacing All-American tailback Greg Paterra. Head coach George Mihalik will have to rely more on returning QB Pat Strine. The offensive line will be solid with the return of four starters including All-Conference player Matt Humphreys. The defense will be lead by end Tim Kelly while the Rock boasts the West's best punter in All-Conference choice Nick Valentino

### YOUNGSTOWN STATE UNIVERSITY

November 11, 1989

Stambaugh Stadium

1:00 p.m. Kickoff


1:30 p.m. Kickoff

Location: Youngstown, OH Enrollment: 15,272 Nickname: Penguins Head Coach: Jim Tressel 1988 Overall Record: 4-7-0 1988 Conference Place/Record: None Athletic Director: Joseph F. Malmisur Sports Information Director: Greg Gulas SID Phone: 216-742-3192 Press Box Phone: 216-742-3192 Lettermen Lost/Returning: 10/38



Head Coach Jim Tressel

**Penguins Outlook:** YSU head coach Jim Tressel has 38 lettermen returning, led by senior running back Lorenzo Davis (591 yds. rushing and 247 yds. receiving last year). Steve Jones, a three-year starter, also returns. Defensive tackle Andre Peterson and defensive back John Matakovich will spearhead the "D" while returners Derek Pixley and Pete Rekstis will anchor the secondary. Coming off a 4-7 season, the Division I-AA Penguins will use their abundance of depth as their main advantage over their opponents.



# THE PAST ...

### **1988 SEASON IN REVIEW**

#### Liberty 17 - Edinboro 7

Edinboro University took the field for the 1988 opener against Division I-AA Liberty University and proceeded to give the Flames all that they could handle.

Liberty led throughout the first half on a Joe Pouncey field goal, but with 0:44 left in the half, Scot WR John Toomer caught a 13-yard TD pass from QB Hal Galupi and the Scots appeared ready to take a 7-3 lead into the half. Disaster struck Edinboro just forty seconds later when Flame QB Paul Johnson connected on a 45-yard TD strike to Pat Nelson. Liberty took a 10-7 lead into the half and went on to defeat Edinboro 17-7 in front of over 5,000 fans.

Edinboro's Elbert Cole was the offensive star of the day, gaining 94 yards rushing on the rain soaked Sox Harrison Stadium field. But the difference in the game was Liberty QB Johnson, who fought off the weather and completed 15 of 20 passes for 164 yards and two touchdowns.

Another bright spot for Edinboro was the play of free safety Mike Willis, who had what would be a season high 20 tackles. Edinboro was only outgained by 50 yards in the game, but the play of Johnson kept the Flames out of reach.

#### Edinboro 37 - Saginaw Valley 28

5,000 Fighting Scot fans packed Sox Harrison Stadium the following week and were treated to an offensive showcase put on by both Edinboro and Saginaw Valley.

Edinboro totaled 345 yards on offense, most of it via the legs of running back Elbert Cole. Cole rushed for 100 yards on 27 carries with one touchdown.

Edinboro found the board first as the Scots scored on their first drive of the game. QB Hal Galupi hit John Toomer for a 39-yard TD strike and the Scots were up 7-0. Saginaw, not to be outdone, proceeded to knot the score at 7-7 on their first drive.

Two Darren Weber field goals and a 29yard interception return for a TD by Brian Keaton finished off the Scot scoring in the half while SV's Rob Cook ran back the last kickoff of the half 92 yards to make the score 20-14 Edinboro at the half. The Scots scored two unanswered touchdowns, one in the third period and one at the beginning of the fourth, to take a commanding lead. The Scots never relinquished that lead and went on to post the 37-28 victory, evening their record at 1-1.

#### New Haven 30 - Edinboro 14

Edinboro hit the road for the first time and ran into a buzz saw in New Haven, Connecticut. The Fighting Scots could do nothing as New Haven piled up 418 total yards enroute to a 30-14 victory over the Scots.

Edinboro's sound running game was firmly shut down, gaining only 84 yards on 45 carries. The bright spot offensively for Edinboro was the play of both Jim Ross and Hal Galupi at quarterback. Ross connected on 8 of 11 passes for 136 yards, the long pass being a 56-yard strike to John Toomer. Galupi passed for 143 yards, completing 15 of 24. The only Boro scores came on two short TD runs, one by Cole and one by Chris Conway.

Edinboro went into halftime tied at 7-7, and were tied at 14-14 with 3:00 left in the third quarter. But New Haven scored three unanswered touchdowns on their way to a 30-14 victory.

#### IUP 27 - Edinboro 7

Edinboro traveled south to the campus of Indiana University the next week for their conference opener, prepared to do battle with the highly touted Indians.

IUP got on top of the Scots early by posting a 14-0 lead after the first quarter. For the next three periods, Edinboro played Indiana even.

With the score still 14-0, Edinboro got within a touchdown on a 1-yard TD run by Matt Koehle. But that was as close as the Boro would get as IUP went on to score two late game touchdowns and post the final 27-7 score.

Edinboro fell to 1-3 and were 0-1 in the PSAC West.

#### Kutztown 34 - Edinboro 22

Edinboro hit the road for the third straight game and left Kutztown with their third straight loss. Following the 34-22 loss at the hands of the Golden Bears, Edinboro saw its overall record dip to 1-4. Kutztown got off to a fast start, climbing out to a quick 13-0 lead. Their first score came off an Edinboro miscue as Todd Hopwood recovered a Scot fumble in the end zone. Kutztown followed that up with a short TD run with just 1:09 left in the first period. But Edinboro's Cleveland Pratt pulled the Scots right back in the game by returning the ensuing kickoff 87 yards to get Edinboro within a touchdown, trailing only 13-7 at the end of one quarter.

Edinboro took their only lead of the game with 5:25 left in the half when Pratt caught a 15-yard TD pass from Hal Galupi. That strike gave the Boro a 14-13 lead, but it was short lived. With 2:45 left in the half, Kutztown took the lead for good when Eric Werley scored his second TD of the game on a 5-yard run. The Golden Bears were successful on the two-point conversion and took a 21-13 lead into the locker room.

Edinboro stayed close, but Kutztown maintained the momentum and got the victory. The Scot offense was held to just 190 total yards, 138 of that coming from the arm of QB Galupi. The Scot defense gave up over 400 yards and Edinboro was in dire need of a morale boost.

#### Edinboro 35 - Clarion 0

Homecoming turned out to be just what was needed to stop the downward spiral that the Scots found themselves in. Following the previous weeks dismal offensive performance, the Scot offense exploded for almost 500 yards, while the defense pitched their first shutout of the season. Edinboro crushed arch-rival Clarion 35-0.

Elbert Cole was the star of the day as the All-American RB ran for 178 yards on just 16 carries, while scoring three of Edinboro's five TDs. Scot QB Hal Galupi also had a fine day completing nine of 17 passes for 212 yards with one touchdown (that being a 69-yard bomb to WR Cleveland Pratt).

Edinboro did most of the damage in the second period. Taking a 7-0 lead into quarter number two via a 30 yard Cole TD run Edinboro proceeded to score 28 points in the stanza to post what would be the final score of the game. Chris Conway got things started on a 3-yard plunge. Elbert Cole then scored two straight touchdowns, one a 6 yarder and the other a 55-yard dash. The final score was Galupi's bomb to Pratt with 2:45 left in the half.

The victory broke a three game losing streak and raised the Scot's record to 2-4 overall and 1-1 in the Conference.

#### Edinboro 45 - Lock Haven 7

After last week's win over Clarion, many Scot faithful expected a letdown as Edinboro traveled to Lock Haven to play the Bald Eagle club that had posted a 1-4-1 record previous to the game. The Boro defense had other things in mind as they led the Scots to a sound 45-7 drubbing of LHU.

Coming off their first shutout, Edinboro's defense shut out the opposition for the second straight game. The lone Bald Eagle score came via a kickoff return, as the Edinboro defense had gone eight straight quarters without being scored on. The stingy Edinboro defense, led by Mike Willis and Chip Conrad, limited Lock Haven to only 4 total yards in the first half and only 62 for the entire game. The Edinboro secondary backed up the play of the line by picking off four Eagle passes.

Edinboro's offense, given plenty of breathing room, proceeded to rack up a season high 45 points. Elbert Cole again led the way, gaining 96 tough yards on the ground while QB Hal Galupi passed for 158 yards. Scot WR John Toomer was Galupi's main target, hauling in three passes for 79 yards and two touchdowns. Galupi also threw a TD pass to Cleveland Pratt.

The win boosted Edinboro's record to 3-4 overall and placed them in the thick of the PSAC West race with a 2-1 record.

#### Edinboro 19 - Shippensburg 10

Edinboro 2-1, Shippensburg 3-0. Those two records said everything about the importance of this game to the Fighting Scots. After two straight victories, Edinboro found themselves at home with a chance to claim a share of the PSAC lead and to even their overall record at 4-4. Although the Scots won by what appears to be a close 19-10 margin, the game was never in doubt.

Edinboro's defense again led the way, holding the high flying Raiders to under 200 yards of total offense. In the meantime, the EUP offense went on another tear, piling up 462 total yards.

Edinboro jumped out to a quick 16-0 lead. Elbert Cole started it off with a 15-yard TD run with only three minutes gone in the game. Scot

| DEFE               | NSIVE | STATISTI     | CS             | Cole, Elbert              | 1           | 0            | 0            |
|--------------------|-------|--------------|----------------|---------------------------|-------------|--------------|--------------|
|                    | SOLO  | ASST         | SACKS          | Gallagher, Dean           | i           | Ő            | Ö            |
| Willis, Michael    | 54    | 57           | 0              | Hamdon, Doug              | 1           | 0            | 0            |
| Wayne, Michael     | 62    | 37           | ŏ              | Hamdon, Doug              | 1           | 0            | 0            |
| Donahue, Al        | 39    | 44           | 1              |                           |             |              |              |
| Williams, John     | 36    | 45           | 0              |                           |             |              |              |
| Webb, Claude       | 31    | 25           | -              |                           |             |              |              |
|                    |       |              | 0              |                           | ~           |              |              |
| Keaton, Brian      | 27    | 23           | 1              | SCOTS BEST                | GAME        | EFFORTS      | IN 1988      |
| Miller, Matt       | 32    | 18           | 1              | Individual                |             |              |              |
| Barber, Corellis   | 26    | 22           | 0              | Longest Rush - 32, E      |             |              |              |
| Jacobs, Jeff       | 25    | 19           | 1              | Most Yards Rushing        |             |              |              |
| Conrad, Chip       | 21    | 22           | 5              | Most Rushes Attemp        |             | Elbert Cole  | e vs.        |
| Smith, Wade        | 30    | 11           | 0              | Saginaw Valley            |             |              |              |
| Anderson, Mark     | 23    | 12           | 2              | Longest Pass Recept       | ion - 69,   | Cleveland ]  | Pratt from   |
| Jozefov, Mark      | 14    | 18           | 0              | Hal Galupi vs.            |             |              |              |
| Hibbert, Drew      | 7     | 8            | 0              | Most Passes Comple        | ted - 15,   | Hal Galupi   | vs. New      |
| Green, Mikel       | 10    | 4            | 0              | Haven; vs. Loc            | k Haven     | •            |              |
| Edwards, Michael   | 5     | 5            | 0              | Most Passes Attempt       | ed - 31, 1  | Hal Galupi   | vs.          |
| McKnight, Shawn    | 5     | 5            | 0              | California                |             | •            |              |
| Benham, Jason      | 5     | 4            | 0              | Most Receptions - 6,      | Elbert C    | ole vs. Nev  | Haven:       |
| Harmon, Jason      | 3     | 5            | 0              | John Toomer v             |             |              |              |
| Pickett, Delvin    | 3     | 4            | 1              | Rock                      |             |              | Support      |
| Marrata, Joel      | 3     | 3            | Ō              | Most Yards Receivin       | g - 122     | John Toome   | TVS          |
| Ferguson, James    | 3     | 3            | Ō              | Slippery Rock             | 5 122, -    | Joint Toom   |              |
| Anderson, Scott    | 0     | 5            | ŏ              | Longest Kickoff Retu      | m - 87 (    | TD) Clave    | land Pratt   |
| Corbett, William   | 1     | 4            | 1              | vs. Kutztown              |             | TD), CICVC   | Idily I latt |
| Rose, Damon        | 1     | 4            | Ô              | Longest Punt Return       | 45 Elb      | art Cole un  | Look         |
| Ferguson, Brian    | 3     | 1            | õ              | Haven; Claude             |             |              |              |
| Walker, John       | 1     | 2            | Ő              | Longest Punt - 52, W      |             |              |              |
| Sosonkowski, Steve |       | 1            | Ő              | Most Tackles - 20, M      |             |              |              |
| Messura, John      | 2     | i            | Ö              |                           |             |              |              |
| Weber, Darren      | 2     | ò            | Ő              | Most Sacks - 2, Chip      | Conrad      | vs. Californ | 1a           |
| Castellarin, Gregg | 1     | 1            | Ő              | Team                      |             |              |              |
| Gross, Glen        | 1     | 1            | 0              |                           | 202         |              |              |
|                    | 1     | 0            | -              | Most Yards Rushing        |             |              |              |
| Courtney, Mark     | -     |              | 0              | Most Yards Passing -      |             |              | L            |
| Gibson, Michael    | 0     | 1            | 0              | Most Total Yards - 49     | 98 vs. Cla  | arion        |              |
| Wanat, Larry       | 1     | 0            | 0              |                           |             |              |              |
| Brooks, Joe        | 0     | 1            | 0              |                           |             |              |              |
| Burford, Bill      | 0     | 1            | 0              |                           |             |              |              |
| Fumble Recoveries: |       | Dentry       | (III 2. W. I   |                           | 72          |              |              |
|                    |       | Donanue, N   | Aller - 3; web | b - 2; Conrad, Jacobs, Mo | cKnight,    | Willis - 1   |              |
| Fumble Caused:     |       | wayne - 4;   | S. Anderson,   | Donahue, Keaton, Miller,  | Pickett -   | 1            |              |
| Passes Broken Up:  |       | Keaton, Wa   | yne - 3        | ebb - 7; Green - 6; Barbe |             |              |              |
| Interceptions:     |       | Smith - 5; \ | Webb, Willis - | 4; Wayne - 3; Keaton, Wi  | illiams - : | 2; Harmon.   | Miller - 1   |
| Punt Block:        |       | None         |                |                           |             |              |              |
| Field Goal Block:  |       | None         |                |                           |             |              |              |
| Extra Point Block: |       | None         |                |                           |             |              |              |
|                    |       |              |                |                           |             |              |              |

# PREVIOUS GAMES AGAINST 1989 FOES

| LIBER        | TY UNI         | VERSE           | ГҮ  | 1970         | 31              | 14              | w      | 1955         | 12       | 27       | Ļ      |
|--------------|----------------|-----------------|-----|--------------|-----------------|-----------------|--------|--------------|----------|----------|--------|
|              | 0-2            |                 |     | 1971         | 29              | 23              | W      | 1956         | 6        | 13       | L      |
| YEAR         | EU             | LU              |     | 1972         | 7               | 17              | L<br>W | 1957<br>1958 | 34<br>19 | 0        | W<br>W |
| 1987         | 8              | 13              | L   | 1973         | 21<br>7         | 14<br>25        | L      | 1958         | 0        | 13       | Ľ      |
| 1988         | $\frac{7}{15}$ | $\frac{17}{30}$ | L   | 1974<br>1975 | 28              | 23              | w      | 1959         | 13       | 7        | w      |
| TOT.         | 15             | 50              |     | 1975         | 8               | 5               | w      | 1961         | 13       | 12       | W      |
| N            | NEW HA         | VEN             |     | 1977         | 3               | 3               | T      | 1962         | 20       | 21       | L      |
| -            | 2-1            | DI              |     | 1978         | 27              | 21              | W      | 1963         | 6        | 7        | L      |
| YEAR         | EU             | NH              |     | 1979         | 13              | 9               | W      | 1964         | 14       | 7        | W      |
| 1981         | 51             | 19              | W   | 1980         | 11              | 7               | W      | 1965         | 14       | 13       | F      |
| 1982         | 29             | 0               | W   | 1981         | 6               | 7               | L      | 1966         | 7        | 41       | L      |
| 1988         | <u>14</u>      | <u>30</u>       | L   | 1982         | 6               | 3               | W      | 1967         | 7        | 28       | L      |
| TOT.         | 94             | 49              |     | 1983         | 21              | 23              | L      | 1968         | 13       | 37       | L<br>L |
|              |                |                 |     | 1984         | 17              | 52              | L      | 1969<br>1970 | 0<br>10  | 24<br>6  | w      |
|              | IUP            |                 |     | 1985         | 9<br>10         | 35<br>28        | L      | 1970         | 24       | 17       | • w    |
| TTAD         | 15-38          |                 |     | 1986<br>1987 | 10              | 28              | Ľ      | 1972         | 9        | 10       | Ľ      |
| YEAR         | EU             | IUP<br>6        | w   | 1987         | 7               | 27              | Ľ      | 1973         | 23       | 22       | w      |
| 1926<br>1927 | 16<br>16       | 0               | w   | TOT.         | 554             | 1095            | L      | 1974         | 21       | 21       | T      |
| 1927         | 31             | Ő               | w   | 101.         | 554             | 1095            |        | 1975         | 30       | Õ        | Ŵ      |
| 1928         | 0              | 8               | Ľ   |              | KUTZT           | OWN             |        | 1976         | 25       | 20       | W      |
| 1929         | 27             | ŏ               | w   |              | 0-1             |                 |        | 1977         | 6        | 10       | L      |
| 1931         | 0              | 27              | L   | 1988         |                 | <u>34</u><br>34 | L      | 1978         | 7        | 42       | L      |
| 1932         | Ō              | 10              | L   | TOT.         | $\frac{22}{22}$ | 34              |        | 1979         | 0        | 13       | L      |
| 1933         | 0              | 15              | L   |              |                 |                 |        | 1980         | 13       | 10       | W      |
| 1934         | 0              | 33              | L   | (            | CLARION         |                 |        | 1981         | 27       | 17       | W      |
| 1935         | 0              | 54              | L   |              | 26-32           |                 |        | 1982         | 20       | 22       | L      |
| 1936         | 6              | 15              | L   | YEAR         | EU              | CU              |        | 1983         | 28       | 8        | W      |
| 1937         | 0              | 31              | L   | 1926         | 31              | 6               | W      | 1984         | 24<br>7  | 35<br>26 | L      |
| 1938         | 0              | 13              | Ĺ   | 1927         | 28              | 0               | w      | 1985<br>1986 | 48       | 20       | w      |
| 1939         | 0              | 20              | · L | 1928         | 46<br>20        | 0               | w      | 1980         | 24       | 48       | Ľ      |
| 1940         | 0              | 25<br>33        | L   | 1929<br>1930 | 68              | 0               | w      | 1987         | 35       | 40       | w      |
| 1941         | 13<br>6        | 33              | Ľ   | 1930         | 0               | 6               | L      | TOT.         | 888      | 931      |        |
| 1948<br>1949 | 6              | 20              | Ľ   | 1931         | 27              | ŏ               | w      | 101.         | 000      | ,,,,     |        |
| 1949         | 6              | 18              | Ľ   | 1933         | 4               | 6               | Ĺ      | LO           | CK HAVE  | EN UNI   | V.     |
| 1951         | 20             | 20              | Ť   | 1934         | Ó               | 13              | L      |              | 17-13    |          |        |
| 1952         | 0              | 7               | Ĺ   | 1935         | 0               | 19              | L      | YEAR         | EU       | LHU      |        |
| 1953         | 7              | 14              | L   | 1936         | 40              | 0               | W      | 1958         | 26       | 33       | L      |
| 1954         | 13             | 28              | L   | 1937         | 0               | 6               | L      | 1959         | 36       | 13       | W      |
| 1955         | 0              | 19              | L   | 1938         | 6               | 2               | W      | 1960         | 6        | 33       | L      |
| 1956         | 6              | 14              | L   | 1939         | 7               | 26              | L      | 1961         | 7        | 7        | T      |
| 1958         | 0              | 26              | L   | 1940         | 0               | 35              | L      | 1962         | 28       | 14       | w      |
| 1959         | 32             | 12              | W   | 1941         | 0               | 0               | TW     | 1963<br>1964 | 16<br>22 | 14<br>25 | L      |
| 1960         | 14             | 14              | TW  | 1942         | 8               | 6<br>50         | L      | 1964         | 14       | 27       | Ľ      |
| 1961         | 33             | 7               |     | 1946<br>1947 | 7               | 6               | w      | 1966         | 14       | 17       | Ľ      |
| 1962         | 0<br>7         | 14<br>41        | L   | 1947         | ó               | 20              | L      | 1967         | 6        | 30       | Ľ      |
| 1963         | 7              | 31              | L   | 1948         | 0               | 33              | Ľ      | 1968         | 21       | 56       | Ľ      |
| 1964         | 10             | 6               | F   | 1949         | 13              | 55              | w      | 1969         | 33       | 41       | Ľ      |
| 1965<br>1966 | 0              | 14              | Ĺ   | 1950         | 6               | 12              | L      | 1970         | 34       | 21       | w      |
| 1960         | Ő              | 19              | Ľ   | 1952         | ŏ               | 20              | ĩ      | 1971         | 42       | 26       | W      |
| 1968         | ŏ              | 58              | Ĺ   | 1953         | 6               | 20              | L      | 1972         | 56       | 19       | W      |
| 1969         | ŏ              | 27              | ĩ   | 1954         | 20              | 46              | L      | 1973         | 25       | 27       | L      |
|              |                |                 |     |              |                 |                 |        |              |          |          |        |

| 1974<br>1975<br>1976 | 14<br>52<br>45   | 0<br>0<br>15    | W<br>W<br>W | 1933         | 6<br>0<br>6       | 0<br>10<br>19    | W<br>L<br>L | 1929<br>1930<br>1931         | 7<br>0<br>7 | 14<br>7<br>0      | L<br>L      | RI         | ECOR         | DS,        | POI        | NTS            | AN           | D P        | ERCE         | NTA          | GES        |              |               |
|----------------------|------------------|-----------------|-------------|--------------|-------------------|------------------|-------------|------------------------------|-------------|-------------------|-------------|------------|--------------|------------|------------|----------------|--------------|------------|--------------|--------------|------------|--------------|---------------|
| 1977<br>1978<br>1979 | 14<br>31<br>7    | 20<br>21<br>24  | L<br>W<br>L | 1935         | 0000              | 14<br>12<br>0    | L<br>L<br>T | 1931<br>1932<br>1933<br>1934 | 0<br>0<br>0 | 15<br>12          | W<br>L<br>L |            | YEAR         | PF         | PA         | REC            | PCT          | 50.<br>51. | 1979<br>1980 | 131<br>155   | 148<br>84  | 4-6<br>6-2-1 | .400<br>.750  |
| 1980                 | 6                | 7               | L           | 1938         | 6                 | 18               | Ĺ           | 1934                         | 0           | 49<br>72          | L           | 1.<br>2.   | 1926<br>1927 | 88         | 53         | 3-3            | .500         | 52.        | 1981         | 178          | 84         | 4-6          | .400          |
| 1981<br>1982         | 13<br>34         | 14<br>7         | L<br>W      | 1939<br>1940 | 0                 | 6                | L           | 1939                         | 0           | 40                | L           | 2.         | 1927         | 83<br>212  | 38<br>30   | 4-1<br>5-2     | .806<br>.714 | 53.<br>54. | 1982<br>1983 | 294<br>412   | 110<br>144 | 9-2<br>8-2   | .819<br>.800  |
| 1983                 | 58               | 7               | w           | 1940         | 13<br>31          | 20<br>10         | L<br>W      | 1940<br>1941                 | 6           | 27<br>12          | L           | 4.         | 1929         | 46         | 76         | 2-4            | .333         | 55.        | 1984         | 353          | 210        | 8-2          | .800          |
| 1984                 | 45               | 25              | W           | 1948         | 0                 | 19               | L           | 1942                         | Ő           | 26                | Ĺ           | 5.         | 1930         | 131        | 86         | 3-4            | .429         | 56.        | 1985         | 217          | 209        | 5-4-1        | .555          |
| 1985<br>1986         | 27<br>30         | 22<br>21        | W<br>W      | 1949<br>1950 | 12                | 25<br>14         | L<br>L      | 1946<br>1947                 | 0           | 19<br>23          | L           | 6.<br>7.   | 1931<br>1932 | 19<br>40   | 80<br>25   | 1-5<br>3-2     | .167<br>.600 | 57.<br>58. | 1986<br>1987 | 321<br>226   | 283<br>283 | 7-3<br>3-8   | .700<br>.273  |
| 1987                 | 31               | 21              | W           | 1951         | 6                 | 32               | L           | 1948                         | 0           | 20                | Ľ           | 8.         | 1933         | 11         | 118        | 1-6            | .143         | 59.        | 1988         | 223          | 184        | 5-4-1        | .555          |
| 1988<br>TOT.         | <u>45</u><br>820 | 604<br>7        | W           | 1952<br>1953 | 0                 | 12<br>7          | L           | 1949<br>1950                 | 6           | 27                | L           | 9.         | 1934         | 6          | 154        | 0-6            | .000         |            |              |              |            |              |               |
|                      |                  |                 |             | 1954         | 7                 | 20               | Ľ           | 1950                         | 6           | 39<br>13          | L           | 10.<br>11. | 1935<br>1936 | 0<br>59    | 224<br>88  | 0-6<br>1-4     | .000<br>.200 |            | "TC          | P TEN"       | SEASO      | NG           |               |
| SHIP                 | PENSBU<br>11-16  | JRG UNI         | V.          | 1955<br>1956 | 0<br>19           | 20<br>6          | LW          | 1952                         | 13          | 20                | L           | 12.        | 1937         | 6          | 98         | 0-4-1          | .000         |            |              |              | JEAGO      |              |               |
| YEAR                 | EU<br>14         | <u>SU</u><br>20 |             | 1958         | 0                 | 13               | L           | 1953<br>1954                 | 6<br>0      | 6                 | T<br>L      | 13.        | 1938         | 18         | 72         | 1-4            | .200         |            | YEAR         | OVERAL       | L PC       | T S          | REG.<br>SEAS. |
| 1957<br>1962         | 14<br>20         | 20<br>27        | L           | 1959         | 0                 | 41               | L           | 1955                         | 14          | 33                | Ĺ           | 14.<br>15. | 1939<br>1940 | 39<br>27   | 131<br>191 | 1-6<br>0-7     | .143<br>.000 | 1          | 1970         | 9-1          | .90        |              | 8-0           |
| 1962                 | 20               | 12              | L           | 1960<br>1961 | 13<br>19          | 21<br>26         | L           | 1956<br>1957                 | 13<br>33    | 0                 | WW          | 16.        | 1941         | 80         | 45         | 2-2-1          | .500         | 1.<br>1.   | 1970         | 9-1          | .90        |              | 9-0           |
| 1964                 | 13               | 41              | L           | 1962         | 6                 | 27               | L           | 1958                         | 6           | 6                 | Т           | 17.        | 1946         | 7          | 154        | 0-6            | .000         | 3.         | 1982         | 9-2          | .81        | 9            | 9-1           |
| 1965<br>1966         | 35<br>0          | 26<br>42        | F<br>L      | 1963<br>1964 | 14<br>0           | 21<br>14         | L<br>L      | 1959<br>1960                 | 12          | 13<br>13          | L<br>L      | 18.<br>19. | 1947<br>1948 | 19<br>20   | 154<br>146 | 1-6<br>1-7     | .143<br>.125 | 4.<br>4.   | 1927<br>1983 | 4-1<br>8-2   | .80<br>.80 |              | 4-1           |
| 1967                 | 12               | 33              | L           | 1965         | 38                | 21               | F           | 1961                         | 6           | 36                | Ľ           | 20.        | 1949         | 62         | 139        | 1-5-2          | .167         | 4.         | 1985         | 8-2          | .80        |              | 8-2<br>8-2    |
| 1968<br>1969         | 0<br>24          | 23<br>14        | L<br>W      | 1966<br>1967 | 7<br>17           | 35<br>49         | L<br>L      | 1962<br>1963                 | 7           | 10                | L           | 21.        | 1950<br>1951 | 82         | 119        | 3-4            | .429         | 7.         | 1965         | 6-2-1        | .75        | 0            | 6-2-1         |
| 1970                 | 35               | 15              | W           | 1968         | 7                 | 35               | Ľ           | 1965                         | 3           | 14<br>3           | L<br>T      | 22.<br>23. | 1951         | 45<br>83   | 116<br>73  | 0-5-1<br>3-4   | .000<br>.429 | 7.<br>9.   | 1980<br>1975 | 6-2-1<br>8-3 | .75        |              | 6-2-1         |
| 1971<br>1972         | 42<br>9          | 16<br>14        | W<br>L      | 1969<br>1970 | 16<br>28          | 16               | TW          | 1965                         | 3           | 13                | L           | 24.        | 1953         | 135        | 93         | 3-5-1          | .375         | 9.<br>10.  | 1973         | 5-2-2        | .71        |              | 8-2<br>5-2-2  |
| 1973                 | 38               | 28              | w           | 1970         | 47                | 777              | W           | 1966<br>1967                 | 7           | 76                | TW          | 25.        | 1954         | 79         | 147        | 1-6            | .143         |            |              |              |            |              |               |
| 1974<br>1975         | 0<br>21          | 19              | L<br>W      | 1972<br>1973 | 40                | 20               | W           | 1968                         | 0           | 16                | L           | 26.<br>27. | 1955<br>1956 | 44<br>173  | 193<br>103 | 1-8<br>5-4     | .111<br>.555 |            |              |              |            |              |               |
| 1975                 | 24               | 16<br>28        | L           | 1973         | 47<br>27          | 13<br>14         | WW          | 1969<br>1970                 | 40<br>24    | 13<br>0           | W<br>W      | 28.        | 1957         | 139        | 53         | 3-4            | .429         |            |              | 1            | a          |              |               |
| 1977<br>1978         | 7                | 17              | L           | 1975         | 28                | 14               | W           | 1971                         | 49          | 21                | W           | 29.<br>30. | 1958<br>1959 | 131<br>117 | 111<br>127 | 4-4-1<br>3-4-1 | .500<br>.429 |            |              | AND          |            | m            |               |
| 1978                 | 15<br>18         | 23<br>28        | L<br>L      | 1976<br>1977 | 35<br>30          | 7<br>8           | W           | 1972<br>1973                 | 7           | 7<br>17           | T<br>L      | 30.        | 1959         | 91         | 114        | 3-4-1          | .429         |            |              |              | Z          |              | 5             |
| 1980                 | 22               | 22              | Т           | 1978         | 7                 | 28               | L           | 1974                         | 7           | 7                 | Т           | 32.        | 1961         | 139        | 114        | 4-3-1          | .571         |            | An P         |              |            |              | 25            |
| 1981<br>1982         | 0<br>10          | 17<br>6         | L<br>W      | 1979<br>1980 | 31<br>17          | 7<br>13          | WW          | 1975<br>1976                 | 24<br>19    | 19<br>24          | W<br>L      | 33.<br>34. | 1962<br>1963 | 116<br>84  | 113<br>123 | 3-5<br>2-6     | .375<br>.250 |            | 1 and        |              |            | 1            |               |
| 1983                 | 44               | 16              | W           | 1981         | 3                 | 9                | L           | 1977                         | 25          | 13                | w           | 35.        | 1965         | 113        | 129        | 2-5-1          | .286         |            | E            |              | 6          |              |               |
| 1984<br>1985         | 36<br>24         | 14<br>21        | W<br>W      | 1982<br>1983 | 58<br>19          | 20<br>24         | W<br>L      | 1978<br>1979                 | 17<br>13    | 13<br>14          | W           | 36.        | 1965         | 204        | 132        | 6-2-1          | .750         |            | 11           | SAC.         | <b>N</b>   | )            |               |
| 1986                 | 66               | 53              | w           | 1984         | 20                | 14               | w           | 1980                         | 15          | 14                | L<br>L      | 37.<br>38. | 1966<br>1967 | 42<br>81   | 224<br>224 | 1-6-1<br>2-7   | .143<br>.222 |            |              |              | /          | -            |               |
| 1987<br>1988         | 16               | 18<br>10        | L<br>W      | 1985<br>1986 | 9<br>29           | 14<br>24         | L<br>W      | 1981                         | 12          | 39                | L           | 39.        | 1968         | 114        | 307        | 2-7            | .222         |            | Y            | -            |            | /            |               |
| TOT.                 | 572              | 609             |             | 1980         | 17                | 28               | Ľ           | 1982<br>1983                 | 10<br>28    | 7<br>20           | w           | 40.        | 1969         | 194        | 203        | 4-4-1          | .500         |            | d            |              |            |              |               |
| CAL                  | IFORNI           | A UNIV.         |             | 1988<br>TOT. | <u>23</u><br>841  | <u>17</u><br>894 | W           | 1984<br>1985                 | 31          | 26                | W           | 41.<br>42. | 1970<br>1971 | 237<br>355 | 89<br>155  | 9-1<br>9-1     | .900<br>.900 |            |              |              |            |              |               |
|                      | 21-32-           | -2              |             |              |                   |                  |             | 1986                         | 32<br>24    | 21<br>14          | w           | 43.        | 1972         | 167        | 158        | 3-5-1          | .375         |            | 1 AMARTIN    |              |            |              |               |
| <u>YEAR</u><br>1927  | <u>EU</u><br>27  | CU<br>7         | w           | SLI          | PPERY RO<br>15-35 |                  | IV.         | 1987<br>1988                 | 35<br>14    | 36                | L<br>T      | 44.<br>45. | 1973<br>1974 | 168<br>131 | 182<br>127 | 4-4-1<br>5-2-2 | .500<br>.715 |            |              |              |            | 100          | 2             |
| 1928                 | 13               | 6               | W           | YEAR         | EU                | SRU              |             | TOT.                         | 597         | $\frac{14}{1026}$ | 1           | 46.        | 1975         | 259        | 156        | 8-3            | .727         |            |              |              | X          |              |               |
| 1929<br>1930         | 19<br>18         | 0               | W<br>W      | 1926<br>1927 | 0                 | 19<br>32         | L<br>L      | VO                           | UNGSTOV     |                   | TE          | 47.        | 1976         | 273        | 174        | 6-4            | .600         |            | 120          |              | 6          |              | -             |
| 1931                 | 6                | 7               | L           | 1928         | Ő                 | 18               | Ľ           |                              | 989 - First |                   |             | 48.<br>49. | 1977<br>1978 | 139<br>167 | 123<br>247 | 3-6-1<br>3-6-1 | .333<br>.333 |            | T            |              | in         | 5            |               |
|                      |                  |                 |             |              |                   |                  |             |                              |             |                   |             |            |              |            |            |                |              |            |              |              |            |              |               |

### **CHECKING THE RECORDS**

### **INDIVIDUAL**

LONGEST SCORING PLAYS RUN FROM SCRIMMAGE 91, Joe Sanford vs. Waynesburg, 1971 91. Al Raines vs. Wavnesburg, 1971 PASS 92. Tim Beacham from Steward Ayers vs. Shippensburg, 1980 87, Jim Romaniszyn from Scott McKissock vs. West Chester, 1971 FIELD GOAL 52. Darren Weber vs. IUP. 1987 49. Rich Ruszkiewicz vs. Clarion, 1982 47, Rich Ruszkiewicz vs. Bloomsburg, 1981 47. Rich Ruszkiewicz vs. California, 1979 PUNT RETURN 85, Jack McCurry vs. Shippensburg, 1971 82. Tim Beacham vs. Clarion, 1980 80. Floyd Faulkner vs. California, 1986 KICKOFF RETURN 100. Cleveland Pratt vs. Lock Haven, 1987 100, Eric Bosley vs. West Liberty, 1984 98, Tim Beacham vs. Millersville, 1977 INTERCEPTION RETURN 102, Jack Case vs. Brockport, 1962 FUMBLE RETURN 80. Bob Cicerchi vs. Millersville, 1980 RUSHING MOST YARDS GAINED

Game - 295, Al Raines vs. Lock Haven, 1969 1/2 Game - 218, Al Raines vs. Lock Haven, 1969 Season - 1358, Al Raines, 1971; 1239, Dave Green, 1975 Career - 3399, Al Raines, 1969-70-71 LEADING RUSHING AVERAGES Season - 138.8, Al Raines, 1970 (6 games) 135.8, Al Raines, 1971 (10 games) Per Carry - 8.7, Al Raines, 1971; 7.2, Bob Klenk, 1983; 6.5, Floyd Faulkner, 1986 Career - 6.7, Al Raines, 1969-71 MOST CARRIES Game - 36, Jim Romaniszyn vs. West Chester, 1970 Season - 217, Dave Green, 1975 Career - 506, Al Raines, 1969-71 361, Dave Green, 1975-76

### PASSING

MOST YARDS GAINED Game - 376. Scott Dodds vs. Fairmont State, 1986 300, Blair Hrovat vs. California, 1982 275. Mike Hill vs. California, 1976 271. Scott Dodds vs. Lock Haven, 1986 Season - 1903, Jim Ross, 1987; 1752, Scott Dodds, 1986: 1702, Blair Hrovat, 1982 Career - 5103, Blair Hrovat, 1981-84 MOST COMPLETIONS Game - 25, Scott Dodds vs. Lock Haven, 1986 23, Scott Dodds vs. Fairmont State, 1986 21. Scott Dodds vs. West Chester, 1986 20. Scott Dodds vs. Mansfield, 1986 Season - 153, Scott Dodds, 1986; 147, Jim Ross, 1987; 111, Scott Dodds, 1985; Career - 309, Blair Hrovat, 1981-84 276. Scott Dodds, 1983-86 MOST TOUCHDOWN PASSES Game - 5, Scott Dodds vs. Fairmont State, 1986: 4. Blair Hrovat vs. Buffalo St. and Mercyhurst, 1983; vs. California, 1982 Season - 19, Blair Hrovat, 1983; 17, Scott Dodds, 1986 Career - 49. Blair Hrovat, 1981-84 31. Scott Dodds, 1984-86 21. Jude Basile, 1973-75 MOST ATTEMPTS Game - 42. Tom Mackey vs. Clarion, 1968 Season - 276, Jim Ross, 1987; 243, Scott Dodds, 1986; 216, Scott Dodds, 1985 Career - 618, Blair Hrovat, 1981-84

#### PASS RECEIVING

MOST YARDS GAINED Game - 248, Tim Beacham vs. Univ. of Buffalo, 1980 (10 rec.) Season - 972, Howard Hackley, 1976 Career - 2467, Howard Hackley, 1973-76 1712, Tim Beacham, 1977-80

#### MOST RECEPTIONS

Game - 10, Bob Jahn vs. California, 1978 10, Tim Beacham vs. Fairmont, 1979 10. Tim Beacham vs. Univ. of Buffalo, 1980 Season - 47, Howard Hackley, 1976 Career - 135, Howard Hackley, 1973-76

#### MOST TOUCHDOWN RECEPTIONS

Game - 3, Bob Suren vs. Lock Haven, 1986 3, Eric Bosley vs. Buffalo State, 1983 3. Mike Romeo vs. Eureka, 1971 3, Tim Beacham vs. Univ. of Buffalo. 1980 Season - 9, Howard Hackley, 1976 Career - 18, Howard Hackley, 1973-76

14, Tim Beacham, 1977-80 10, Jim Romaniszvn, 1970-72

#### **TOTAL OFFENSE**

MOST YARDS GAINED Game - 358, Scott Dodds vs. Fairmont State, 1986 340, Blair Hrovat vs. Lock Haven, 1982 318, Al Raines vs. Lock Haven, 1969 Season - 1938, Blair Hrovat, 1983; 1931, Blair Hrovat, 1982; 1863, Scott Dodds, 1986 Career - 6070, Blair Hrovat, 1981-84 MOST PLAYS Game - 48, Tom Mackey vs. Clarion, 1968

Season - 342, Blair Hrovat, 1983 Career - 995, Blair Hrovat, 1981-84

#### PUNTING

HIGHEST AVERAGE Game - 46.4, Frank Berzansky vs. Clarion, 1971 (5 punts) Season - 41.9, Mike Raynard, 1987 (48) 40.5, Kevin Conlan, 1984 (42) 39.4, Dan Fiegl, 1976 (57) Career - 38.5, Dan Fiegl, 1975-77 Longest - 82, Kevin Conlan vs. Clarion. 1983

#### PUNT RETURNS

MOST YARDS RETURNED Season - 540, Birt Duncan, 1961 (15 ret.) Career - 540, Birt Duncan, 1961

#### **KICKOFF RETURNS**

MOST YARDS RETURNED Season - 757, Eric Bosley, 1984 (27.0) 700, Cleveland Pratt, 1987 (26.9) Career - 1284, Cleveland Pratt 1985-88 (25.2)1247, Eric Bosley, 1981-84 (24.0)

#### SCORING

MOST POINTS Game - 30, Jim Romaniszyn vs. Lock Haven, 1972 Season - 98, Al Raines, 1971 Career - 236, Al Raines, 1969-71

MOST TOUCHDOWNS Game - 5, Jim Romaniszyn vs. Lock Haven. 1972 4, Al Raines vs. Lock Haven, 1970 4, Bob Mengerink vs. Slipperv Rock, 1971 Season - 16. Al Raines 1971 Career - 39, Al Raines, 1969-71 MOST FIELD GOALS Game - 4, Jim Trueman vs. Central Connecticut, 1985 3. Jim Trueman vs. Shippensburg, 1984 3, Tom Rockwell vs. Lock Haven, 1969 3, Frank Berzansky vs. Waynesburg, 1972 3, Rich Ruszkiewicz vs. Shippensburg and California, 1980; New Haven, 1982; New Haven, 1981 Season - 15, Rich Ruszkiewicz, 1982: 12, Rich Ruszkiewicz, 1981; 11. Rich Ruszkiewicz, 1980; 11, Jim Trueman. 1984 Career - 43, Rich Ruszkiewicz, 1979-82 36, Jim Trueman, 1983-86 MOST EXTRA POINTS KICKED Game - 9, Jim Trueman vs. Shippensburg, 1986 8, Jim Trueman vs. District of Columbia. 1984 Season - 42, Jim Trueman, 1984 Career - 138, Jim Trueman, 1983-86 Most Consecutive - 41, Jim Trueman, 1984 29, Larry Littler, 1974-75

#### DEFENSE

MOST PASSES INTERCEPTED Game - 4, Dan DiTullio vs. Shippensburg. 1968 Season - 8, Dave Parker, 1982; 8, Jack McCurry, 1971 Career - 13, Ken Petardi, 1976-79 12, John Walker, 1971-73 12, Ron Miller, 1977-80 12, Dave Parker, 1980-83 MOST TACKLES Game - 30, Rick Iorfido vs. Indiana, 1972 Season - 200, Jim Krentz, 1978; 182, Greg Sullivan, 1977; 171, Rick Iorfido, 1972 Career - 572, Jim Krentz, 1975-78 429, Greg Sullivan, 1974-77 428, Ron Gooden, 1974-77 MOST SACKS Game - 7, Ron Link vs. California, 1981 Season - 15, Ron Link, 1981 Career - 27, Ron Link, 1977-78-80-81

# ALL-TIME SCORES 1959-1987

|                 | 1959 (3-4-1)                     | *27             | Gro        |
|-----------------|----------------------------------|-----------------|------------|
| (               | Coach: Bob Thurbon               | * 0             | Sli        |
| ESC             | Opp.                             | 7               | Ind        |
| 0               | Clarion13                        | * 6             | Cla        |
| 12              | Slippery Rock13                  | 16              | Lo         |
| 32              | Indiana12                        | * 8             | Shi        |
| 23              | St. Vincent29                    | 6               | Bro        |
| 36              | Lock Haven13                     | <u>14</u>       | Cal        |
| 6               | Hiram6                           | 84              |            |
| 8               | Mansfield0                       |                 | 1          |
| 0               | California <u>41</u>             | Fac             | Coa        |
| 117             | 127                              | ESC             | <b>D</b> . |
|                 | 1960 (3-4-1)                     | *47             | Bri        |
| TRO             | Coach: Loyal Park                | * 7             | Sli        |
| ESC             | Opp.<br>Clarion7                 |                 | Ind        |
| 13              | Clarion                          | 14              | Cla        |
| 7<br>14         | Slippery Rock13                  | *22             | Lo         |
| 14<br>6         | Indiana14                        | * 0             | Mi<br>Ca   |
| 6               | Lycoming12<br>Lock Haven33       | 13              | Shi        |
| 14              | John Carroll                     | 113             | 311        |
| 14              | Brockport7                       | 115             | 1          |
| 13              | California21                     |                 | Coa        |
| $\frac{15}{91}$ | 114                              | ESC             | CUa        |
| 1               | 1961 (4-3-1)                     | *13             | Ba         |
|                 | Coach: Loyal Park                | *48             | Cu         |
| ESC             | Onn                              | * 3             | +5         |
| 13              | Clarion12                        | 10              | +Ir        |
| 6               | Slippery Rock                    | *14             | +C         |
| 33              | Indiana7                         | 14              | +L         |
| 6               | Frederick14                      | *35             | +5         |
| 7               | Lock Haven7                      | 29              | Bri        |
| 20              | Lycoming6                        | 38              | +C         |
| 35              | Brockport6                       | 204             |            |
| <u>19</u>       | California26                     | +Edin           | ibor       |
| 139             | 114                              | feit it         | s co       |
|                 | 1962 (3-5)                       | to an           | ineli      |
|                 | Coach: Jim Hazlett               |                 | 1          |
| ESC             | Opp.                             |                 | bach       |
| 7               | Grove City0                      | ESC             | -          |
| 7               | Slippery Rock10                  | 0               | Ba         |
| * 0             | Indiana14                        | 7               | Sli        |
| 20              | Clarion21                        | * 0             | Inc        |
| *28             | Lock Haven14                     | 7               | Cla        |
| 20              | Shippensburg27                   | *14             | Lo         |
| *28             | Brockport0                       | 0               | Sh         |
| * 6             | California <u>27</u>             | * 7             | Ge         |
| 116             | 1062 (2.6)                       | $\frac{*7}{42}$ | Ca         |
|                 | 1963 (2-6)<br>Coach: Jim Hazlatt | 42              |            |
| ESC             | Coach: Jim Hazlett               | C               | bach       |
| ESC             | Opp.                             | C               | Jach       |
|                 |                                  |                 |            |

|   | _   |
|---|---|
| Grove City7         Slippery Rock14         Indiana   | ESC<br>12<br>* 6<br>* 7<br>0<br>* 7<br>6<br>*12<br>*14<br><u>17</u><br>81<br>0<br>ESC<br>15<br>*27<br>0 |
| Michigan Tech8  | * 0   |
|   | 13  |
| California14<br>Shippensburg41  | *21   |
| 129   | 0   |
| 1965 (6-2-1)+   | 31  |
| Coach: Jim Hazlett  | * 7   |
|   | 114   |
| C Opp.<br>Baldwin-Wallace13   | 114   |
| Gurry College 0   |   |
| Curry College0  | ECC   |
| +Slippery Rock13  | ESC   |
| +Indiana6   | 40  |
| +Clarion  | 7   |
| +Lock Haven27   | *40   |
| +Shippensburg26   | 0   |
| Bridgewater13   | * 0   |
| +California <u>21</u>   | 33  |
| 132   | *24   |
| inboro was forced to for-   | *34   |
| its conference games due  | 16  |
| n ineligible player.<br>1966 (1-6-1)<br>Coach: William Cutcher<br>C Opp.<br>Baldwin-Wallace68 | 194   |
| 1966 (1-6-1)  |   |
| Loach: William Cutcher  | ECC   |
| C Opp.  | ESC   |
| Baldwin-Wallace68   | *37   |
| Slippery Rock7  | 24  |
| Indiana14   | *31   |
| Clarion41   | 10  |
| Lock Haven17  | *34   |
| Shippensburg42  | 35  |
| Geneva0   | *14   |
| California <u>35</u>  | *14   |
| 224   | -   |
| 1967 (2-7)  | 237   |
| Coach: William Cutcher  | 231   |

| ESC             | Opp.                        |
|-----------------|-----------------------------|
| 12              | Cheyney                     |
| * 6             | East Stroudsburg            |
| * 7             | Slippery Rock               |
| 0               | Indiana 10                  |
| * 7             | Indiana19                   |
| '               | Clarion                     |
| 6               | Lock Haven                  |
| *12             | Shippensburg33              |
| *14             | Geneva13                    |
| 17              | California <u>49</u><br>224 |
| 81              |                             |
|                 | 1968 (2-7)                  |
| Co              | oach: William Cutcher       |
| ESC             | Opp.                        |
| 15              | East Stroudsburg49          |
| *27             | Ohio Northern26             |
| 0               | Slippery Rock16             |
| * 0             | Indiana58                   |
| 13              | Clarion37                   |
| *21             | Lock Haven56                |
| 0               | Shippensburg23              |
| 31              | Geneva7                     |
| * 7             | California <u>35</u>        |
| 114             | 307                         |
|                 | 1969 (4-4-1)                |
| C               | oach: Bill McDonald         |
| ESC             | Opp.                        |
| 40              | Brockport                   |
| 7               | Ohio Northern27             |
| *40             | Slipperv Rock13             |
| 0               | Indiana27                   |
| * 0             | Clarion24                   |
| 33              | Lock Haven41                |
| *24             | Shippensburg14              |
| *34             | Geneva12                    |
| 16              | California <u>16</u>        |
| 194             | 203                         |
| 174             | 1970 (9-1)                  |
| C               | Coach: Bill McDonald        |
| ESC             | Opp.                        |
| *37             | Cheyney0                    |
| 24              | Slippery Rock0              |
| *31             | Indiana Univ14              |
| 10              | Clarion                     |
| *34             | Lock Haven21                |
|                 |                             |
| 35              | Shippensburg15              |
| ***             | PC Championship             |
| *14             | West Chester6               |
| -               | NAIA Nat. Semi-finals       |
| $\frac{7}{237}$ | Westminster <u>20</u>       |
| 237             | 89                          |
|                 |                             |

|                                  | And the second second  |
|----------------------------------|--|
| ~                                | 1971 (9-1)<br>oach: Bill McDonald  |
|                                  |  |
| ESC                              | Opp.   |
| 32<br>*57                        | Waynesburg10<br>Eureka (III.)0   |
| *49                              | Slipport Pool 21   |
| 29                               | Slippery Rock21<br>Indiana Univ23  |
| *24                              | Clarion17  |
| 42                               | Lock Haven   |
| *42                              | Shippensburg   |
| 19                               | Ohio Northern0   |
| 47                               | California7  |
|                                  | PC Championship  |
| 14                               | West Chester35   |
| <u>14</u><br>355                 | 155  |
|                                  | 1972 (3-5-1)   |
|                                  | oach: Bill McDonald  |
| ESC                              | Opp.   |
| *23                              | Waynesburg6  |
| 7                                | Ashland  |
| 7                                | Slippery Rock7   |
| * 7                              | Indiana U. of Pa17   |
| 9<br>*56                         | Clarion10<br>Lock Haven19  |
| * 9                              |  |
| - 9                              | Shippensburg14<br>Cortland (NY)14  |
| *40                              | California   |
| 167                              | 158  |
| 10,                              | 1973 (4-4-1)   |
| C                                | oach: Bill McDonald  |
| ESC                              | Opp.   |
| * 0                              | Fairmont0  |
| *11                              | Central Conn24   |
| 0                                | Ashland37  |
| * 3                              | Slippery Rock17  |
| 21                               | Indiana U. of Pa14   |
| *23                              | Clarion22  |
| 25<br>*38                        | Lock Haven27   |
|                                  | Shippensburg28<br>California <u>13</u>   |
| <u>47</u><br>168                 | 182  |
| 100                              | 1974 (5-2-2)   |
| C                                | oach: Bill McDonald  |
| ESC                              | Opp.   |
| 12                               |  |
|                                  | Fairmont7  |
| *21                              | Fairmont7<br>Baldwin-Wallace13   |
| 7                                | Baldwin-Wallace13<br>Slippery Rock7  |
|                                  | Baldwin-Wallace13<br>Slippery Rock7<br>Indiana25   |
| 7<br>* 7<br>21                   | Baldwin-Wallace13<br>Slippery Rock7<br>Indiana25<br>Clarion21  |
| 7<br>* 7<br>21<br>*14            | Baldwin-Wallace13<br>Slippery Rock7<br>Indiana25<br>Clarion21<br>Lock Haven0                               |
| 7<br>* 7<br>21<br>*14<br>0       | Baldwin-Wallace13<br>Slippery Rock7<br>Indiana25<br>Clarion21<br>Lock Haven0<br>Shippensburg19             |
| 7<br>* 7<br>21<br>*14<br>0<br>22 | Baldwin-Wallace13<br>Slippery Rock7<br>Indiana25<br>Clarion21<br>Lock Haven0<br>Shippensburg19<br>Kenyon21 |
| 7<br>* 7<br>21<br>*14<br>0       | Baldwin-Wallace13<br>Slippery Rock7<br>Indiana25<br>Clarion21<br>Lock Haven0<br>Shippensburg19             |

|           | 1975 (8-3)  |
|-----------|---|
| C         | oach: Bill McDonald   |
| ESC       | Opp.  |
| 21        | W.Va. Wesleyan7   |
| * 0       | Fairmont20  |
| 14        | Baldwin-Wallace35   |
| *24       | Slippery Rock19   |
| 28        | Indiana21   |
| *30       | Clarion0  |
| 52        | Lock Haven0   |
| *21       | Lock Haven  |
|           | Shippensburg16  |
| *21       | Saginaw Valley0   |
| 28        | California14  |
|           | PC Championship   |
| 20        | East Stroudsburg <u>24</u>  |
| 259       | 156   |
|           | 1976 (6-4)  |
|           | oach: Bill McDonald   |
| ESC       | Opp.  |
| 17        | Fairmont21  |
| *34       | Cortland11  |
| 53        | Frostburg13   |
| 19        | Slippery Rock24   |
| * 8       | Indiana5  |
| 25        | Clarion20   |
| *45       | Lock Haven15  |
| 24        | Shippensburg28  |
| *13       | C.W. Post   |
| *35       | California <u>7</u>   |
| 273       | 174   |
| 215       | 1977 (3-6-1)  |
| C         | oach: Bill McDonald   |
| ESC       | Opp.  |
| * 6       | Fairmont7   |
| 17        | Saginaw Valley21  |
| *19       | Saginaw valley21  |
| *25       | Frostburg0  |
| *25       | Slippery Rock13   |
|           | Indiana3  |
| * 6       | Clarion10   |
| 14        | Lock Haven20  |
| * 7       | Shippensburg17  |
| 12        | Millersville24  |
| <u>30</u> | California <u>8</u>   |
| 139       | 123   |
|           | 1978 (3-6-1)  |
|           | oach: Bill McDonald   |
| ESC       | Opp.  |
| 26        | Fairmont26  |
| *10       | Muskingum23   |
| *20       | Millersville22  |
| * 7       | Clarion42   |
| 31        | Lock Haven21  |
| *15       | Shippensburg23<br>California28  |
| 7         | California  |
|           | and the second se |

| *17                                | Slippery Rock13  |
|------------------------------------|--|
| 27                                 | Indiana21  |
| _7                                 | C.W. Post <u>28</u>  |
| 167                                | 24   |
| ~                                  | 1979 (4-6)   |
| C                                  | oach: Denny Creehan  |
| ESC                                | Opp.   |
| * 0                                | Fairmont9  |
| 28                                 | Muskingum13  |
| 6                                  | Millersville17   |
| 0                                  | Clarion  |
| * 7<br>18                          | Lock Haven   |
| *31                                | Shippensburg28<br>California7  |
| 13                                 | Slippery Rock14  |
| *13                                | Indiana9   |
| 15                                 | Westminster <u>14</u>  |
| 131                                | 148  |
| 151                                | 1980 (6-2-1)   |
| C                                  | oach: Denny Creehan  |
| ESC                                | Opp.   |
| *24                                | Westminster0   |
| *28                                | Millersville0  |
| 6                                  | Lock Haven7  |
| *22                                | Shippensburg22   |
| 17                                 | California13   |
| *0                                 | Slippery Rock15  |
| 11                                 | Indiana7   |
| 34                                 | Univ. of Buffalo10   |
| *13                                | Clarion10  |
| 155                                | 84   |
|                                    | 1981 (4-6)   |
| C                                  | oach: Denny Creehan  |
| ESC                                | Opp.   |
| 6                                  | Fairmont13   |
| *51                                | New Haven19  |
| *13                                | Lock Haven14   |
| 0                                  | Shippensburg17   |
| * 3                                | California9  |
| 12                                 | Slippery Rock39  |
| *6                                 | Indiana7   |
| *35 27                             | Univ. of Buffalo0  |
|                                    | Clarion17  |
| 25                                 |  |
| 170                                | Bloomsburg <u>9</u>  |
| 178                                | 84   |
|                                    | 84<br>1982 (9-2-0)   |
| С                                  | 84<br>1982 (9-2-0)<br>Coach: Denny Creehan   |
| C<br>ESC                           | 84<br>1982 (9-2-0)<br>Soach: Denny Creehan<br>Opp.   |
| C<br>ESC<br>*34                    | 84<br>1982 (9-2-0)<br>Coach: Denny Creehan<br>Opp.<br>Bloomsburg7  |
| C<br>ESC<br>*34<br>29              | 84<br>1982 (9-2-0)<br>Coach: Denny Creehan<br>Opp.<br>Bloomsburg7<br>New Haven0                                  |
| C<br>ESC<br>*34<br>29<br>*10       | 84<br>1982 (9-2-0)<br>Coach: Denny Creehan<br>Opp.<br>Bloomsburg7<br>New Haven0<br>Shippensburg6                 |
| C<br>ESC<br>*34<br>29<br>*10<br>58 | 84<br>1982 (9-2-0)<br>Coach: Denny Creehan<br>Opp.<br>Bloomsburg7<br>New Haven0<br>Shippensburg6<br>California20 |
| C<br>ESC<br>*34<br>29<br>*10       | 84<br>1982 (9-2-0)<br>Coach: Denny Creehan<br>Opp.<br>Bloomsburg7<br>New Haven0<br>Shippensburg6                 |

Climon Deals

### PSAC FOOTBALL RECORDS

|     | nici co.                      |           |       |       | _   |                        |           |       |       |
|-----|-------------------------------|-----------|-------|-------|-----|------------------------|-----------|-------|-------|
| CAL | REER RECORDS                  |           |       |       | 9.  | Joe Senser             | WC        | 75-78 | 2,186 |
|     | sing - Most Yards             |           |       |       | 10. | Tim Bishop             | E.ST.     | 82-85 | 2,146 |
|     | Al Niemela                    | WC        | 85-88 | 7,853 | 11. | Bob Tucker             | BLOOM     | 65-67 | 2,126 |
| 2.  | Jav DeDea                     | BLOOM     |       | 7,026 | 12. | Andre Reed             | KUTZ      | 81-84 | 2,002 |
|     | Kevin Russell                 | CAL       | 82-84 | 6,508 | -   |                        |           |       |       |
| 4.  |                               | IUP       | 83-85 | 6,454 |     | al Offense             |           | 05 00 | 7 250 |
| 5.  | Andy Baranek                  | E.ST.     | 82-84 | 5,533 | 1.  | Al Niemela             | WC        | 85-88 | 7,359 |
|     |                               | CAL       | 66-68 | 5,492 | 2.  | Kevin Russell          | CAL       | 82-84 | 7,012 |
| 6.  | Jeff Petrucci                 | E.ST.     | 67-69 | 5,197 | 3.  | Jay DeDea              | BLOOM     |       | 6,384 |
| 7.  | Bill Dukett                   |           |       |       | 4.  | Jeff Petrucci          | CAL       | 66-68 | 6,297 |
| 8.  | Blair Hrovat                  | EDIN      | 81-84 | 5,103 | 5.  | Rich Ingold            | IUP       | 83-85 | 6,145 |
| 9.  | Pat Carbol                    | CLAR      | 82-85 | 5,097 | 6.  | <b>Blair Hrovat</b>    | EDIN      | 81-84 | 6,070 |
|     | Rich Lichtel                  | BLOOM     |       | 4,953 | 7.  | Lynn Hieber            | IUP       | 72-75 | 5,793 |
| 11. | Lynn Hieber                   | IUP       | 72-75 | 4,941 | 8.  | Carmen Lex             | MILL      | 74-77 | 5,539 |
| 12. | Doug Emminger                 | CLAR      | 84-87 | 4,926 | 9.  | Bill Dukett            | E.ST.     | 67-69 | 5,302 |
| Dec | ing Most TD'S                 |           |       |       | 10. | Andy Baranek           | E.ST.     | 82-84 | 5,228 |
|     | sing - Most TD'S              | WC        | 85-88 | 73    | 11. | Ron Gaynor             | WC        | 79-82 | 5,194 |
| 1.  | Al Niemela                    |           |       | 56    | 12. | Tim Ebersole           | SHIP      | 79-82 | 5,189 |
| 2.  | Jay DeDea                     | BLOOM     |       |       | 12. | I IIII EUCISUIC        | JIII      | 19-02 | 5,105 |
| 3.  | Jeff Petrucci                 | CAL       | 66-68 | 49    | Mo  | st Overall TD'S        |           |       |       |
| 3.  | Blair Hrovat                  | EDIN      | 81-84 | 49    | 1.  | <b>Ricke Stonewall</b> | MILL      | 81-84 | 44    |
| 5.  | Rich Ingold                   | IUP       | 83-85 | 48    | 2.  | Joe Iacone             | WC        | 60-62 | 42    |
| 6.  | Bill Dukett                   | E.ST.     | 67-69 | 45    | 3.  | Ron Perkins            | WC        | 79-82 | 41    |
| 6.  | Tim Ebersole                  | SHIP      | 79-82 | 45    | 3.  | Toby Barkman           | E.ST.     | 60-63 | 41    |
| 8.  | Rich Lichtel                  | BLOOM     | 65-67 | 43    | 5.  | Al Raines              | EDIN      | 69-71 | 39    |
| 8.  | Andy Baranek                  | E.ST.     | 82-84 | 43    | 6.  | Bert Nye               | WC        | 66-68 | 38    |
| 10. | Mike Burke                    | MILL      | 71-74 | 42    |     | Larry Monsilovich      |           | 69-71 | 37    |
| 10. | Kevin Russell                 | CAL       | 82-84 | 42    | 7.  |                        |           | 66-69 | 33    |
| 12. | Jim Alcorn                    | CLAR      | 66-67 | 41    | 8.  | Dan Cox                | IUP       |       | 33    |
| 12. |                               | MAN       | 84-88 | 41    | 8.  | Don Shaver             | KUTZ      | 77-80 |       |
| 14. | Jack Harrington               | WC        | 56-58 | 40    | 8.  | Steve Girting          | IUP       | 85-88 | 33    |
| 14. | Jack Hallington               |           | 50 50 | 10    | Kic | k Scoring - Most H     | AT'S      |       |       |
| Rec | eiving - Most Rece            | ptions    |       |       | 1.  | Jim Trueman            | EDIN      | 83-86 | 138   |
| 1.  |                               | WC        | 85-88 | 175   | 2.  | John Sandstrom         | IUP       | 85-88 | 137   |
| 2.  | Perry Kemp                    | CAL       | 80-83 | 165   |     |                        | WC        | 70-73 | 118   |
| 3.  | Jeff Zubia                    | SHIP      | 80-83 | 163   | 3.  | Barry Stevenson        | SHIP      | 75-78 | 104   |
| 4.  | Joe Senser                    | WC        | 75-78 | 154   | 4.  | Jim Curley             | SR        | 73-76 | 104   |
| 5.  | Scott Benoit                  | E.ST.     | 80-83 | 149   | 5.  | Ed Kelly               |           |       |       |
| 6.  | Don Wilkinson                 | WC        | 66-68 | 148   | 6.  | Luke Hadfield          | MILL      | 86-88 | 95    |
| 7.  | Andre Reed                    | KUTZ      | 81-84 | 142   | 7.  | Bill May               | CLAR      | 77-80 | 87    |
| 8.  |                               | SHIP      | 68-70 | 141   | Kic | k Scoring - Most I     | Field Goa | ls    |       |
|     | Al Bowman<br>Terry McFetridge |           | 82-85 | 141   | 1.  | Bill May               | CLAR      | 77-80 | 49    |
| 9.  |                               |           | 73-76 | 135   | 2.  | Rich Ruszkiewic        |           | 79-82 | 43    |
|     | Howard Hackley                |           |       |       | 2.  | Jim Trueman            | EDIN      | 83-86 | 36    |
| 10. | Gary McCauley                 | CLAR      | 78-81 | 135   | 3.  | Jill Trueman           | EDIA      | 05-00 | 50    |
| Ree | ceiving - Most Yard           | is Gained | 1     |       | Kie | k Scoring Points       |           |       |       |
| 1.  | Bill Hess                     | WC        | 85-88 | 2,729 | 1.  |                        | EDIN      | 83-86 | 246   |
| 2.  | Terry McFetridge              |           | 82-85 | 2,711 | 2.  |                        | CLAR      | 77-80 |       |
| 3.  | Perry Kemp                    | CAL       | 80-83 | 2,532 | 3.  | John Sandstrom         | IUP       | 85-88 |       |
|     |                               |           | 73-76 |       |     | Rich Ruszkiewic        |           | 79-82 |       |
| 4.  | Howard Hackley                |           | 66-68 | 2,280 | 5.  |                        | SHIP      | 80-83 |       |
| 5.  | Don Wilkinson                 | WC        |       |       |     |                        | MILL      | 86-88 |       |
| 6.  | Jeff Zubia                    | SHIP      | 80-84 |       | 6.  |                        |           | 81-84 |       |
| 7.  | Wade Acker                    | SR        | 82-85 |       | 7.  | •                      | WC        |       |       |
| 8.  | Tony Trave                    | IUP       | 84-87 | 2,191 | 8.  | Joey Pingitore         | E.ST.     | 82-84 | 161   |

| 7 68 | 4 | 70 |
|------|---|----|
|      | 7 | 68 |
|      |   |    |
|      |   |    |
|      |   |    |
|      |   |    |
|      |   |    |

43

| INDIVIDUA                         | AL SEAS   | ON   |       |
|-----------------------------------|-----------|------|-------|
| <b>Rushing - Most Yards</b>       |           |      |       |
| 1. Joe Iacone                     | WC        | 1962 | 1,461 |
| 2. Joe Iacone                     | WC        | 1960 | 1,438 |
| <ol><li>Ricke Stonewall</li></ol> | MILL      | 1982 | 1,387 |
| 4. Ed O'Reilly                    | SR        | 1974 | 1,384 |
| 5. Jason Sims                     | WC        | 1987 | 1.368 |
| 6. Al Raines                      | EDIN      | 1971 | 1,358 |
| 7. Joe Speese                     | LH        | 1979 | 1,321 |
| 8. Greg Paterra                   | SR        | 1988 | 1,296 |
| 9. Don Shaver                     | KUTZ      | 1979 | 1,292 |
| 10. Chuck Sanders                 | SR        | 1984 | 1,280 |
| 11. Derrick Price                 | WC        | 1988 | 1,271 |
| 12. Ron Puhl                      | LH        | 1960 | 1,269 |
| 13. Dave Green                    | EDIN      | 1900 | 1,209 |
| 14. Mike Morucci                  | BLOOM     |      |       |
|                                   |           | 1979 | 1,221 |
| 15. Elton Brown                   | CLAR      | 1983 | 1,214 |
| Scoring - Most Overal             | I TD'S    |      |       |
| 1. Mickey Catello                 | CLAR      | 1966 | 20    |
| 2. Joe Iacone                     | WC        | 1962 | 19    |
| 2. Bert Nye                       | WC        | 1967 | 19    |
| 4. Don Shaver                     | KUTZ      | 1979 | 17    |
| 4. Larry Monsilovich              |           | 1971 | 17    |
| 6. Al Raines                      | EDIN      | 1971 | 16    |
| 6. Joe Speese                     | LH        | 1979 | 16    |
| 6. Ron Perkins                    | WC        | 1982 | 16    |
|                                   |           | 1902 | 10    |
| Kick Scoring - Most P.            |           |      |       |
| 1. Barry Stevenson                | WC        | 1971 | 52    |
| <ol><li>John Marotta</li></ol>    | WC        | 1988 | 43    |
| <ol><li>Bill Shockley</li></ol>   | WC        | 1958 | 42    |
| 3. Jim Trueman                    | EDIN      | 1984 | 42    |
| 5. John Sandstrom                 | IUP       | 1985 | 39    |
| 6. Luke Hadfield                  | MILL      | 1986 | 38    |
| 6. Jim Trueman                    | EDIN      | 1986 | 38    |
| 6. Luke Hadfield                  | MILL      | 1988 | 38    |
| 9. John Sandstrom                 | IUP       | 1986 | 37    |
|                                   |           |      |       |
| Kick Scoring - Most Fi            |           |      |       |
| 1. Bill May                       | CLAR      | 1979 | 16    |
| 2. Bill May                       | CLAR      | 1977 | 15    |
| 2. Rich Ruszkiewicz               |           | 1982 | 15    |
|                                   | CLAR      | 1980 | 13    |
| 5. Joey Pingitore                 | E.ST.     | 1983 | 12    |
| 5. Eric Wentling                  | WC        | 1984 | 12    |
| 5. Mike Augustin                  | E.ST.     | 1985 | 12    |
| Kick Scoring - Most K             | icking Po | ints |       |
| 1. Jim Trueman                    | EDIN      | 1984 | 75    |
| 2. John Marotta                   | WC        | 1988 | 73    |
| 3. Rich Ruszkiewicz               |           | 1982 | 70    |
| 3. Eric Wentling                  | WC        | 1984 | 70    |
| 5. Bill May                       | CLAR      | 1977 | 68    |
| J. Dill May                       | CLAR      | 19/1 | 00    |

### 549 yds. Edinboro vs. Waynesburg, 1971 501 yds. West Chester vs. Kutztown, 1971 Points Scored (single game) Post War 85 West Chester vs. Cheyney, 1958 76 Slippery Rock vs. Lock Haven, 1973 75 IUP vs. Northwood, 1968 74 Edinboro vs. Mercyhurst, 1983 Points Scored (by 2 teams/single game) 119 Edinboro 66 Shippensburg 53, 1986 INDIVIDUAL RECORDS Most Rushing Yards (single game) 350 Ricke Stonewall-Millersville vs. New Haven, 1982 318 Mike Kresovich-Lock Haven vs. IUP, 1981 295 Al Raines-Edinboro vs. Lock Haven, 1969 292 Doug Young-Slippery Rock vs. Clarion, 1976 Longest Field Goal Made 55 yds. Eric Wentling-West Chester vs. Bloomsburg, 1983 52 yds. Barry Brunner-Millersville vs. Bloomsburg, 1974 52 yds. Darren Weber-Edinboro vs. IUP, 1987 51 yds. Ed Kelly-Slippery Rock vs. California, 1975 Longest Kickoff Return 102 Fred Lenig-Lock Haven vs. Mansfield, 1974 101 S. Meszaros-Bloomsburg vs. Shippensburg, 1981 100 Eric Bosley-Edinboro vs. W. Liberty, 1984 100 Brent Thomas-Millersville vs. Mansfield, 1980 100 Cleveland Pratt-Edinboro vs. Lock Haven, 1987 **Longest Interception Return** 102 Jack Case-Edinboro vs. Brockport, 1962 102 Ray Kaspar-Millersville vs. Curry, 1967 101 Jim Oplinger-E. Stroudsburg vs. Cheyney, 1956

**TEAM RECORDS** 

Total Rushing Yards (single game) 559 yds. Millersville vs. Bloomsburg, 1981

## FIGHTING SCOT MEDIA OUTLETS

| NEWSPAPERS:             | a . D'            | 00 W + C + I C  | (91 4) ( (5 9201 |
|-------------------------|-------------------|---|------------------|
| Corry Evening Journal   | Sports Director   | 28 West South St.<br>Corry, Pa. 16407                         | (814) 665-8291   |
| Edinboro Independent    | Sports Director   | 109-D Erie St.<br>Edinboro, Pa. 16412                         | (814) 734-1234   |
| Erie Daily Times        | Kevin Cuneo       | 205 West 12th St.<br>Erie, Pa. 16534                          | (814) 456-8531   |
| Erie Morning News       | Jim Camp          | 205 West 12th St.<br>Erie, Pa. 16534                          | (814) 456-8531   |
| Meadville Tribune       | Craig Phillips    | 947 Federal Court<br>Meadville, Pa. 16335                     | (814) 724-6370   |
| Pittsburgh Post-Gazette | Marino Parascenzo | 50 Blvd. of the Allies<br>Pittsburgh, Pa. 15222               | (412) 263-1621   |
| Pittsburgh Press        | Ray Kienzl        | P.O. Box 566  | (412) 263-1462   |
| Sportsweek              | Pat Cuneo         | Pittsburgh, Pa. 15230<br>205 West 12th St.<br>Erie, Pa. 16534 | (814) 456-8531   |
| TELEVISION STATIONS     |                   |   |                  |
| WICU (NBC)              | Mike Ruzzi        | 3514 State St.<br>Erie, Pa. 16508                             | (814) 454-5201   |
| WJET (ABC)              | John Evans        | 8455 Waterford Pike Rd.<br>Erie, Pa. 16501                    | (814) 864-4902   |
| WSEE (CBS)              | Gary Drapcho      | 1220 Peach St.<br>Erie, Pa. 16502                             | (814) 454-5084   |
| RADIO STATIONS:         |                   |   |                  |
| K104 (WCCK)             | Andy Pressman     | 1946 West 26th St.<br>Erie, Pa. 16502                         | (814) 838-5104   |
| WEOZ                    | Sports Director   | 827 Park Avenue<br>Meadville, Pa. 16335                       | (814) 333-3747   |
| WEYZ                    | Sports Director   | 1946 West 26th St.<br>Erie, Pa. 16502                         | (814) 452-2041   |
| WLKK                    | Paul Chestnutt    | 471 Robison Rd. West<br>Erie, Pa. 16509                       | (814) 868-5355   |
| WZPR/WMGW               | Ray Horner        | Downtown Mall<br>Meadville, Pa. 16335                         | (814) 724-1111   |
| WIRE SERVICES:          |                   |   |                  |
| AP                      |                   | 717 Liberty Ave.<br>Pittsburgh, Pa. 15222                     | (412) 281-3747   |
| UPI                     |                   | 7 Wood Street<br>Pittsburgh, Pa. 15222                        | (412) 553-5300   |

# THE STATE SYSTEM OF HIGHER EDUCATION



**Chancellor James H. McCormick** 

- □ The state universities spent the first 100 years of existence training teachers for Pennsylvania's schools. The Normal School Act of 1857 established regional teacher training institutions throughout the Commonwealth. The School Code of 1911 called for the state purchase of all normal schools, and by 1921 the present configuration of 14 state-owned universities was established. The 14 normal schools evolved from state normal schools, to state teachers colleges, to state colleges. On November 12, 1982, Act 188 was signed into law establishing on July 1, 1983 the Pennsylvania State System of Higher Education. Thus, the 13 former state colleges joined with Indiana University of Pennsylvania to achieve university status. The universities have a cumulative history of 1,600 years.
- □ There are 14 universities in the State System of Higher Education with three branch campuses and the McKeever Environmental Center.
- □ The total student population among the System universities is 92,000. While 88% of students are from Pennsylvania, they represent many other states and foreign countries.
- The total university campus has over 4,000 acres in 19 Pennsylvania counties.

Buildings for classrooms, residences, administration and student support number 690.

- Collectively the 14 universities offer 225 undergraduate and 98 graduate degree programs, led by 5,000 full-time faculty members.
- □ An average 75% of undergraduate students receive some form of financial assistance to help meet costs.
- Several study abroad programs are available in System universities. System universities are part of the Pennsylvania Council for International Education.
- All the universities support life-long learning programs throughout the academic year. Many feature Elderhostel.
- Most universities have honors programs, student counseling and career planning, cooperative education, and internship programs.
- System library holdings total more than 5.1 million volumes and 3.5 million periodicals, microforms, and audio materials.
- The universities in the State System of Higher Education are fully accredited by the Middle States Association of Colleges and Secondary Schools, the National Council for Accreditation of Teacher Education, and several appropriate national professional organizations.
- □ Last year, the System awarded 15,128 degrees, over 40% in arts and sciences, 25% in education, 24% in business, and 8% in health-related fields.
- System graduates living in the Commonwealth number over 240,000.



# **1989 SCHEDULE**



| September | 9  | Sat. | at Liberty University (1:40 p.m.)       |
|-----------|----|------|---|
| September | 16 | Sat. | UNIV. OF NEW HAVEN (1:00 p.m.)          |
| September | 23 | Sat. | IUP (1:00 p.m.)                         |
| September | 30 | Sat. | KUTZTOWN (2:00 p.m.)<br>(Homecoming)    |
| October   | 7  | Sat. | at Clarion University (2:00 p.m.)       |
| October   | 14 | Sat. | LOCK HAVEN UNIV. (1:00 p.m.)            |
| October   | 21 | Sat. | at Shippensburg University (1:00 p.m.)  |
| October   | 28 | Sat. | CALIFORNIA UNIV. (1:00 p.m.)            |
| November  | 4  | Sat. | at Slippery Rock University (1:30 p.m.) |
| November  | 11 | Sat. | at Youngstown State Univ. (1:00 p.m.)   |