
# EDINBORO UNIVERSITY 1988 FOOTBALL




## ATHLETIC DIRECTORY

NAME	POSITION	PHONE
Baumgartner, Bruce	Assistant Wrestling Coach	732-2853
	Assistant Football Coach	
Conley, Glen	Women's Volleyball Coach	732-2584
	Head Wrestling Coach	
Dunn, Paul	Assistant Football Coach	732-2568/2749
Eshelman, Carla	Athletic Secretary	732-2776/2778
Gierlak, Dan	Assistant Football Coach/Softball Coach	732-2568/2749
Hollman, Tom	Head Football Coach	732-2568/2749
	Sports Information Director	
	Associate Athletic Director	
	Athletic Director	
	Assistant Football Coach	
Radovich, John		
	Assistant Women's Basketball Coach	732-2876
Roberts, George	Director of Sports Medicine	732-2473
	Head Men's Basketball Coach	
	Assistant Men's Basketball Coach	
	Head Swimming Coach*	
	Head Women's Basketball Coach	
	Assistant to the Athletic Director	
	Head Tennis Coach*	
	Head Cross Country and Track Coach*	
*Denotes Men's and Women's		



EDINBORO UNIVERSITY'S 1988 FOOTBALL CHEERLEADERS: (L-R), Sue Kast, Kelly Miller, Sandy Schau, Kathy Wells, Vicki McGinty, Stefanie Portugallo, Michelle Siwiecki, Michele McClelland, Rene Prendergast, Dawn Sylvester, Angela Christy, and Laura Slagle (captain).



# EDINBORO UNIVERSITY

# of Pennsylvania

A Member of the State System of Higher Education

# 1988 FOOTBALL GUIDE

#### MEMO TO THE MEDIA

Edinboro University's 1988 football guide has been designed to assist members of the media in the coverage of Fighting Scot football. Press releases, photographs and statistics will be made available for your use throughout the season. Pre-game football material (rosters, starters, statistics and records) will be available in the press box, and play-by-play, halftime and final statistics will be provided for each home game. If additional information is desired, please contact the Sports Information Office, Todd V. Jay, director, Edinboro University, Edinboro, Pa. 16444. Office phone (814) 732-2811, Press box phone (814) 732-2749.

#### **FOLLOW THE FIGHTING SCOTS**


Guide Editor: Todd V. Jay Photo Credits: Mark Dalena, Bill Mitchell

FOLLOW FIGHTING SCOT FOOTBALL ON WFSE RADIO, 3000 WATTS 88.9 - THE RADIO VOICE OF EDINBORO UNIVERSITY.

Edinboro University is committed to affirmative action for all persons in its educational programs, activities and employment practices. Please direct equal opportunity inquiries to the Affirmative Action Officer, Edinboro University.

FLIP TO IT FAST	
MEET THE SCOTS	
Athletic Directory	.Inside Front
History	2
President Foster Diebold	3
Athletic Director Jim McDo	nald4
Head Coach Tom Hollman.	5
Assistant Coaches	6-7
Athletic Staff	8-9
A Look at the 1988 Season	10-11
Scouting the Scots	11
Team Roster	12-13
Player Profiles	14-18
THE CHALLENGERS	
1988 Opponents	20-24
THE PAST	
1987 in Review	26.28
1987 Individual and Team S	tate 20-30
Previous Games Against Fo	
Records, Points and Percent	
Checking the Records	34.36
Scots Against Their Oppone	nts 37
All-Time Scores	38_40
Coaches and Their Records.	40
Pennsylvania Conference	41
PSAC Football Records	42.43
Media Outlets	
State System of Higher	
State System of Higher Education	Inside Back

## **EDINBORO UNIVERSITY**




After 125 years of service to the tri-state area, Edinboro experienced its most significant change in history on July 1, 1983, when the College became Edinboro University of Pennsylvania. Founded as a private academy in 1857, Edinboro University has continued its surge to the forefront as one of the leading educational institutions in western Pennsylvania. Situated on a sprawling 585-acre campus in the scenic resort community of Edinboro, the University is within 100 miles of the educational and cultural centers of Buffalo, Cleveland, and Pittsburgh. It is just 15 miles south of Erie, the third largest city in Pennsylvania, and easily accessible from all directions by interstates 79, 80 and 90.

Edinboro has the distinction of being the second normal school established in Pennsylvania and the 12th in the United States. It has grown to more than forty buildings including the 400,000 volume Baron-Forness Library, a modern seven-story structure which serves as a focal point for the spacious campus. Nearly 6,500 students representing almost every county in the Commonwealth, as well as numerous states and foreign countries attend Edinboro. Its tradition of educational service and research is matched by a distinguished faculty, more than two-thirds of whom have earned doctoral degrees.

The University now offers more than 100 undergraduate, graduate, and associate degree programs, a diversity unmatched by any other college or university in northwestern Pennsylvania. While seeking to meet the educational needs of its region from both a professional and cultural standpoint, Edinboro now makes contributions in the fields of education. government, environmental improvement, urban and rural problems, crime prevention, and service to business and industry. Recent program developments include those in the high-demand areas of allied health, business administration, communication, computer technology, nursing, and various pre-professional offerings such as law, dentistry, medicine, pharmacy and veterinary science. Numerous student internships provide additional examples of the University's efforts to create a close working relationship with the people it serves while, at the same time, offering students intellectual and career opportunities.

Edinboro has initiated the University Honors Program to provide challenging and enriched learning experiences for academically gifted students. Undergraduate students are encouraged to strive for academic excellence both in their major fields and in other disciplines. Honors students pursue studies that are greater in depth and scope than those required of other undergraduates.

## PRESIDENT FOSTER F. DIEBOLD



Foster F. Diebold

Since his appointment as president of Edinboro University of Pennsylvania on August 1, 1979, Foster F. Diebold has initiated a wide variety of policies and programs designed to complement his desire for an increased level of excellence and quality in higher education.

Noted for his extensive experience in the field of education management, President Diebold previously served as president of the University of Alaska Statewide System. His principal fields of professional interest include ethical issues in higher education, higher education management, budget development and fiscal control, legislative affairs, personnel management and collective bargaining, and international education.

A native of Orange, New Jersey, President Diebold served as president of the University of Alaska from 1977 to 1979. Prior to that, he was executive secretary to the Board of Regents and special assistant to the president of the University of Alaska Statewide System. From 1969 to 1976, he was director of the Division of College Development and Planning at Kean

College in New Jersey; and from 1965 to 1969, he was assistant superintendent of the Neptune Township Public Schools in New Jersey.

A graduate of Monmouth College, President Diebold holds a bachelor of science in education and a master of arts in educational administration from Seton Hall University. He has met course requirements for his doctorate in education at Rutgers University and is currently enrolled in the Ph.D. program in higher education at the University of Pittsburgh.


As vice-chairperson of the American Association of State Colleges and Universities' Committee on Governance, President Diebold has initiated the development of a Code of Ethics Statement for university presidents represented by the American Association of State Colleges and Universities. He has positioned himself to become a contemporary expert in the field of higher education ethics and is frequently called upon to lecture on this subject.

President Diebold also serves as chairperson of the Advancement Committee of the Chancellor's Executive Council (State System of Higher Education). He is a member of the Western Pennsylvania Education Council and the International Association of University Presidents.

Active in the community, the President, among other activities, serves on the Board of Directors of the United Way of Erie County, the Board of Corporators of the St. Vincent Foundation for Health and Human Services, and the Advisory Board of the McMannis Educational Trust Fund. President Diebold is also a member of the Hamot Medical Center Board of Corporators, the Pittsburgh Plate Glass Corporation Scholarship Review Committee, and the Marine Bank Advisory Board.

President Diebold resides in Edinboro with his wife, Patricia, and daughters, Jessica and Stacey.

## ATHLETIC DIRECTOR JIM McDONALD



Jim McDonald

Edinboro University's athletic program was placed under the talented and aggressive leagership of Jim McDonald in July of 1981. Increased emphasis on fund raising to provide a sound scholarship foundation has become his top priority while numerous changes and innovations have also keyed the Scots' athletic program under his direction.

Through his efforts more than 2.6 million dollars has been raised during the past five years. The funds generated by the energetic athletic director's efforts will be used to assist Edinboro's men and women athletes who compete in the Scots fifteen intercollegiate sports.

In addition to maintaining Edinboro's respected winning tradition in intercollegiate athletics, the former health and physical education professor has vastly expanded the University's summer activities.

Forty-four camps were sponsored by the Fighting Scots Booster Club this past summer on the University's campus. Sox Harrison Stadium is the site of the Cleveland Browns vs. the Buffalo Bills annual rookie scrimmage, which has been a yearly mid-summer highlight.

The personable athletic director also introduced Edinboro's Hall of Fame program which has evolved into an annual year-ending event to honor present and past athletes.

McDonald has been at Edinboro since 1962 and for 12 years served as the Fighting Scot basketball coach (1962-1975) and never experienced a losing season while his teams compiled an impressive 181 wins against only 89 losses. During that span, his cagers won four Western Division Pennsylvania Conference crowns, the PC state championship and two District 18 titles that netted trips to the NAIA National Tournament. His teams set 27 University records and made 19 post-season appearances while four of his players were named All-Americans.

Prior to accepting his position at Edinboro, McDonald served as assistant basketball coach in Erie, Pa. He is a 1956 graduate of Bridgeport High School in his home town of Bridgeport, West Virginia.

In 1960 he received a degree in chemistry and physical education from West Virginia Wesleyan College and he also holds a master's degree in health from the University of Buffalo.

As an undergraduate, he set nine school records at Wesleyan and was twice voted both AP and UPI basketball All-American. In 1960, he was the second leading scorer in the United States, averaging slightly over 33 points a game, and led his team to the national basketball tournament in Kansas City, Missouri. He was named to the NAIA's All-Tournament Team in 1959 and 1960.

In 1966, McDonald was selected Area Eight Coach of the Year by the eastern seaboard coaches and that same year was honored as one of the top ten finalists in the Coach of the Year national poll. McDonald's honors also include selection to the West Virginia All-Time College Basketball Team and membership in the West Virginia Sports Hall of Fame.

As a resident of Edinboro, McDonald has a record of extensive community involvement. He was Little League Baseball director for four years and also held a four-year post as a member of the General McLane School Board. He and his wife, Mary Lou, have three sons Mark, Mike and Matthew.

## **HEAD COACH TOM HOLLMAN**



Tom Hollman

In January, Edinboro University hired Tom Hollman, Athens, Ohio, as its eleventh head football coach in the school's history. Hollman comes to Edinboro from Ohio University, where he was the defensive coordinator for the past three seasons.

"I am very excited to be here, " Hollman commented. "I have been very impressed with the people I have come in contact with here at Edinboro University. I am looking forward to having the opportunity to run a solid football program."

"As a coach, I have been fortunate to coach at many different levels, from high school to Division I. The Division II level here at Edinboro is very appealing to me in relation to my career goals. It is a great feeling to be a head coach at this level."

"I feel one of the most important things about football on the Division II level is to make it fun for the players involved. My initial goal for this team is to make football an enjoyable environment for the team and coaching staff," Hollman added.

Hollman's educational background begins with a high school diploma from Memorial High School in St. Mary's, Ohio, followed by his undergraduate degree in education from Ohio Northern University in 1968. Three years later Hollman received his master of science degree in education from Xavier University in Cincinnati, Ohio.

While at Ohio Northern, Hollman was a three-year starter for the football team and a two-way performer as a defensive back and offensive end during his junior and senior years. He holds the school record with 13 career interceptions and earned All-American and All-District honors during the 1966 and 1967 seasons. Hollman also lettered in baseball for three years during his stay at Ohio Northern.

A chronological look at Hollman's coaching career begins in 1968 as an assistant coach at Sidney High School in Sidney, Ohio. From there, Hollman moved on to Greenville High School in Ohio where he became head coach from 1971-73. His Greenville squads posted an impressive 26-2-2 mark during his three-year stay.

Hollman then moved on to Fremont Ross High School as head coach for the 1974 and 1975 seasons, where his squad recorded 15 wins against three setbacks and two ties. Fremont was the Buckeye Conference champs in '74, unbeaten at 9-0-1.

In '76, Hollman moved on to the collegiate ranks where he was the defensive coordinator for his alma mater at Ohio Northern University.

The following year, Hollman accepted the head coach position at Wooster College (OH) and guided his squad to the best four-year record in the school's history (24-11-1).

In 1981, Hollman took an assistant coaching spot with Ball State University which he held through the '84 campaign. Then, beginning in 1985 Hollman held the defensive coordinator position at Ohio University.

Looking ahead to the 1988 football campaign, the Scots will return a wealth of talent at the skill positions, hoping to improve on their 3-8 slate of a year ago.

"It has been a very comfortable transition for me," Hollman added. "I have found the community to be supportive and the administration is giving me every opportunity to be successful here at Edinboro," he concluded.

## **ASSISTANT COACHES**



EDINBORO UNIVERSITY'S 1988 FOOTBALL COACHING STAFF: (L-R) Head Coach Tom Hollman, Gene Smith, Scott Browning, Mark Niswonger, Dan Gierlak, and Paul Dunn.

#### SCOTT BROWNING - Secondary

Moving to the defensive side of the ball, from the offensive backfield, Scott brings a wealth of coaching experience in his third year at the Boro.

Scott came to Edinboro from Ohio State University, where he coached receivers and runningbacks including Keith Byers. Prior to his start at OSU, Browning coached at Worthington and Dayton-Fairview High Schools in Ohio, from 1979-81. Then, as a graduate assistant, he coached the defensive secondary at New Mexico State in 1982.

In 1983, he mentored the receivers at Idaho State University which advanced to the Division I-AA playoffs.

Browning earned a master's degree in education administration from New Mexico State in 1983, and a BS in education from Ohio State in 1981. Earlier, before transferring to OSU, Scott attended Capital University where he played football for one season. Browning was a four-year letterman in four sports at Loudenville High School (OH) prior to his collegiate days. He is single and resides in Edinboro.

#### PAUL DUNN - Offensive Line

In his third year as offensive line coach for the Fighting Scots is Paul Dunn. He was a three-year starter at guard at the University of Pittsburgh, and an assistant coach at both Pitt and Penn State University before coming to the 'Boro. Dunn brings extensive knowledge to the Scot coaching staff.

Highly respected as a master of the offensive interior, Dunn has molded a solid line for the Fighting Scots. Upon graduation from Pitt in 1983 with a BS in administration of justice, Dunn served as a graduate assistant line coach at Pittsburgh (83-84) and Penn State (84-86).

Dunn, this past summer, headed the 1988 All-Pro Football camp here at the University. He slated such talents as Dan Marino, quarterback of the Miami Dolphins; Jimbo Covert, offensive tackle of the Chicago Bears and Russ Grimm, offensive guard of the World Champion Washington Redskins. Dunn's relationship with these three All-Pros goes back to their playing days at Pitt.

The Prospect, Pa., native is married to the former Melody Eckles and they have a two-year old daughter Katie.

#### **DAN GIERLAK - Runningbacks**

Dan Gierlak enters his second season as a full-time coach with his responsibilities concerning the runningbacks. Recently, Gierlak was also appointed the head women's softball coach here at Edinboro.

Gierlak came to the 'Boro from Thiel College (Pa.) where he coached the defensive secondary for the 1984 season. Dan, a starter and three-year letterwinner for the Plaid in the secondary, moved on to the semi-pro ranks with the Chicago Cowboys. During his short stint with the Cowboys, Gierlak's squad gained national championship honors in 1984 and runner up nationally in the 1985 season. Gierlak brings both playing and coaching experience to the staff, giving the Scot players an added plus on the offensive side of the ball.

Originally from Buffalo, New York, Dan graduated from Edinboro with a degree in secondary education. He is single and resides in Edinboro.

# MARK NISWONGER - Defensive Coordinator/Linebackers

Mark Niswonger, a veteran of the coaching ranks for 15 years, begins his initial season with the Plaid as defensive coordinator and linebacker coach. Former understudy of head coach Tom Hollman at Findley College (OH), Mark brings extensive experience both on and off the field to the Scot coaching staff.

His coaching stint began back while attending Findley when he was the head scout for Arlington High School. The next two seasons, Niswonger was the defensive coordinator at West Carrollton High School (OH) where his squad posted an impressive 17-1-2 slate. During his stay there, he also helped coach the offensive line and aided in the scheme of the team's offensive structure.

Following his first high school coaching days, he then returned to graduate school at Ball State University where he helped with the tight ends and offensive linemen.

From 1981-84, Niswonger was the head coach at Franklin City Schools and was named "coach of the year" in 1982 when his squad won its first league championship in 18 years. He then moved on to the collegiate ranks in 1984 at Manchester College as defensive coordinator and then back to his alma mater from 85-87 as their secondary coach.

Niswonger's education includes an undergraduate degree in physical education from Findley and a MA in physical education from Ball State. Mark is single and resides in Edinboro.

# JOE MANCUSO AND DAVE HIGHAM - Student Coaches

A pair of former Fighting Scot gridders will join the coaching staff for the 1988 season.

Mancuso will enter his third season as a student coach after a severe shoulder injury sidelined him three years ago. He was a two-year letterman for the Scots before the injury, playing fullback and on special teams. Joe began his coaching career two years ago tutoring the wide receivers, then was given extended responsibilities last season, overseeing the special teams. For the 1988 campaign, he will coach the tight ends. Mancuso came to the Boro from Connellsville High School where he lettered three years in football and basketball. He is currently working on his degree in secondary education and social studies.

Higham, an outstanding offensive lineman for the Fighting Scots, begins his first season in helping with the squad. Currently a graduate assistant in the Athletic Department, Higham is working towards a master's degree in secondary administration. He recently completed his requirements for a BS in health and physical education.

Higham will begin his coaching career this season with the Scots helping with the defensive line.

As a collegiate, Dave started three seasons for the Plaid, gaining many post season honors along the way. "Higs" came to the 'Boro from Hubbard High School (OH) where he received three letters in football, three in track and four in wrestling.

## ATHLETIC STAFF



Dr. Kathleen Lipkovich Associate Athletic Director

Dr. Kathleen Lipkovich was named Edinboro's first associate athletic director at the outset of the 1981 school year to help administer both the men's and women's athletic program.

Originally from Youngstown, Ohio, Dr. Lipkovich has had teaching and coaching experience at West Virginia University, Central Connecticut State College, and Trinity College. The Ohio native, who graduated from Chaney High School, began her teaching and coaching career in 1972 with the Howland School District in Howland, Ohio, and then held a similar position from 1972 through 1975 at McDonald High School in McDonald, Ohio.

The 1972 Youngstown State graduate received her M.S. degree in 1975 from West Virginia University and was awarded a doctorate from that same institution in 1977 after majoring in educational administration prior to her arrival at Edinboro.

Harold
"Hal"
Umbarger
Assistant to
the
Athletic
Director



Harold "Hal" Umbarger joined Edinboro University's athletic staff five years ago as

assistant to the athletic director. He brings a wealth of talent and experience to the administrative level of the athletic program and plays a vital role in overseeing the academic progress of student athletics as well as coordinating the on-going functions of the athletic director's office and the summer programs which involve the department. The West Newton, Pa., native is a 1954 Slippery Rock University graduate and also owns a master's degree from Penn State. After a three-year stint with the U.S. Army Security Agency in Europe, he coached basketball and baseball at Moshannon Valley (Pa.) High School before accepting a guidance position in the West York Area School District in 1961. He became a member of Edinboro's admissions office a year later and in 1967 was named director of admissions.



Todd V.
Jay
Sports
Information
and
Promotions
Director

Todd Jay begins his fourth year of publicizing Edinboro University's athletic program and assisting in sports promotion for the Fighting Scots. A graduate of Clarion University of Pennsylvania, Todd received a bachelor of science in education in 1982 and a master of science in communications in May of 1985. The New Castle native served as assistant to the sports information director at Clarion.

Since joining the staff, Jay has promoted 15 intercollegiate sports, hosted a weekly television show, and assisted in overall sports promotion. He received an award from the Amateur Wrestling News for his publications for the USA-Cuba wrestling meet.

A three-year letterwinner in baseball at Clarion, Jay served as news-sports reporter for the New Castle News, while also serving as assistant basketball coach for Neshannock High School during his teaching stay in New Castle.

The voice of the Fighting Scots for home football games, Todd resides in Edinboro.

George Roberts Director of Sports Medicine



George M. Roberts of Titusville, Pa., is beginning his fourth year as director of sports medicine at Edinboro University.

A 1972 graduate of Titusville High School, Roberts received a bachelor of science from Edinboro in 1976. He completed the NATA (National Athletic Trainers Association) curriculum at West Chester University and earned a master of education degree from Slippery Rock University.

In his most recent position, the newest addition to the Fighting Scot athletic staff was employed as athletic trainer at Hamot Medical Center in Erie, Pa. He served as student trainer during his college career and from 1976 to 1984, Roberts was a teacher, trainer, and assistant football coach at Titusville High School.

Since 1980, Roberts has spent much of his time as a trainer for the National Sports Festivals (III, IV, and V), for the World University Games in Edmonton, Alberta, and for the United States Olympic Team during the 1984 Summer Olympics in Los Angeles.

Roberts is a member of the National Athletic Trainers Society, the National Education Association, and the Pennsylvania State Education Association.

George and his wife, Penny, have a six-year-old daughter, Kristin.



Four-tier taping bench: training room facility in McComb Fieldhouse

## A LOOK AT THE 1988 SEASON

The scenario is a familiar one for the Edinboro University football team approaching the 1988 season.

A new coach, new offensive and defensive systems, and a squad dominated by underclassmen will make a run at the Western Division title of the rugged Pennsylvania State Athletic Conference.

A stiff challenge is ahead for first-year head coach Tom Hollman and his Fighting Scot squad, but do not count them out. A host of skill people return on the offensive side of the ball and the defense has added key personnel to try and fill the holes.

"I understood the challenge when I took the head coaching position." Hollman said. "This is an institution that has a winning tradition in all sports and football has been very successful. As for the '88 season, I feel that we had an excellent spring session with a fine group of athletes and young men. We accomplished what we had to, to prepare us for the fall schedule.

"We play a strong non-conference schedule that should prepare us well for the league play," Hollman added. "The coaching staff, players and I, are well aware of what lies ahead for Edinboro football. Traditionally this program has been a winner and that is where we plan on keeping it."

The 1988 schedule is solid for the Scots, with early tests coming from NCAA Division I-AA opponent Liberty University (VA) in the home opener September 3, followed by a visit from Saginaw Valley State University (MI) on September 10 for Parents' Day.

The Scots will then travel to New Haven (CT) before opening conference play against PSAC champ IUP in Indiana on the 24th. Kutztown will then follow to conclude their non-league play, before the Plaid plays five consecutive conference games to conclude their 10-game slate. Clarion (homecoming), at Lock Haven, Shippensburg, at California and home against Slippery Rock dot the '88 schedule.

#### **OFFENSE: SKILL POSITIONS**

The Scots will be solid at quarterback with the constant development of junior signal-caller Jim Ross and sophomore Hal Galupi. Ross broke school records in attempts and yards passing, while Galupi gained valuable experience down the stretch of the '87 season and will likely push Ross for the top spot.

Ross connected on 147-of-276 passes last season for 1,903 yards and 12 touchdowns. He threw for over 173 yards per game and tossed 13 interceptions in the Scots 11-game schedule. Galupi played in just two games, completing over 50% of his passes for 145 yards and one score.

At runningback, the Scots could be considered one of the best in the league. First-team All-PSAC back Elbert Cole returns for his junior year, and should be better than ever. Cole rushed for 635 yards on 140 attempts last season, with eight touchdowns and a 4.5 yard percarry mark. He was also the teams' leading pass receiver, grabbing 24 receptions for 251 yards and a score. The Plaid will obviously rely on Cole a great deal in '88.

Looking to take some of the heat off of Cole will be speedster Chris Conway. The Oil City, PA, sprinter is a game-breaker, evidence of his totals in limited action last year. In just nine games, behind Cole and now-graduated Floyd Faulkner, Conway rushed for 185 yards on 45 attempts and one score, while also caught 14 passes for 140 more and two touchdowns.

The Plaid will also have great skill at the wide out positions. Seniors John Toomer and Cleveland Pratt return for their final season. Toomer averaged 16.5 yards per catch last season with three touchdowns, while Pratt caught 20 passes for 245 yards and one score. Pratt, the PSAC champion in the 100 meter dash, will also return kickoffs for the squad. In '87, Pratt was the fifth in the country in kickoff returns, averaging 26.9 ypr on 26 returns, including a 100-yard score against Lock Haven.

#### **OFFENSIVE LINE**

The Plaid will have to make improvement here if they are going to contend for the title. The Scots ran for just 123.2 yards per game last season, a total much lower than normal for the run-oriented squad. All-conference selection Mark Courtney will return at tackle to anchor the front, as will center Joe Brooks, guard Dean Gallagher and tackle Ron Hainsey. A year of playing together will likely help this group. Tightend Brian Ferguson (11 catches for 164 yards, 1 TD) will also return up front, Ferguson

and Randy McIlwain will hold down the TE spot.

#### KICKING GAME: PLACEKICKING

Sophomore Darren Weber, from nearby Erie, PA, will likely win the honors here. His 52-yard field goal last year against IUP is a school-record and is tied for second on the all-time PSAC list. For the year, Weber connected on 7-of-14 FG tries and 25-of-26 extra points for a 46 point total, second best on the squad in '87.

#### DEFENSE: DEFENSIVE LINE

The Scots will have to find the personnel up front to contain the running game. Last season the Plaid surrendered too many yards on the ground to contend. Second team All-PSAC selection Mark Jozefov will return at tackle to anchor the interior. Jozefov recorded 69 tackles last season as a freshman and led the squad in tackles for loss with nine. Defensive end Bill Clark, recovering from ankle surgery in the off season, will also return to the front. Clark tallied 68 stops in '87.

DE Kurt Schmidhamer, who played in just seven games last year as a frosh, could be the Scots' force up front this season. He recorded 33 stops and recovered a fumble in his limited action last season.

#### LINEBACKERS

Could be the strong point for the Scots' defense in '88 with the return of second team All-Conference performer Al Donahue. As a freshman last season Donahue was outstanding for the Scot defense. He led the squad with 150 tackles, including 79 solo stops. He had a pair of interceptions, two sacks, seven tackles for loss, a fumble recovery and five passes broken up to his credit. The Scot defensive plan may be to move Donahue to the outside linebacking spot.

OLB John Williams, who has been in the Scot lineup since his freshman year, will also return to the LB crew. Williams registered 66 tackles in '87, including a pair of sacks. He also was credited with one interception, four passes broken up and one fumble caused.

The Scot coaching staff recruited this position very heavily for the upcoming season and should likely field another quality freshman to fill the void. Veteran Larry Wanat, 14 stops in five games, will also contend for the final linebacking spot.

#### SECONDARY

A major loss to the Plaid defense last season was the loss of safety Mike Willis, when he went down with injury against Slippery Rock. The Scot defense gave up an average of just ten points per game with Willis in the lineup last season, as compared to 31.6 ppg with him on the bench. A junior this season, Willis was tabbed first-team All-PSAC in '86.

Seniors Mikel Green (42 tackles) and Claude Webb (18 tackles and two interceptions) will also return to the defensive secondary. If there is a veteran area on the Fighting Scot squad it is the secondary.

#### KICKING GAME: PUNTING

The Scots will have to replace first team All-PSAC punter Mike Raynard who has transfered. The position remains wide open as the Scots enter the 1988 camp in August.

## **Scouting the Scots**

Name: Edinboro University of Pa. (1857) Location: Edinboro, Pa. 16444

President: Foster F. Diebold (Aug. 1979)

Enrollment: 6,400 Colors: Red and White

Conference: Permsylvania State Athletic

Affiliations: NCAA Division II Stadium: Sox Harrison (4.500)

Athletic Director: James K. McDonald

Athletic Dept. Phone: 814-732-2776/2778 Sports Information Director: Todd V Jay Sports Information Phone: 814-732-2811

Head Coach: Tom Hollman (Ohio Northern 1968)

Seasons, Overall Record: First

Press Box Phone: 814-732-2749 Team Trainer: George Roberts

1987 Record: 3-8, Conference: 1-5

Assistant Coaches: Scott Browning, Paul

Dunn, Dan Gierlak, Mark Niswonger 1988 Team Captains: TBA

Lettermen Returning, Lost: 33/8

Starters Returning: 16

Team Strengths: Running Backs, Wide

Receiver

Team Question Marks: Linebackers,

Defensive Line

Basic Offense: Pro-Set Basic Defense: 4-4

# 1988 VETERAN ROSTER

NAME	YR	POS	HT	WT	HOMETOWN/HIGH SCHOOL
Benham, Jason	So.	QB	6-0	180	Rochester, NY/Greece Olympia
Brooks, Joe	Jr.	ОC	6-1	240	Youngstown, OH/Austintown Fitch
Brownrigg, Rob	Sr.	OL	6-3	235	Crystal Beach, ONT/Fort Erie
Clark, Bill	Sr.	DL	6-0	230	Cleveland, OH/South
Cole, Elbert	Jr.	RB	5.9	175	Rochester, NY/Charlotte
Conrad, Chip	Jr.	DL	6-3	240	Altoona, PA/Bishop Guilfoyle
Conway, Chris	Jr.	RB	5-9	180	Franklin, PA/Oil City
Courtney, Mark	Sr.	OT	6-3	230	Salem, OH/United Local
Donahue, Al	So.	LB	6-1	200	Bellaire, OH/St. John Central Catho
Ferguson, Brian	Sr.	TE	6-4	210	Bethel Park, PA/Bethel Park
Gallagher, Dean	Jr.	OL	6-3	230	Kenmore, NY/Kenmore West
Galupi, Hal	So.	QB	6-1	185	Ambridge, PA/Ambridge
Glunt, Gary	Sr.	DL	6-0	210	Irwin, PA/Penn Trafford
Green, Mikel	Sr.	DB	5-8	175	Citra, FL/North Marion
Hainsey, Ron	Sr.	OL	6-4	260	Pittsburgh, PA/Swissvale
Jacobs, Jeff	Fr.	OL	6-4	240	Connellsville, PA/Connellsville
Jones, Nate	So.	FB	5-10	190	Youngstown, OH/Ursuline
Jozefov, Mark	So.	DL	6-1	240	Lakewood, OH/Lakewood
Meholick, Dave	Jr.	LB	6-2	200	Sykesville, PA/DuBois
Miller, Matt	Jr.	DL	6-0	235	Oil City, PA/Oil City
McIlwain, Randy	Jr.	TE	6-2	215	Canton, OH/Canton Timken
McNally, Bill	Jr.	DB	5-10	190	Pittsburgh, PA/Springdale
Pratt, Cleveland	Sr.	WR	5-7	165	Miami, FL/North Miami Beach
Ross, Jim	Jr.	QB	6-1	180	Euclid, OH/Euclid
Schmidhamer, Kurt	So.	DL	6-3	225	Altoona, PA/Bishop Guilfoyle
Toomer, John	Sr.	WR	5-9	150	Youngstown, OH/East
Wanat, Larry	So.	LB	6-0	200	Lancaster, NY/Lancaster
Webb, Claude	Sr.	DB	5-10	160	Bedford Hts., OH/Bedford
Weber, Darren	So.	PK	5-10	170	Erie, PA/McDowell
Williams, John	Jr.	LB	6-0	200	Cleveland, OH/Shaw
Willis, Mike	Jr.	DB	6-0	180	Maitland, FL/Orlando Edgewater

# 1988 FRESHMAN ROSTER

NAME	POS	НТ	WT	HOMETOWN/HIGH SCHOOL
Alberts, Craig	DB	6-0	170	Freedom, PA/Freedom
Altsman, Bryan	DB/OB	6-1	195	Fombell, PA/Riverside
Anderson, Mark	RB/DB	5-10	175	Orchard Park, NY/Orchard Park
Apple, Bruce	OB	6-1	180	Medina, OH/Medina
Baloga, Steve	Ř	5-9	155	Burgettstown, PA/Weirton Madonna
Bass, Christopher	OG	6-0	245	Dayton, OH/Meadowdale
Begovic, Ivan	OT	6-2	255	Wickliffe, OH/Lake Catholic
Bonetti, Clinton	OG	6-2	235	Butler, PA/Butler Area
Burri, Jeff	WR	5-10	160	Philps, NY/Midlakes
Castellarin, Gregg	DE	6-2	210	University Heights/Walsh Jesui

Christian, Todd	DL	6-1	210	Steubenville, OH/Steubenville
Clare, Steve	FB	6-0	201	Lockport, NY/Starpoint Central
Clifford, Tom	LB	5-10	180	Willoughby Hills, OH/South
Cook, Chris	TE	6-5	215	Washington, PA/Washington
Dudowski, Tony	FB	5-10	195	Newark, NY/Newark
Edwards, Mike	LB	6-1	202	Caledonia, NY/Caledonia-Mumford
Ferguson, James	DB	6-0	175	Barberton, OH/Barberton
Gilbert, Andrew	DL	6-1	205	DuBois, PA/DuBois
Hall, Duane	WR	5-8	155	Cheektowaga, NY/Maryvale High
Harmon, Jason	LB	6-2	200	Gahanna, OH/Gahanna Lincoln
Hibbert, Drew	LB	6-0	205	Clewiston, FL/Clewiston High
Hicks, Derrick	LB	6-0	225	Detroit, MI/Chadsey
Isaacson, Brian	FB	5-6	195	Wayne, NJ/Wayne Hills
Kasper, Robert	QB	6-1	180	Orlando, FL/Wm. R. Boone
Koehle, Matt	Ρ̈́Β	6-0	205	Altoona, PA/Bishop Guilfoyle
MacSwan, Jon	R	5-11	190	Sanborn, NY/Niagara Wheatfield
McCoy, Glen	LB	6-1	215	Jamestown, NY/Jamestown
McKnight, Shawn	OL/DL	6-4	225	Reading, PA/Central
Mears, Mike	E/P	6-2	190	Niles, OH/Niles
Messura, John	DL	6-2	260	Rochester, NY/Aquinas Institute
Nettles, Jeff	LB	6-1	215	Cleveland, OH/East Tech
Nelson, Travis	RB	6-1	180	Conewango Valley, OH/Pine Valley
Nichols, Scott	OL	6-4	230	Conneaut, OH/Conneaut
O'Connor, Terry	WR	5-11	160	Erie, PA/Harborcreek
Pickett, Delvin	DL	6-2	210	Akron, OH/Garfield
Quick, Chris	DL	6-3	200	Hamburg, NY/Frontier Central
Reifsnyder, Bryan	DB	6-0	180	N. Canton, OH/St. Thomas Aquinas
Rinaldo, Jason	C	6-0	225	Steubenville, OH/Steubenville
Rose, Curtis	OL	6-3	235	Logan, OH/Logan
Rounds, Chuck	TE	6-2	218	Williamsville, NY/Williamsville South
Shields, Darren	LB	6-2	205	Washington, PA/Trinity
Sims, Chris	QB	5-11	175	Bethel Park, PA/Bethel Park
Skretny, Tony	FB	6-1	215	W. Seneca, NY/W. Seneca W. Senior
Sosonkowski, Steve	DE	6-3	235	Williamsville, NY/Williamsville
Stillwell, Tom	DL/OL	6-3	255	New Brighton, PA/New Brighton High
Stone, Paul	RB	6-1	205	Norton, OH/Norton High
Siciliano, Steve	LB	6-0	212	Victor, NY/Victor
Smith, Wade	DB	5-10	180	Lockport, NY/Lockport
Walker, John	DB	5-8	170	Ashtabula, OH/Harper
Whitfield, Phil	LB/FB	6-0	205	Detroit, MI/Chadsey
Williams, Jim	DL	6-2	225	Rochester, PA/Rochester
	DB	5-11	185	Erie, PA/Seneca

## PLAYER PROFILES

## BROOKS, JOE

Jr., OC, 6-1, 240 Youngstown, Ohio

- graduate of Austintown Fitch High School
- two-year starter for the Fighting Scots
- versatile lineman, can play all three interior positions
- Scots have rushed for 166.1 yards per game with Joe at center
- will likely start for the Plaid at center in 1988



### CLARK, WILLIAM

Sr., DE, 6-0, 240 Cleveland, Ohio

- graduate of South High School
- has played in all 21 games for Edinboro over the last two years
- starter in '87, Clark was 6th on the squad with 68 tackles
- credited with 14 stops and two QB sacks as a sophomore
- recovering from a foot injury, Clark is listed as a starter for '88



## CÓLE, ELBERT

Jr., RB, 5-9, 175 Rochester, New York

- graduate of Charlotte High School
- Scots' starting tailback for '88
- has rushed for 925 yards on 192 carries in his first two seasons
- named 1st team All-PSAC Western Division last season
- led team in scoring (54 pts.), yards rushing (635), receptions (24) and TD's (9) in '87



#### CONRAD, CHIP

Jr., DT., 6-3, 240 Altoona, Pennsylvania

- graduate of Bishop Guilfoyle High School
- originally a LB, Conrad moved to DT last season
- eighth on the squad with 62 tackles last season
- led the team in OB sacks with four in '87
- also credited with six tackles for loss last year, 3rd on the team



## CONWAY, CHRIS

Jr., RB, 5-9, 180 Oil City, Pennsylvania

- graduate of Oil City High School
- game-breaking speed from tailback spot
- rushed for 185 yards on 45 carries (4.1 ypc) last season
- caught 14 passes for 140 yards and two TD's in '87
- medical red-shirt with knee injury his freshman year



### COURTNEY, MARK

Sr., OL, 6-3, 230 Salem, Ohio

- graduate of United Local High School
- named first-team All-PSAC Western Division in '87
- has started the last 17 games for the Scots over two seasons
- will start at tackle for the Scots in '88
- Scots will look to "Court" for leadership on the offensive front



## DONAHUE, AL

So., LB, 6-1, 200 Bellaire, Ohio

- graduate of St. John Central High School
- named second-team All-PSAC Western Division as a freshman in '87
- led the squad with 150 tackles last season, 79 solo stops
- played middle LB last year, will likely play the outside in '88
- credited with two intercepts, five breakups, one fumble cause and a fumble recovery in '87

## FERGUSON, BRIAN

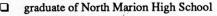
Sr., TE, 6-4, 210 Bethel Park, Pennsylvania

- graduate of Bethel Park High School
- starter at TE last year, Ferguson is likely to get the start in '88
- excellent blocker, he caught 11 passes for 164 yards and one TD in '87
- credited with four catches for 37 yards and one TD as a sophomore
- one of only 10 seniors on the Scots' pre-season roster



## GREEN, MIKEL

Sr., DB, 5-8, 175 Citra, Florida



- has started 20 of last 21 games for the Scots at defensive back
- credited with 42 tackles last season and three pass breakups
- registered 35 tackles and return intercept for TD in '86
- veteran of the Scot secondary, Green will likely start at DB in '88



## JOZEFOV, MARK

So., DT, 6-1, 245 Lakewood, Ohio

- graduate of Lakewood High School
- named to the second team of the PSAC Western Division All-Star team in '87
- only a freshman last year, Josefov started 11 games for the Scots
- credited with 69 tackles, fifth best on the squad last year
- led the squad with nine tackles for loss in '87

#### PRATT, CLEVELAND Sr., WR, 5-7, 165 Miami, Florida

- graduate of North Miami Beach High School
- PSAC champion in 100 meter dash last spring
- fifth nationally (Division II) in kickoff return in '87
- returned 26 kickoffs for 700 yards, including 100-yard return vs. Lock Haven
- named second team All-PSAC, Pratt caught 20 passes for 245 yards and one TD in '87



#### ROSS, JIM Jr., QB, 6-1, 180 Euclid, Ohio

- graduate of Euclid High School
- Scots starter at quarterback last year, starting all 11 games
- broke school records for attempts and yards passing in '87
- connected on 147-of-276 passes for 1,903 yards and 12 TD's last year
- also rushed for 126 yards and scored two touchdowns on the ground last year



#### SCHMIDHAMER, KURT

So., DE, 6-3, 225 Altoona, Pennsylvania

- graduate of Bishop Guilfoyle High School
- played in seven games in '87, credited with 33 tackles
- also caused one fumble and had two tackles for loss as a frosh
- will likely anchor the Scots' defensive front this season
- played outstanding against Shepherd a year ago from the DE position



## TOOMER, JOHN

Sr., WR, 5-9, 150 Youngstown, Ohio

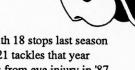
- graduate of East High School
- caught 19 passes for 314 yards and three TD's last year
- averaged 16.5 vards per reception in '87
- will be the Scots' main possession receiver this year
- caught 11 passes for 103 yards as a sophomore



## WEBB, CLAUDE

Sr., DB, 5-10, 160 Bedford Hts., Ohio

- graduate of Bedford High School
- a veteran of the Scots secondary, Webb was credited with 18 stops last season
- led the squad with three intercepts in '87 and recorded 21 tackles that year
- will battle for a starting spot in the fall, after recovering from eye injury in '87
- strong hitter from his DB position and is solid on pass coverage



## WEBER, DARREN

So., PK, 5-10, 170 Erie, Pennsylvania

- graduate of McDowell High School
- Scots' placekicker as a freshman last year
- broke school record with a 52-yard field goal against IUP in '87
- his 52-yarder is tied for the second longest in PSAC history
- connected on 7-of-14 field goals and 25-of-26 extra points last year



## WILLIAMS, JOHN


Jr., LB, 6-0, 200 Cleveland, Ohio

- graduate of Shaw High School
- has started 20 games for the Scots in his first two seasons
- collected 66 tackles and two QB sacks last season
- registered 51 stops and two sacks as a freshman, also three tackles for loss
- will likely start at his familiar outside linebacking spot



Jr., SS, 6-0, 180 Maitland, Florida

- graduate of Orlando Edgewater High School
- ☐ first team PSAC Western Division as a freshman in '86
- hurt in fourth game of the season last year but still had 41 stops on the year
- second on the squad with 77 tackles in '86, also had one INT and two fumble recoveries
- a strong All-American candidate before he leaves Edinboro





THE CHALLENGERS ...

## LIBERTY UNIVERSITY

September 3, 1988

Sox Harrison Stadium

1:00 p.m. Kickoff

Location: Lynchburg, VA Enrollment: 8,000
Nickname: Flames
Head Coach: Morgan Hout
1987 Overall Record: 3-7
1987 Conference PlaceRec


1987 Conference Place/Record: none Athletic Director: Al Worthington

Sports Information Director: Chuck Burch

SID Phone: 804-582-2292

Press Box Phone: 804-846-1647 or 847-6167

Lettermen Lost/Returning: 14/38



**Head Coach Morgan Hout** 

Flames Outlook: Liberty enters their first season of NCAA Division I-AA competition this fall, opening their year against the Fighting Scots for the second consecutive season...The Flames downed the Plaid last season 13-8 in Lynchburg...LB Mickey Paige was a force in the middle last year, being credited with 150 tackles in just 9 games...QB Paul Johnson completed 58% (153-264) of his passes in '87, with 8 TD's and 10 interceptions...Johnson led the squad in total offense last year with 145.8 yards per game...Scott Queen, 22 receptions for 391 yards and a team-high 4 TD's will anchor the receiving corp for the Flames...TE Eric Green (6-6, 260 lb.) is also very solid for Coach Hout.

## SAGINAW VALLEY STATE UNIVERSITY

September 10, 1988

Sox Harrison Stadium

1:00 p.m. Kickoff

Location: University Center, MI

Enrollment: 5,768 Nickname: Cardinals Head Coach: George H. Ihler 1987 Overall Record: 5-5

1987 Conference Place/Record: 3rd (tie) 2-3

Athletic Director: Robert Becker

Sports Information Director: Tom Waske

SID Phone: 517-790-4053 Press Box Phone: 517-755-0016 Lettermen Lost/Returning: 15/34



Head Coach George H. Ihler

Cardinals Outlook: SVSU returns a host of talented offensive players to this year's squad...Kevin Mitchell was one of the top rushers in the country last season, averaging 106 yards per game...Wideout Ron Moore is 7th on the all-time list for the Cardinals with 687 yards on 47 receptions, including 6 scores...Jim Miron, the most improved player on the squad last season, led SVSU with 28 catches for 530 yards...OG Doug Mac is a two-time all-conference performer...OT's John Storm and Ken Arnold, along with Mac, gives the Cardinals a solid offensive front...Defensively they're led by LB Pat Mayette, the team leader in tackles in '87 with 93... LB Ray Fisher was right behind Mayette with 92 stops last year.

## UNIVERSITY OF NEW HAVEN

September 17, 1988

Robert Dodds Stadium

1:30 p.m. Kickoff

Location: West Haven, CT Enrollment: 2,000 Nickname: Chargers Head Coach: Mark Whipple 1987 Overall Record: 8-2 1987 Conference Place/Record: none

Athletic Director: Bill Leete

Sports Information Director: Jack Jones SID Phone: 203-932-7025 Press Box Phone: 203-932-7016 Lettermen Lost/Returning: 19/24



Head Coach Mark Whipple

Chargers Outlook: QB Mike Horton, two-time Player of the Year in the New England area for small colleges will spark the attack in '88...Horton threw for over 1,900 yards a year ago...Wide receivers Bob Wietecha and Charles Griffin are his favorite targets...RB Keith McCoy (400 yards rushing in '87) is the Chargers main threat out of the backfield...up front offensively UNH is led by all-New England tackle Rob Thompson and OT Issac Kelley...defensively, SS Walt Oko, FS Mike Dobbs and DT Tom Collett lead the charge...1988 marks the 1st year for New Haven head coach Mark Whipple.

#### **IUP**

September 24, 1988

George P. Miller Stadium

1:30 p.m. Kickoff

Location: Indiana, PA Enrollment: 13,400 Nickname: Indians Head Coach: Frank Cignetti 1987 Overall Record 10-2

1987 Conference Place/Record: 1 st, 6-0

**PSAC Champion** 

Athletic Director: Frank Cignetti Sports Information Director: Larry Judge

SID Phone: 412-357-2747 Press Box Phone: 412-357-2762 Lettermen Lost/Returning: 12/35



Head Coach Frank Cignetti

Indians Outlook: Coming off their second consecutive PSAC championship last season...IUP also captured the Lambert/Meadowlands Cup, ranked 6th in the country on the Division II level and advanced to the NCAA national playoffs...QB Jim Pehanick returns and was ranked 3rd in Division II in passing efficiency last year...Pehanick threw for 19 touchdowns and completed 56% of his 287 attempts...Steve Girting, a 3-time all PSAC performer at fullback, rushed for 655 yards and 8 touchdowns in '87...Defensively the Indians ranked 3rd last season in scoring defense and 4th nationally against the rush...McMullan led the charge defensively last season, registering 156 tackles.

## **KUTZTOWN UNIVERSITY**

October 1, 1988

**University Field** 

1:00 p.m. Kickoff

Location: Kutztown, PA Enrollment: 6,700 Nickname: Golden Bears Head Coach: Barry Fetterman 1987 Overall Record: 3-7 1987 Conference Place/Record: 4th, 3-3 Athletic Director: Irv Hess

Sports Information Director: Pete Katsafanas

SID Phone: 215-683-3846 Press Box Phone: TBA

Lettermen Lost/Returning: 15/35



**Head Coach Barry Fetterman** 

Golden Bear Outlook: 1988 will mark the first time that the Fighting Scots will battle Kutztown...Coach Barry Fetterman is in his first year replacing 14-year head coach George Baldwin...QB Greg Buchman redshirted last season, but threw for nearly 1,800 and 15 scores two years ago... 87 signal-caller Fred Seifert (over 1,000 yards in the air) also returns for the Golden Bears...Tony Santella (18 catches, 242 yards, 2 TD's) anchors the receivers...LB Mark Smakulski (91 tackles, 3 fumble recoveries) keys the defense...DB Ron Dabravalskie (52 tackles), DE Erv Kelly (52) and nose tackle Tom Neeson (66 stops) make up a solid defense.

## CLARION UNIVERSITY

October 8, 1988 **HOMECOMING** Sox Harrison Stadium 1:30 p.m. Kickoff

Location: Clarion, PA Enrollment: 6,200 Nickname: Golden Eagles Head Coach: Gene Sobolewski 1987 Overall Record: 7-3 1987 Conference Place/Record: 2nd, 5-1 Athletic Director: Frank Lignelli Sports Information Director: Richard Herman

SID Phone: 814-226-2334 Press Box Phone: 814-226-2334 Lettermen Lost/Returning: 17/33



Head Coach Gene Sobolewski

Golden Eagle Outlook: The Golden Eagles will return some talented skill people led by wide receiver Ron Urbansky, who led the entire PSAC with 58 catches for 941 yards and 8 touchdowns a year ago...Split end Mike Brestensky (24 catches, 322 yards and 4 TD's) gives CUP a great pair of receivers...Tailback Sean Morrissey, who carried 139 times for nearly 600 yards returns to key the backfield...OT Pat Prenatt is a 2-time All-PSAC performer...DB John Peterman (74 tackles and 2 interceptions), NG Mark Jones (63 stops, 3 QB sacks), and tackle Tim Shook (50 tackles, 4 sacks) will try to fill the void left by Weiers on defense.

## LOCK HAVEN UNIVERSITY

October 15, 1988

**Hubert Jack Stadium** 

2:00 p.m. Kickoff

Location: Lock Haven, PA Enrollment: 2,800 Nickname: Bald Eagles Head Coach: Tom Jones 1987 Overall Record: 2-9 1987 Conference Place/Record: 7th, 0-6 Athletic Director: Sharon E. Taylor Sports Information Director: Buck O'Reilly

SID Phone: 717-893-2350 Press Box Phone: 717-893-2390 Lettermen Lost/Returning: 14/33



**Head Coach Tom Jones** 

Bald Eagle Outlook: QB Rich Hunter was very solid a year ago for a freshman completing 85 passes for nearly 1,300 yards and 6 touchdowns...Hunter's top target in the air will be sophomore wide receiver Jesse Cleare who caught 21 passes for 451 yards and 3 scores in '87...Tailback Darrell Chavis (464 yards and 5 TD's) also returns for the Bald Eagles...LH returns five players with plenty of game experience across the offensive front...linebackers Jim Bibbs (82 tackles) and Rod Govern (63 stops) were 1-2 in tackles for LH last season...Scott Govern (58 stops, 2 QB sacks) and safety Bryon Comly also return.

## SHIPPENSBURG UNIVERSITY


October 22, 1988

Sox Harrison Stadium

1:00 p.m. Kickoff

Location: Shippensburg, PA Enrollment: 5,300 Nickname: Red Raiders Head Coach: Joe Bottiglieri 1987 Overall Record: 4-6 1987 Conference Place/Record: 3rd (tie), 3-3 Athletic Director: Dr. James Pribula Sports Information Director: John Alosi SID Phone: 717-532-1201

Press Box Phone: 717-532-1391 Lettermen Lost/Returning: 8/39



Head Coach Joe Bottiglieri

Red Raider Outlook: OB Steve Muchowski was outstanding a year ago for just a frosh, completing 51% of his passes for over 1,000 yards...FB Bob Plummer, who gained 160 yards against the Scots last season, returns...Plummer was tabbed all conference last year for his 534 yards on the ground and his 262 yards on the receiving end...he caught 24 passes and led the squad in TD's with 8...WR Jeff Lucas (31 catches for 418 yards in '86) sat out last season with an injury, but returns in '88...Defensively, LB Steve Gironda (118 tackles, 2nd on squad) and free safety Sanford Gunn (44 stops), both all conference performers will return.

## **CALIFORNIA UNIVERSITY**

October 29, 1988

**Adamson Stadium** 

1:30 p.m. Kickoff

Location: California, PA Enrollment: 6,000 Nickname: Vulcans Head Coach: Jeff Petrucci 1987 Overall Record: 6-5

1987 Conference Place/Record: 3rd (tie), 3-3 Athletic Director: Janice L. McConnell Sports Information Director: Bruce Wald

SID Phone: 412-938-4552 Press Box Phone: 412-938-4234 Lettermen Lost/Returning: 16/40



Head Coach Jeff Petrucci

Vulcan Outlook: Cal will center its offense around the PSAC Rookie of the Year Sam Mannery...The now sophomore quarterback threw for over 1,700 yards and 10 touchdowns for the Vulcans last season...2-time all PSAC tightend Terry O'Shea (32 catches in '87) and wide out Bryan Greer will be Mannery's main targets...The running game will be solid with Sean Densmore (2 TD's vs the Scots last year) and Steve Brown returning...Defense led by All-PSAC picks Mike Stephany (126 tackles) and Tom Cawoski (118 stops)...All-PSAC pick Mike Grashion returns to his spot and will also handle the punting duties for the Vulcans.

### SLIPPERY ROCK UNIVERSITY

November 5, 1988

Sox Harrison Stadium

1:00 p.m. Kickoff

Location: Slippery Rock, PA

Enrollment: 7,000 Nickname: Rockets, The Rock Head Coach: George Mihalik 1987 Overall Record: 4-6

1987 Conference Place/Record: 3rd (tie), 3-3

Athletic Director: Bill Lennox


Sports Information Director: John Carpenter

SID Phone: 412-794-7216 Press Box Phone: 412-794-7216 Lettermen Lost/Returning: 18/29



Head Coach George Mihalik

Rocket Outlook: Head coach George Mihalik takes over in his first season guiding the Rock...Will center their offense around All-American runningback Greg Paterra who rushed for 1,160 yards last season...The Rock is facing a great deal of inexperience at the quarterback position, with the two leading candidates for the open spot having thrown just three passes combined last season...The defense is solid with cornerback Donovan Wright, an All-PSAC player leading the way...DT Mike Campbell (106 stops and a team-high 7 1/2 sacks) will anchor the front, while linebackers Rich Moskal (108 tackles) and Jerome Curtis key the Rock's second line of defense.



THE PAST ...

## 1987 SEASON IN REVIEW

#### Liberty 13 - Edinboro 8

Although Fighting Scot senior tailback Floyd Faulkner rushed for 121 yards and sophomore quarterback Jim Ross threw for 149 more, the Flames of Liberty University (VA) outlasted the Plaid in the first meeting ever, between the two schools.

Liberty's runningback Willie Larkins hit the century mark on the ground and scored the game-winning touchdown to pace the Flames.

With the Scots unable to reach the endzone, they relied on a safety by defensive tackle Chip Conrad and a pair of field goals by freshman Darren Weber to lead 8-7, with 9:02 remaining in the third quarter. But just 2 minutes into the final stanza, Larkin's 3-yard TD run was the difference.

The Scots' final chance to score, ended on the Flames' 8-yard line on downs putting the Plaid at 0-1 to begin the '87 season.

#### Edinboro 21 - Mansfield 10

The Fighting Scot defense turned in one of their best efforts of the year, as Edinboro posted their first win of the '87 campaign.

The "D" held the Mountaineers to just 18of-51 passing and stole 4 interceptions to pace the win. The victory was sweet for the Scots, avenging a tough loss 2 years ago in Sox Harrison Stadium.

Mansfield jumped out early on a Craig Jobe 6-yard touchdown pass, but the Scots rebounded to score 3 consecutive times to nail down the win. Scot tightend Brian Ferguson got the Scots on the board first with a 2-yard TD pass from Ross, while runningbacks Elbert Cole and John Georgiana added scores on the ground.

Freshman linebacker Al Donahue made his initial mark for the Scots, being credited with 5 tackles and 2 interceptions.

#### Edinboro 14 - Central Connecticut 7

The Fighting Scots opened their '87 home slate against Central Connecticut and ran their mark to 2-1 with a 14-7 edge.

Nearly 3,000 fans welcomed the Scots home to Sox Harrison Stadium, and watched them jump out 7-0 on a 30-yard touchdown pass, from Ross to wide out John Toomer. The Blue Devils then fought back to even the score.

just before the intermission, putting together an 80-yard scoring drive. Rodney Baron's 2-yard TD run notched the score.

The Plaid and the Blue Devils played even until the 3:10 mark of the third, as Ross connected with Daryl Cameron from 27 yards out for the margin of victory.

Jim Ross connected on 11-of-19 passing for 127 yards, while Faulkner rushed for 81 more on 23 carries to pace the Scots.

On the defensive side of the ball, linebackers Scott Brown (17 tackles) and Al Donahue (10 stops) along with Mike Willis (11) made the difference.

#### Slippery Rock 36 - Edinboro 35

A homecoming crowd of 9,500 gathered in the Rock to watch a great PSAC contest. SRU's 1 point decision over the Scots was a very costly one for the 'Boro. Safety Mike Willis was lost for the season with a knee injury and Floyd Faulkner's sprained ankle hampered him for the year.

The Rock jumped out early on a blocked punt for a score and a Greg Paterra 19-yard TD run to make the score 14-0. The 'Boro countered with 2 scores of their own as Elbert Cole raced 19 yards and Ross connected with John Toomer from 32 yards out. SR held a 7-point bulge at the intermission as Steve Statnick threw a 7-yard scoring strike to Bob Brown with 5:24 left in the second period.

The Scots then responded with 3 straight scores, highlighted by an 84-yard interception return by Steve Franklin. Edinboro's other 2 touchdowns came on the ground as Faulkner raced in from 23 yards out and Cole from the 4-yard line.

Trailing 35-21, the Rock played perfect for the final 12 minutes to steal the win. Brown got SR back in business with a 52-yard punt return for a score just 3 minutes into the final frame and Statnick connected with Jim Carr from 9 yards away to make the score 35-34 Edinboro. Statnick then capped off the Rock comeback with a 2-point conversion pass to Keith Wagner for the win.

The Scots last attempt for victory came after driving 52 yards, but a Darren Weber field goal was blocked with under 3 seconds to play.

#### TUP 28 - Edinboro 17

Now standing at an even 2-2, the Scots were in a must win situation against the Indians. EU found the going real tough against IUP and fell by 11 points. A rugged IUP ground game and an inconsistant Edinboro offense spelled defeat.

The Plaid did get on the board first, as Weber connected on a record-setting 52-yard field goal for the 3-0 edge.

From then on though, the Indians' ball control offense and solid defense was the difference. IUP gained 206 yards on the ground and 192 through the air on the day.

Standouts for the Indians that day, included quarterback Jim Pehanick, who connected on 15-of-27 passes for 192 yards and 2 touchdowns and runningback "Pudgy" Abercrombie, who tallied 102 yards on 22 carries.

The Scot defense once again got great efforts from linebackers Scott Brown (15 tackles) and Al Donahue with 14 stops.

#### West Chester 49 - Edinboro 28

The Eastern Division champion Golden Rams of West Chester came out smoking and put the game away with 28 straight points to start the game. 5,500 people witnessed the offensive showing at Sox Harrison Stadium.

Quarterback Al Niemela, the PSAC Player of the Year, and company, generated 314 yards on the ground and 328 through the air for a combined total of 642. West Chester ran a total of 92 offensive plays on the day.

Niemela connected on 20 of 31 passes for 328 yards and 3 touchdowns, including 7 passes to Jim Sheehan for 81 yards and a score.

Runningbacks Jason Sims and Todd Madison each ran for 130 yards on the day, with Madison hitting paydirt twice, once from 63 yards out.

All 4 of the Fighting Scot scores came in the second half as Elbert Cole ran for 2 scores and Jim Ross threw for the others. Both Cole's scores came from 2 yards out, while Ross connected with John Toomer and Chris Conway from the 39 and 15 respectively.

Defensively for the Plaid, linebacker Al Donahue was at his best registering 16 tackles and 1 pass broken up, while safety Mike Wetherholt collected 13 stops and recovered a fumble. Overall, the Plaid now stood at 2-4 and 0-2 in the PSAC West Play.

#### Clarion 48 - Edinboro 24

The Fighting Scots continued to falter as the '87 season progressed falling to the Golden Eagles of Clarion University by the 24-point margin.

CU ran up 21 consecutive points to start the game and never looked back. Clarion quarterback Doug Emminger, who was 23-of-32 for 296 yards and 4 scores on the day, got the Golden Eagles rolling with touchdown passes to Tony Giavedoni and Ron Urbansky covering 15 and 10 yards respectively. Fullback Keith Powell capped the Clarion scoring in the first half when he went in for the score with just :15 seconds remaining in the half. With one last chance to score before the intermission, quarterback Jim Ross connected with wideout Ernest Priester from 80 yards away to get the Boro their initial score.

In the second half, the Scot offense again lacked consistancy and the Golden Eagle offense rolled. Emminger threw for 2 more scores and 2 more backs scored on ground to pace the attack.

Boro scores in the final 2 periods included a 26-yard run by Ross, a 42-yard field goal by Darren Weber and a 15-yard scoring strike from Ross to speedster Cleveland Pratt.

#### Edinboro 31 - Lock Haven 21

The Scots posted their final win of the '87 season with a 10 point decision against the Bald Eagles of Lock Haven. The Plaid scored in every quarter and also received some top defensive efforts to key the win.

Following an early lead by LH on a long pass play, EU kick returner Cleveland Pratt showed why he was one of the best in Division II racing 100 yards with an ensuing kickoff to knot the score. His effort tied an Edinboro record.

Bald Eagle runningback Stacy Noble put LH back on top with a 10-yard run for a 14-7 edge. But the Scots followed with consecutive 1 yard runs by Elbert Cole and quarterback Jim Ross for the touchdown advantage at the intermission.

In the third stanza, Cole, who ended the day with 100 yards on 25 carrries, added a 10-yard touchdown run to up the Scots' lead to 28-14 with 3:52 left in the quarter.

Lock Haven quickly countered with a score, as Richard Nurse was on the receiving end of a 36-yard pass from quarterback Rich Hunter. The score then read 28-21 with still over a quarter to play

The Scot defense then played a solid fourth to seal the win. The only score in the final period was a 22-vard field goal by the Plaid's Darren Weber.

Defensive standouts for the Scots included linebackers Al Donahue (14 tackles) and Carv Braxton (10 stops). Tackle Mark Jozefov added 10 tackles from his interior position.

Shippensburg 18 - Edinboro 16

The Scot defense played much improved once again, but a host of second half turnovers cost the Plaid another victory. Their 2-point

loss on the road was a tough one to take.

Defensively for the Scots, linebacker Al Donahue was all over the field, collecting 18 tackles and a pass broken up. Senior Rob Lewis played his best game ever for the Scots, being credited with 12 tackles, 1 sack, 2 tackles for loss and a fumble cause, from his defensive end spot.

On the offensive side of the ball the Scots threw for 175 yards, compared to just 113 for Shipp, but quarterback Jim Ross tossed 4 interceptions along the way.

Scot runningbacks Elbert Cole and Chris Conway ran for 56 and 44 yards respectively, but the story of the day was the effort of SU runningback Bob Plummer, who rushed for 160 yards on 29 carries and 2 touchdowns.

#### California 28 - Edinboro 17

The Vulcans visited Sox Harrison Stadium for the Scots final home game of the '87 season and came away with a hard fought 28-17 margin.

Freshman of the year in the conference Sam Mannery tossed a pair of short touchdowns to runningback Sean Densmore to key the Cal win.

Standouts for the Scots included Jim Ross, Floyd Faulkner and wideout Ernest Priester. Ross threw for 261 yards in the air and 1 score, while Faulkner returned from his ankle injury and gained 56 yards on the ground. Priester had an outstanding day on the receiving end of Ross' passes, grabbing 3 balls for 132 yards and a pair of touchdowns.

The 'Boro led only one time in the game 10-6, at the 3:43 mark of the second quarter, but had to play catch up the rest of the way. The Plaid fell behind 28-10, before Cole connected

with Priester on a halfback pass covering 66 vards and a score

Defensively for the Plaid. Al Donahue was credited with 26 tackles, 2 for loss and 1 sack Outside linebacker John Williams and end Rob Lewis tallied 15 and 12 stops respectively.

#### Shepherd 25 - Edinboro 15


Steve Szabo's Fighting Scots concluded their '87 season with a loss on the road at the hands of NAIA power Shepherd College of West Virginia.

The Golden Rams of Shepherd gained 272 yards on the ground and 130 more through the air to total 402. The Scots were equal to the challenge in the air as quarterbacks Jim Ross and freshman Hal Galupi combined to throw for 280 yards.

But the difference in the game was the running attack of the Golden Rams and the lack of pass protection for the Plaid. Shepherd scored 3 times on the ground led by senior tail-back Bobby Williams who rushed for 153 yards and twice hit paydirt. The Scots, who had lived by the ground attack for the last 2 seasons, were held to -39 yards on the ground. On the day, EU quarterbacks were sacked 11 times for a loss of nearly 90 yards.

Ouarterback Ross concluded the '87 season with his twelfth consecutive 100 yard passing day, throwing for 181 against the Golden Rams.

The Plaid concluded their year 3-8.



Placekicker Darren Weber

## 1987 INDIVIDUAL AND TEAM STATS

190/ IND	IAIT	UA	LA	IL	AIVI	IAI	l D					
	DUCHIN	IC.					PUNT	DETI	DNC			
4	RUSHIN		T NET	TD	Na		G	NO	YDS	AV	C 1	LR
Name G			L NET		-			15	139		0.3	22
Cole, Elbert 11			33 635	8		lkner, Floyd	11	8	62		1.8	16
Faulkner, Floyd 9			3 505	1		, Gerald					).5	17
Conway, Chris 9			7 185	1		ester, Ernest	11	2 25	21 222			22
Pratt, Cleveland 11			6 44	0	Tot	ais	11	23	LLL		3.9	22
Simpson, Ed 6		34	4 30	0			-	D 00				
Wetherholt, Mike 11		24	0 24	0	***			D GOA		47	41	25
Georgiana, John 11		20	0 20	1	We	ber, Darren (	(/-14) <u>3</u>	4. 25.	26,		41,	25,
McNally, Bill 11		17	0 17	0				2 (scho				22.
Weber, Darren 11		8	0 8	0			3	6, <u>25.</u>	31,	50,	<u>28</u>	
Galupi, Hal 2			20 -20	-								
Ross, Jim 11	1 52	126 22		13			1987 TI	EAM S			_	
Totals 11	1 406	1689 33	34 1355	13					EU			PP
					TO	TAL FIRST	DOWNS	S	173			231
	PASSIN	G			Fir	st Downs Ru	shing		73		1	121
Name G	3 ATT	CIN	T YDS	TD	Fir	st Downs Pa	ssing		86			98
Ross, Jim 11	1 276	147	13 1903	12	Fir	st Downs Per	nalty		14			12
Galupi, Hal 2	2 19	10	2 145	1	Ru	shing Attemp	pts		406			14
Cole, Elbert 11	1 2	1	1 66	1	Yan	ds Gained R	ushing		1689		25	542
Totals 11			16 2114		Yan	ds Lost Rus	hing		334		2	248
					NE	T YARDS R	USHIN	3	1355		22	294
T.	RECEIV	ING			Pas	ses Attempt	ed		297		3	307
Name G			TD	CG		ses Complet			158		1	164
Cole, Elbert 11			1	2.2		ses Had Inte			16			14
Cameron, Daryl 11			1	1.9		RDS PASSI			2114		21	156
Faulkner, Floyd			î	2.3		al Plays			704		8	325
Pratt, Cleveland 11			î	1.8		TAL OFFEN	NSE		3469		44	150
Toomer, John 11			3	1.7		mpletion Per			53.2		-	3.4
Priester, Ernest 11			4	1.5		nbles	contago		24			26
			2	1.6		nbles Lost			10			15
			1	1.0		nalties			74			81
	=		0	0.4		nalty Yards			596			715
Georgiana, John 11	3		0	0.4		erage Per Pla			4.9			5.4
McIlwain, Randy 11									1000		667 (	
	7 2		0	0.2		koff Returns			20.4			5.5
	1 1		0	1.0		koff Returns	s Avg.					
Totals 11	1 158	2114	14	14.4		nts (YDS)			2187		1958 (	
		VIII 11 3 1	~			nt Average	DO)		40.5			3.8
	KOFF RI					nt Return (Y			224		237 (	
Name C			AVG	LR	Pui	nt Return Av	g.		9.0			8.8
Pratt, Cleveland 11	_		26.9	100			400= DI	707 IT M	a /a a			
Priester, Ernest 11			18.8	31			1987 RI	SULI				
Simpson, Ed	-	61	15.3	20		EUP			(	OPP		TT
Georgiana, John 11	1 3	3 22	7.3	10	Α		Liberty (			13		500
Faulkner, Floyd	9 1	14	14.0	14	Α	21	Mansfiel	d		10		000
Fulton, Andy 11	1 1	12	12.0	12	H		Central (		ticut	7		000
Ferguson, Brian 11	1 2	2 11	5.5	10	Α	35	Slippery	Rock		36	9,5	500
Jozefov, Mark 11		2 0	0.0	0	H		IUP			28	3,	500
Meholic, Dave 11		0	0.0	0	H	28	West Che	ester		49	5,5	500
Totals 11			20.4	100	A	24	Clarion			48	2,8	800
1.	•	-000			Н		Lock Ha	ven		21		500
	PUNT	S			A		Shippens			18		000
Name C			AVG	L	Н		Californi			28		500
Raynard, Mike 10			41.9	7	A		Shephero			25		720
Ferguson, Brian 11			29.6	4	**	226	- iopiioi			283	41,	
Totals 11			40.5	7							,	-

DEFE	NSIV	E STAT	ISTICS		Priester, Ernest	11	1	0	0
Name	G	SOLO	ASST	SACKS	Carpenter, Steve	2	i	Ö	0
Donahue, Al	11	79	71	2	Regus, Jose 2 1 0				Ö
Wetherholt, Mike	11	63	45	0	McNally, Bill	11	1	Ö	ő
Franklin, Steve	11	55	30	1	Cameron, Daryl	11	1	0	ő
Brown, Scott	8	50	33	0	Middlebrook, Rob	3	1	Ö	ő
Jozefov, Mark	11	." <b>40</b>	29	2	Ferguson, Brian	11	1	Õ	ő
Clark, Bill	11	26	42	0	Benham, Jason	2	1	0	ő
Williams, John	10	31	35	2					
Conrad, Chip	11.	31	26	4					
Anderson, Scott	14	39	15	1					
Lewis, Rob	11	23	24	2	SCOTS BEST	GAM	E EFFOI	RTS IN 19	87
Green, Mikel	10	22	20	0	Individual				
Willis, Mike	4	25	16	0	Longest Rush - 44,	Elbert (	Cole, Cley	veland Prat	t vs.
Meholick, Dave	11	23	15	0	Clarion				
Braxton, Cary	6	19	19	0	Most Yards Rushing	- 150.	Floyd Fa	ulkner vs.	
Schmidhamer, Kur		19	14	0	Liberty				
Allgood, Daryl	9	19	12	0	Most Rushes Attem	pted - 2	8. Floyd	Faulkner v	S.
Barber, Cornellis	10	12	12	1	Mansfield	•	,,		
Webb, Claude	7	11	7	0	Longest Pass Recep	tion - 8	0. Ernest	Priester vs	
Wanat, Larry	5	8	6	0	Clarion				
Thomas, Joe	4	3	6	0	Most Passes Comple	eted - 1	8. Jim Ro	ss vs. Libe	rtv
Lee, Gerald	11	5	4	0	Most Passes Attemp	ted - 29	Jim Ro	ss vs. Libe	rtv.
Glunt, Gary	9	6	1	1	Slippery Rock				,,
Battles, Jamie	11	1	6	0	Most Receptions - 7	Floyd	Faulkner	vs. Liberty	v
Fulton, Andy	11	4	2	0	Most Yards Receiving	ng - 132	2, Ernest	Priester vs.	
McIlwain, Randy	11	4	1	0	California				
Simpson, Ed	9	1	3	0	Longest Kickoff Ret	um - 10	00, Cleve	land Pratt v	vs.
Crawford, Ron	4	2	2	0	Lock Haven				
Gross, Glen	11	2 2	1	0	Longest Punt Return	- 22, F	loyd Fau	lkner vs.	
Gibson, Mike	3	2	1	0	Mansfield				
Ross, Jim	11	2	0	0	Longest Punt - 77, N	like Ra	ynard vs.	Slippery R	lock
Georgiana, John	11	2	0	0	Most Tackles - 26, A	Al Dona	hue vs. (	California	
Toomer, John	11	2	0	0	Most Sacks - 2, Chip	Conra	d vs. IUP		
Keaton, Brian	2	0	2	0					
Raynard, Mike	10	0	1	0	Team				
Cole, Elbert	11	1	0	0	Most Yards Rushing	- 264 v	s. Liberty	1	
Corbett, Bill	3	1	0	0	Most Yards Passing	- 327 v	s. Californ	nia	
Weber, Darren	11	1	0	0	Most Total Yards - 4	46 vs. (	California		

Fumble Recoveries:	Willis, Schmidhamer, Conrad - 2; Brown, Clark, Wetherholt, Donahue, Anderson, Franklin, Lee - 1
Fumbles Caused:	Lewis - 2; Jozefov, Wetherholt, Franklin, Wanat, Anderson, Schmidhamer,

Williams, Conrad - 1

Clark - 1

Anderson - 8; Donahue - 5; Williams, Franklin, Wetherholt - 4; Willis, Brown, Green, Jozefov - 3; Lewis, Barber, Allgood - 2; Conrad, Clark - 1
Anderson - 3; Donahue, Franklin, Webb, Wetherholt - 2; Barber, Braxton, Passes Broken Up:

Interceptions:

Williams - 1

Meholick, Braxton - 1 Punt Block: Field Goal Block: none Extra Point Block:

## **PREVIOUS GAMES AGAINST 1988 FOES**

LIBERTY UNIVERSITY 1958 0 26 L 1937 0 6 L  O-1 1959 32 12 W 1938 6 2 W  YEAR EU LU 1960 14 14 T 1939 7 26 L  1987 8 13 L 1961 33 7 W 1940 0 35 L  TOT. 8 13 1962 0 14 L 1941 0 0 T  1963 7 41 L 1941 0 0 T  1963 7 41 L 1942 8 6 W  1964 7 31 L 1946 0 50 L  SAGINAW VALLEY 1965 10 6 F 1947 7 6 6 W  1-1 1966 0 14 L 1948 0 20 L  YEAR EU SY 1967 0 19 L 1949 0 33 L  1975 21 0 W 1968 0 58 L 1950 13 7 W  1977 17 21 L 1969 0 27 L 1951 6 12 L  TOT. 38 21 1970 31 14 W 1952 0 20 L  1971 29 23 W 1953 6 20 L  NEW HAVEN 1973 21 14 W 1955 12 27 L  NEW HAVEN 1973 21 14 W 1955 12 27 L  YEAR EU NH 1975 28 21 W 1956 6 13 L  YEAR EU NH 1975 28 21 W 1956 6 13 L  YEAR EU NH 1975 28 21 W 1957 34 0 W  1981 51 19 W 1976 8 5 W 1958 19 0 W  1982 29 0 W 1977 3 3 T 1959 0 13 L  YEAR EU NH 1975 28 21 W 1957 34 0 W  1981 51 19 W 1976 8 5 W 1958 19 0 W  1982 29 0 W 1977 3 3 T 1959 0 13 L  YEAR EU NH 1975 28 11 W 1956 6 13 L  YEAR EU NH 1975 28 11 W 1956 6 7 L  1979 13 9 W 1961 13 12 W  1980 11 7 W 1966 7 21 W 1966 7 A L  1980 11 7 W 1966 7 A L  1980 11 7 W 1966 7 A L  1980 11 7 W 1966 7 A L  1983 31 0 W 1985 19 35 L 1966 7 A L  1927 16 0 W 1985 19 35 L 1966 7 A L  1928 31 0 W 1985 10 28 L 1966 7 A L  1929 0 8 L 1987 17 28 L 1966 7 A L  1929 0 8 L 1987 17 28 L 1966 7 A L  1931 0 27 L  1932 0 10 L  1933 0 15 L KUTZTOWN  1931 0 27 L  1933 0 15 L KUTZTOWN  1931 0 27 L  1934 0 33 L 1988 - First Meeting  1934 0 33 L 1988 - First Meeting  1935 0 54 L 1987 17 28 L 1966 7 A 24 L  1939 0 20 L YEAR EU CU  1937 0 31 L CLARION UNIV.  1938 0 13 L 1988 - First Meeting  1944 0 33 L 1988 - First Meeting  1950 6 18 L 1930 68 0 W 1981 27 17 W  1948 6 33 L 1928 46 0 W 1982 20 22 L  1949 0 20 L YEAR EU CU  1950 6 18 L 1930 68 0 W 1984 24 35 L  1950 6 18 L 1930 68 0 W 1984 24 35 L  1950 6 18 L 1930 68 0 W 1984 24 35 L  1950 6 18 L 1930 68 0 W 1984 24 35 L  1950 6 18 L 1930 68 0 W 1987 24 48 L  1950 6 6 18 L 1930 68 0 W 1987 24 48 L  1950 7 1 L 1935 0 19 L  1950 6 6 18 L 1930 68 0 W 1987 24 48 L  1950 6 6 18 L 1930 68 0 W 1987 24 48 L												
Year   Fu   Fu   Fu   Fu   Fu   Fu   Fu   F	LIBE	RTY UN	IVERSIT	Y	1958	0	26	L	1937	0		L
Year   Fu   Fu   Fu   Fu   Fu   Fu   Fu   F		0-1				32	12	W	1938	6	2	W
TOT.   8   13	YEAR	EU	LU				14	T	1939	7		L
TOT. 8 13				L		33	7	W	1940	0	35	L
1963		8	13									
SAGINAW VALLEY 1965 10 6 F 1947 7 6 W  1-1 1966 0 14 L 1948 0 20 L  YEAR EU SY 1967 0 19 L 1949 0 33 L  1975 21 0 W 1968 0 58 L 1950 13 7 W  1977 17 21 L 1969 0 27 L 1951 6 12 L  TOT. 38 21 1970 31 14 W 1952 0 20 L  NEW HAVEN 1973 21 14 W 1955 12 27 L  YEAR EU NH 1975 28 21 W 1955 12 27 L  YEAR EU NH 1975 28 21 W 1957 34 0 W  1981 51 19 W 1976 8 5 W 1958 19 0 W  1982 29 0 W 1977 3 3 T 1959 0 13 L  TOT. 80 19 1978 27 21 W 1960 13 7 W  1982 29 0 W 1977 3 3 T 1959 0 13 L  TOT. 1979 13 9 W 1961 13 12 W  1980 11 7 W 1962 20 21 L  IUP 1983 21 23 L 1963 6 7 L  1980 11 7 W 1962 20 21 L  YEAR EU UP 1983 21 23 L 1963 6 7 L  1926 16 6 W 1984 17 52 L 1966 7 41 L  1927 16 0 W 1985 9 35 L 1966 7 41 L  1928 31 0 W 1985 9 35 L 1966 7 41 L  1929 0 8 L 1987 17 28 L 1966 7 41 L  1929 0 8 L 1987 17 28 L 1966 7 41 L  1921 16 0 W 1985 17 28 L 1966 7 41 L  1922 16 0 W 1985 17 28 L 1966 7 41 L  1923 0 10 L  1933 0 15 L KUTZTOWN 1973 23 22 U  1934 0 27 L  1935 0 54 L  1935 0 54 L  1936 6 15 L  1937 0 31 L CLARION UNIV.  1938 0 13 L  1939 0 20 L YEAR EU CU  1939 0 20 L YEAR EU CU  1930 0 20 L YEAR EU CU  1931 0 27 L  1933 0 15 L KUTZTOWN 1973 23 22 L  1939 0 20 L YEAR EU CU  1931 0 27 L  1932 0 10 L  1933 0 15 L KUTZTOWN 1973 23 22 L  1944 0 33 L 1928 46 0 W 1981 27 17 W  1946 6 33 L 1928 46 0 W 1981 27 17 W  1947 13 33 L 1928 46 0 W 1981 27 17 W  1948 6 33 L 1928 46 0 W 1983 28 8 W  1950 6 18 L 1930 68 0 W 1984 24 35 L  1949 6 20 L 1929 20 0 W 1984 24 35 L  1951 20 20 T 1931 0 6 L 1985 7 26 L  1952 0 7 L 1931 0 6 L 1985 7 26 L  1953 7 14 L 1933 4 6 L 1987 24 48 L  1954 13 28 L 1934 0 13 L TOT. 853 931			7.7								6	
SAGINAW VALLEY  1966 0 14 L 1947 1949 0 20 L YEAR EU SV 1967 0 19 L 1949 0 33 L 1975 21 0 W 1968 0 58 L 1950 13 7 W 1977 17 21 L 1969 0 27 L 1951 6 12 L TOT.  38 21 1970 31 14 W 1952 0 20 L 1971 29 23 W 1953 6 20 L 1972 7 17 L 1954 20 46 L NEW HAVEN 1973 21 14 W 1955 12 27 L NEW HAVEN 1973 21 14 W 1955 12 27 L YEAR EU NH 1975 28 21 1970 33 11 4 W 1955 12 27 L YEAR EU NH 1975 28 21 1970 33 3 T 1959 0 13 C YEAR 1970 1974 7 25 L 1956 6 13 L YEAR 1970 1974 7 25 L 1957 3 3 3 T 1959 0 13 L YEAR 1970 1971 1971 29 23 W 1957 34 0 W 1981 51 19 W 1976 8 5 W 1957 34 0 W 1981 51 19 W 1976 8 5 W 1958 19 0 W 1982 29 0 W 1977 3 3 T 1959 0 13 L TOT. 80 19 1979 13 9 W 1960 13 12 W 1970 13 9 W 1960 13 12 W 1970 13 14 W 1960 13 12 W 1970 13 9 W 1961 13 12 W 1970 13 9 W 1961 13 12 W 1970 13 9 W 1961 13 12 W 1970 13 14 W 1982 20 20 21 L 10 1980 11 7 W 1962 20 21 L 10 1970 11 17 W 1962 20 21 L 10 1970 11 17 W 1962 20 21 L 10 1970 11 17 YEAR 1970 11 17 YEAR 1970 11 17 YEAR 1980 11 7 YEAR 1990 11 7 YEAR 1990 11 7 YEAR 1990 11 7 YEAR 10 10 10 10 10 10 10 10 10 10 10 10 10												
The first color   The first	SAC	TNAW	VALLEY			-						
YEAR   EU   SV   1967   0   19   L   1949   0   33   L     1975   21   0   W   1968   0   58   L   1950   13   7   W     1977   17   21   L   1969   0   27   L   1951   6   12   L     TOT.   38   21   1970   31   14   W   1952   0   20   L											_	
1975   21   0	YEAR											
1977				w		_	58					
TOT. 38 21			_			_						
1971   29   23   W   1953   6   20   L			21	_								
NEW HAVEN    1972	101.	50	21									
NEW HAVEN												
YEAR   EU   NH   1975   28   21   W   1957   34   0   W     1981   51   19   W   1976   8   5   W   1958   19   0   W     1982   29   0   W   1977   3   3   T   1959   0   13   L     TOT.   80   19   1978   27   21   W   1960   13   7   W     1979   13   9   W   1961   13   12   W     1980   11   7   W   1962   20   21   L     IUP   1981   6   7   L   1963   6   7   L     15-37-3   1982   6   3   W   1964   14   7   W     YEAR   EU   IUP   1983   21   23   L   1965   14   13   F     1926   16   6   W   1984   17   52   L   1966   7   41   L     1927   16   0   W   1985   9   35   L   1967   7   28   L     1928   31   0   W   1986   10   28   L   1968   13   37   L     1929   0   8   L   1987   17   28   L   1969   0   24   L     1930   27   0   W   TOT.   547   1068   1970   10   6   W     1931   0   27   L   1972   9   10   L     1933   0   15   L   KUTZTOWN   1972   9   10   L     1934   0   33   L   1988 - First Meeting   1974   21   21   T     1935   0   54   L     1988   EU   EU   1979   0   13   L     1938   0   13   L   CLARION UNIV.   1977   6   10   L     1939   0   20   L   YEAR   EU   CU   1979   0   13   L     1940   0   25   L   1926   31   6   W   1980   13   10   W     1941   13   33   L   1928   46   0   W   1981   27   17   W     1948   6   33   L   1928   46   0   W   1981   27   17   W     1948   6   33   L   1928   46   0   W   1981   27   17   W     1948   6   33   L   1928   46   0   W   1981   27   17   W     1948   6   33   L   1928   46   0   W   1981   27   17   W     1948   6   33   L   1928   46   0   W   1981   27   17   W     1948   6   33   L   1929   20   0   W   1981   28   8   W     1950   6   18   L   1930   68   0   W   1984   24   35   L     1951   20   20   T   1931   0   6   L   1985   7   26   L     1952   0   7   L   1932   27   0   W   1986   48   21   W     1953   7   14   L   1933   4   6   L   1987   24   48   L     1955   0   19   L   1935   0   19   L	,	MEW LIA	WEN									
YEAR							-					
1981	VEAD							_				
1982   29				117								
TOT.							2					
1979   13   9   W   1961   13   12   W   1980   11   7   W   1962   20   21   L   L   15-37-3   1982   6   3   W   1964   14   7   W   1926   16   6   W   1984   17   52   L   1965   14   13   F   1926   16   6   W   1984   17   52   L   1966   7   41   L   1927   16   0   W   1985   9   35   L   1966   7   41   L   1928   31   0   W   1986   10   28   L   1968   13   37   L   1929   0   8   L   1987   17   28   L   1969   0   24   L   1930   27   0   W   TOT.   547   1068   1970   10   6   W   1931   0   27   L   1971   24   17   W   1932   0   10   L   1972   9   10   L   1933   0   15   L   KUTZTOWN   1973   23   22   W   1934   0   33   L   1988 - First Meeting   1974   21   21   T   1935   0   54   L   1936   6   15   L   L   1976   25   20   W   1937   0   31   L   CLARION UNIV.   1977   6   10   L   L   1938   0   13   L   CLARION UNIV.   1977   6   10   L   L   1938   0   13   L   25-32-2   1978   7   42   L   L   1940   0   25   L   1926   31   6   W   1980   13   L   1940   0   25   L   1926   31   6   W   1980   13   10   W   1941   13   33   L   1927   28   0   W   1981   27   17   W   1948   6   33   L   1928   46   0   W   1981   27   17   W   1948   6   33   L   1928   46   0   W   1981   27   17   W   1948   6   20   L   1929   20   0   W   1984   24   35   L   1951   20   20   T   1931   0   6   L   1985   7   26   L   1955   0   19   L   1935   0   19   L   1955   0   19   L   10   10   10   10   10   10   10				VV								
TUP	101.	80	19									
TUP												
YEAR		TITO										
YEAR         EU         IUP         1983         21         23         L         1965         14         13         F           1926         16         6         W         1984         17         52         L         1966         7         41         L           1927         16         0         W         1985         9         35         L         1967         7         28         L           1928         31         0         W         1986         10         28         L         1968         13         37         L           1929         0         8         L         1987         17         28         L         1969         0         24         L           1930         27         0         W         TOT.         547         1068         1970         10         6         W           1931         0         27         L         1971         24         17         W           1931         0         27         L         1971         24         17         W           1932         0         10         L         1972         9         10		101	_					_				_
1926	MEAD											
1927       16       0       W       1985       9       35       L       1967       7       28       L         1928       31       0       W       1986       10       28       L       1968       13       37       L         1929       0       8       L       1987       17       28       L       1969       0       24       L         1930       27       0       W       TOT.       547       1068       1970       10       6       W         1931       0       27       L       1971       24       17       W         1932       0       10       L       1972       9       10       L         1933       0       15       L       KUTZTOWN       1973       23       22       W         1934       0       33       L       1988 - First Meeting       1974       21       21       T         1935       0       54       L       1975       30       0       W         1937       0       31       L       CLARION UNIV.       1977       6       10       L         1938				***								
1928       31       0       W       1986       10       28       L       1968       13       37       L         1929       0       8       L       1987       17       28       L       1969       0       24       L         1930       27       0       W       TOT.       547       1068       1970       10       6       W         1931       0       27       L       1971       24       17       W         1932       0       10       L       1972       9       10       L         1933       0       15       L       KUTZTOWN       1973       23       22       W         1934       0       33       L       1988 - First Meeting       1974       21       21       T         1935       0       54       L       1976       25       20       W         1937       0       31       L       CLARION UNIV.       1977       6       10       L         1938       0       13       L       25-32-2       1978       7       42       L         1939       0       20       L												
1929       0       8       L       1987       17       28       L       1969       0       24       L         1930       27       0       W       TOT.       547       1068       1970       10       6       W         1931       0       27       L       1971       24       17       W         1932       0       10       L       1972       9       10       L         1933       0       15       L       KUTZTOWN       1973       23       22       W         1934       0       33       L       1988 - First Meeting       1974       21       21       T         1935       0       54       L       1975       30       0       W         1936       6       15       L       1976       25       20       W         1937       0       31       L       CLARION UNIV.       1977       6       10       L         1938       0       13       L       25-32-2       1978       7       42       L         1939       0       20       L       YEAR       EU       CU       1979						-						_
1930       27       0       W TOT.       547       1068       1970       10       6       W         1931       0       27       L       1971       24       17       W         1932       0       10       L       1972       9       10       L         1933       0       15       L       KUTZTOWN       1973       23       22       W         1934       0       33       L       1988 - First Meeting       1974       21       21       T         1935       0       54       L       1975       30       0       W         1936       6       15       L       1976       25       20       W         1937       0       31       L       CLARION UNIV.       1977       6       10       L         1938       0       13       L       25-32-2       1978       7       42       L         1939       0       20       L       YEAR       EU       CU       1979       0       13       L         1940       0       25       L       1926       31       6       W       1980       13 <td></td>												
1931       0       27       L       1971       24       17       W         1932       0       10       L       1972       9       10       L         1933       0       15       L       KUTZTOWN       1973       23       22       W         1934       0       33       L       1988 - First Meeting       1974       21       21       T         1935       0       54       L       1975       30       0       W         1936       6       15       L       1976       25       20       W         1937       0       31       L       CLARION UNIV.       1977       6       10       L         1938       0       13       L       25-32-2       1978       7       42       L         1939       0       20       L       YEAR       EU       CU       1979       0       13       L         1940       0       25       L       1926       31       6       W       1980       13       10       W         1941       13       33       L       1927       28       0       W								L				
1932       0       10       L       1972       9       10       L         1933       0       15       L       KUTZTOWN       1973       23       22       W         1934       0       33       L       1988 - First Meeting       1974       21       21       T         1935       0       54       L       1975       30       0       W         1936       6       15       L       1976       25       20       W         1937       0       31       L       CLARION UNIV.       1977       6       10       L         1938       0       13       L       25-32-2       1978       7       42       L         1939       0       20       L       YEAR       EU       CU       1979       0       13       L         1940       0       25       L       1926       31       6       W       1980       13       10       W         1941       13       33       L       1927       28       0       W       1981       27       17       W         1948       6       33       L					TOT.	547	1068					
1933       0       15       L       KUTZTOWN       1973       23       22       W         1934       0       33       L       1988 - First Meeting       1974       21       21       T         1935       0       54       L       1975       30       0       W         1936       6       15       L       1976       25       20       W         1937       0       31       L       CLARION UNIV.       1977       6       10       L         1938       0       13       L       25-32-2       1978       7       42       L         1939       0       20       L       YEAR       EU       CU       1979       0       13       L         1940       0       25       L       1926       31       6       W       1980       13       10       W         1941       13       33       L       1927       28       0       W       1981       27       17       W         1948       6       33       L       1928       46       0       W       1982       20       22       L												
1934         0         33         L         1988 - First Meeting         1974         21         21         T           1935         0         54         L         1975         30         0         W           1936         6         15         L         1976         25         20         W           1937         0         31         L         CLARION UNIV.         1977         6         10         L           1938         0         13         L         25-32-2         1978         7         42         L           1939         0         20         L         YEAR         EU         CU         1979         0         13         L           1940         0         25         L         1926         31         6         W         1980         13         10         W           1941         13         33         L         1927         28         0         W         1981         27         17         W           1948         6         33         L         1928         46         0         W         1982         20         22         L           1949												
1935       0       54       L       1975       30       0       W         1936       6       15       L       1976       25       20       W         1937       0       31       L       CLARION UNIV.       1977       6       10       L         1938       0       13       L       25-32-2       1978       7       42       L         1939       0       20       L       YEAR       EU       CU       1979       0       13       L         1940       0       25       L       1926       31       6       W       1980       13       10       W         1941       13       33       L       1927       28       0       W       1981       27       17       W         1948       6       33       L       1928       46       0       W       1981       27       17       W         1949       6       20       L       1929       20       0       W       1983       28       8       W         1950       6       18       L       1930       68       0       W       198		0										
1936         6         15         L         1976         25         20         W           1937         0         31         L         CLARION UNIV.         1977         6         10         L           1938         0         13         L         25-32-2         1978         7         42         L           1939         0         20         L         YEAR         EU         CU         1979         0         13         L           1940         0         25         L         1926         31         6         W         1980         13         10         W           1941         13         33         L         1927         28         0         W         1981         27         17         W           1948         6         33         L         1928         46         0         W         1982         20         22         L           1949         6         20         L         1929         20         0         W         1983         28         8         W           1950         6         18         L         1930         68         0         W		0	33	L	19	88 - First	Meeting		1974	21	21	T
1937         0         31         L         CLARION UNIV.         1977         6         10         L           1938         0         13         L         25-32-2         1978         7         42         L           1939         0         20         L         YEAR         EU         CU         1979         0         13         L           1940         0         25         L         1926         31         6         W 1980         13         10         W           1941         13         33         L         1927         28         0         W 1981         27         17         W           1948         6         33         L         1928         46         0         W 1982         20         22         L           1949         6         20         L         1929         20         0         W 1983         28         8         W           1950         6         18         L         1930         68         0         W 1984         24         35         L           1951         20         20         T         1931         0         6         L		0	54	L					1975		0	
1938       0       13       L       25-32-2       1978       7       42       L         1939       0       20       L       YEAR       EU       CU       1979       0       13       L         1940       0       25       L       1926       31       6       W       1980       13       10       W         1941       13       33       L       1927       28       0       W       1981       27       17       W         1948       6       33       L       1928       46       0       W       1982       20       22       L         1949       6       20       L       1929       20       0       W       1983       28       8       W         1950       6       18       L       1930       68       0       W       1984       24       35       L         1951       20       20       T       1931       0       6       L       1985       7       26       L         1952       0       7       L       1932       27       0       W       1986       48       21		6	15							25	20	W
1939         0         20         L         YEAR         EU         CU         1979         0         13         L           1940         0         25         L         1926         31         6         W         1980         13         10         W           1941         13         33         L         1927         28         0         W         1981         27         17         W           1948         6         33         L         1928         46         0         W         1982         20         22         L           1949         6         20         L         1929         20         0         W         1983         28         8         W           1950         6         18         L         1930         68         0         W         1984         24         35         L           1951         20         20         T         1931         0         6         L         1985         7         26         L           1952         0         7         L         1932         27         0         W         1986         48         21         W<	1937	0		L	C	LARION	I UNIV.		1977	6	10	L
1940       0       25       L       1926       31       6       W       1980       13       10       W         1941       13       33       L       1927       28       0       W       1981       27       17       W         1948       6       33       L       1928       46       0       W       1982       20       22       L         1949       6       20       L       1929       20       0       W       1983       28       8       W         1950       6       18       L       1930       68       0       W       1984       24       35       L         1951       20       20       T       1931       0       6       L       1985       7       26       L         1952       0       7       L       1932       27       0       W       1986       48       21       W         1953       7       14       L       1933       4       6       L       1987       24       48       L         1954       13       28       L       1934       0       13       L<		0	13	L			2-2		1978	7	42	L
1941       13       33       L       1927       28       0       W       1981       27       17       W         1948       6       33       L       1928       46       0       W       1982       20       22       L         1949       6       20       L       1929       20       0       W       1983       28       8       W         1950       6       18       L       1930       68       0       W       1984       24       35       L         1951       20       20       T       1931       0       6       L       1985       7       26       L         1952       0       7       L       1932       27       0       W       1986       48       21       W         1953       7       14       L       1933       4       6       L       1987       24       48       L         1954       13       28       L       1934       0       13       L       TOT.       853       931         1955       0       19       L       1935       0       19       L	1939	0	20	L	YEAR	EU	CU		1979	0	13	L
1948       6       33       L       1928       46       0       W       1982       20       22       L         1949       6       20       L       1929       20       0       W       1983       28       8       W         1950       6       18       L       1930       68       0       W       1984       24       35       L         1951       20       20       T       1931       0       6       L       1985       7       26       L         1952       0       7       L       1932       27       0       W       1986       48       21       W         1953       7       14       L       1933       4       6       L       1987       24       48       L         1954       13       28       L       1934       0       13       L       TOT.       853       931         1955       0       19       L       1935       0       19       L	1940	0	25	L	1926	31	6	W	1980	13	10	W
1948       6       33       L       1928       46       0       W       1982       20       22       L         1949       6       20       L       1929       20       0       W       1983       28       8       W         1950       6       18       L       1930       68       0       W       1984       24       35       L         1951       20       20       T       1931       0       6       L       1985       7       26       L         1952       0       7       L       1932       27       0       W       1986       48       21       W         1953       7       14       L       1933       4       6       L       1987       24       48       L         1954       13       28       L       1934       0       13       L       TOT.       853       931         1955       0       19       L       1935       0       19       L	1941	13	33	L	1927	28	0	W	1981	27	17	W
1950     6     18     L     1930     68     0     W     1984     24     35     L       1951     20     20     T     1931     0     6     L     1985     7     26     L       1952     0     7     L     1932     27     0     W     1986     48     21     W       1953     7     14     L     1933     4     6     L     1987     24     48     L       1954     13     28     L     1934     0     13     L     TOT.     853     931       1955     0     19     L     1935     0     19     L	1948			L		46	0	W	1982	20	22	L
1950     6     18     L     1930     68     0     W     1984     24     35     L       1951     20     20     T     1931     0     6     L     1985     7     26     L       1952     0     7     L     1932     27     0     W     1986     48     21     W       1953     7     14     L     1933     4     6     L     1987     24     48     L       1954     13     28     L     1934     0     13     L     TOT.     853     931       1955     0     19     L     1935     0     19     L	1949			L			0	W				W
1951     20     20     T     1931     0     6     L     1985     7     26     L       1952     0     7     L     1932     27     0     W     1986     48     21     W       1953     7     14     L     1933     4     6     L     1987     24     48     L       1954     13     28     L     1934     0     13     L     TOT.     853     931       1955     0     19     L     1935     0     19     L												
1952     0     7     L     1932     27     0     W     1986     48     21     W       1953     7     14     L     1933     4     6     L     1987     24     48     L       1954     13     28     L     1934     0     13     L     TOT.     853     931       1955     0     19     L     1935     0     19     L												
1953 7 14 L 1933 4 6 L 1987 <u>24 48</u> L 1954 13 28 L 1934 0 13 L TOT. 853 931 1955 0 19 L 1935 0 19 L							_					
1954 13 28 L 1934 0 13 L TOT. 853 931 1955 0 19 L 1935 0 19 L												
1955 0 19 L 1935 0 19 L		-				-				853		-
										000	,,,	
47./U U I I I I I I I I I I I I I I I I I I	1956	6	14	Ĺ	1936	40	0	w				

100				4000						••	
LOC	2K HAV 16-13	EN UNI	V.	1983 1984	44 36	16 14	W	1987 TOT.	8 <del>17</del>	$8\frac{28}{77}$	L
YEAR	<u>EU</u>	LHU		1985	24	21	W	101.	010	0//	
1958	26	33	L	1986	66	53	W	ar m			
1959	36	13	w	1987 TOT.	5 <del>53</del>	18 599	L	SLIP	PERY RO 15-35	OCK UN	IV.
1960	6	33	" L	101.	333	377		YEAR	<u>EU</u>	SRU	
1961	7	7 /	T					1926	0	19	L
1962	28	14,	W	CA	LIFORNI			1927	0	32	Ļ
1963	16	14	W	VEAD	20-32	-2 <sub>CI</sub>		1927 1928 1929	0 7	18 14	L L
1964	22	25	L	<b>YEAR</b> 1927	EU 27	CU 7	W	1930	0	7	L
1965	14	′27	L	1928	13	6	w	1931	7	.0	W
1966	14	17	L	1929	19	0	W	1932 1933	0	15 12	L
1967	6	30	L	1930 1931	18	0 7	W L	1934	ŏ	49	Ĭ.
1968	21	56	L	1932	6	ó	w	1935	0	72	Ĺ
1969	33	41	L	1933	0	10		1939	0	40	Ļ
1970 1971	34 42	21 26	W	1934	6	19	Ļ	1940 1941	7	27 12	L
1971	56	19	W	1935 1936	0	14 12	L	1942	ŏ	26	Ľ
1973	25	27	L	1937	ŏ	0	Ť	1946	0	19	L
1974	14	0	W	1938	6	18	LLLLTLLL	1947 1948	0	23	
1975	52 45	0	W	1939 1940	0 13	20	L	1948	0 6	20 27	Ĭ.
1976 1977	45 14	15 20	W	1940	31	10	w	1950	7	39	Ĺ
1978	31	21	w	1948	0	19		1951	6	13	L L T L L
1979	7	24	L	1949	12	25		1952 1953	13 6	20 6	누
1980 1981	6 13	7	Ļ	1950 1951	7	14	Ļ	1954	ŏ	6	Ĺ.
1982	34	14 7	L W	1952	ő	32 12	Ĭ.	1955	14	33	Ĺ
1983	58	7	ŵ	1953	6	7	Ĺ	1956	13	0	w
1984	45 27	25 22	W	1954	7	20	Ļ	1957 1958	33	0 6	W
1985 1986	27 30	22 21	W	1955 1956	0 19	20	W	1959	12	13	Ĺ
1987	31	21	w	1958	0	13	L	1960	7	13	L
1987 TOT.	775	597	•••	1959	0	41	Ī	1961	6	36	Ļ
•				1960	13	21	Ļ	1962 1963	ó	10 14	Į.
SHIPE	PENSBU	RG UNI	V.	1961 1962	19 6	26 27	LLLLLLLFLLLT	1964	6 7 0 3 3 7	3	TLLLLLTLTW
	10-16	-1	•	1963	14	21	Ĺ	1965	3	13	L
YEAR	EU	SU		1964	0	14	F	1966 1967	7	7	W
1957 1962	14 20	20 27	L	1965 1966	38 7	21	r	1968	ó	16	Ľ
1963	8	12	Ľ	1967	17	35 49	Ľ	1969	40	13	W
1964	13	41	L	1968	7	35	L	1970 1971	24 49	0 21	W
1965 1966	35	26 42	F	1969 1970	16 28	16 7	T W	1972	7	7	T
1967	0 12	33	L	1971	47	7	W	1973	3 7	17	W T L T W
1968	0	23	L	1972	40	20	W	1974	7	7	T
1969	24	14	W	1973	47	13	W	1975 1976	24 19	19 24	L
1970 1971	35 42	15 16	W	1974 1975	27 28	14 14	W	1977	25	13	$\bar{\mathbf{w}}$
1972	42	14	L.	1976	35	7	w	1978	17	13	W
1973	38	28	$\tilde{\mathbf{w}}$	1976 1977	30	28	W	1979 1980	13	14	L
1974	0	19	L,	1978 1979	7	28	L	1980	0 12	15	Į.
1975 1976	21 24	16	W	1979	31	7 13	W	1982	10	39 7	w
1977	7	28 17	Ĺ	1981	17 3 58	9	L	1982 1983 1984	28	20	W
1977 1978	15	23	L	1982	58	20	W	1984	31	26	W
1979	18 22	28	L	1983 1984	19	24 14	L W	1986	32 24	21 14	L W W W W
1979 1980 1981	0	23 28 22 17	L L L T L	1985	20 9 29	14	Ľ	1985 1986 1987	35	$\frac{36}{1012}$	Ĺ
1982	10	6	w	1985 1986	29	24	$\tilde{\mathbf{w}}$	TOT.	583	$101\overline{2}$	

# RECORDS, POINTS AND PERCENTAGES

	YEAR	PF	PA	REC	PCT	50. 51.
1.	1926	88	53	3-3	.500	52.
2.	1927	83	38	4-1	.806	53.
3.	1928	212	30	5-2	.714	54.
4.	1929	46	76	2-4	.333	55.
5.	1930	131	86	3-4	.429	56.
6.	1931	19	80	1-5	.167	57.
7.	1932	40	25	3-2	.600	58.
8.	1933	11	118	1-6	.143	
9.	1934	6	154	0-6	.000	
10.	1935	0	224	0-6	.000	
11.	1936	59	88	1-4	.200	
12.	1937	6	98	0-4-1	.000	
13.	1938	18	72	1-4	.200	1.
14.	1939	39	131	1-6	.143	1.
15.	1940	27	191	0-7 2-2-1	.500	3.
16.	1941	80	45 154	0-6	.000	4.
17.	1946	7	154	1-6	.143	4.
18.	1947	19	146	1-0	.125	4.
19.	1948	20	139	1-5-2	.167	7.
20.	1949	62 82	119	3-4	.429	7.
21.	1950	45	116	0-5-1	.000	9.
22.	1951	83	73	3-4	.429	10.
23.	1952 1953	135	93	3-5-1	.375	
24.	1953	79	147	1-6	.143	
25. 26.	1954	44	193	1-8	.111	
27.	1955	173	103	5-4	.555	
28.	1957	139	53	3-4	.429	
29.	1958	131	111	4-4-1	.500	
30.	1959	117	127	3-4-1	.429	
31.	1960	91	114	3-4-1	.429	
32.	1961	139	114	4-3-1	.571	
33.	1962	116	113	3-5	.375	
34.	1963	84	123	2-6	.250	
35.	1964	113	129	2-5-1	.286	
36.	1965	204	132	6-2-1	.750	
37.	1966	42	224	1-6-1	.143	
38.	1967	81	224	2-7	.222	
39.	1968	114	307	2-7	.222	
40.	1969	194	203	4-4-1	.500	
41.	1970	237	89	9-1	.900	
42.	1971	355	155	9-1	.900	
43.	1972	167	158	3-5-1	.375	
44.	1973	168	182	4-4-1	.500	
45.	1974	131	127	5-2-2	.715	
46.	1975	259	156	8-3	.727	
47.	1976	273	174	6-4	.600	
48.	1977	139	123	3-6-1	.333	
49.	1978	167	247	3-6-1	.333	



148 84

84

110

144

210

209

.750

.400

.819

.800

.800 .555

6-2-1

4-6

9-2

8-2

8-2

5-4-1

7-3

1979

1980

1981

1982

1983

1984

1985

131

155

178 294

412

353

217



## CHECKING THE RECORDS

#### INDIVIDUAL.

#### LONGEST SCORING PLAYS RUN FROM SCRIMMAGE

91, Joe Sanford vs. Waynesburg, 1971 91. Al Raines vs. Wavnesburg, 1971 PASS

92. Tim Beacham from Steward Avers vs. Shippensburg, 1980

87. Jim Romaniszyn from Scott McKissock vs. West Chester, 1971

FIELD GOAL.

52, Darren Weber vs. IUP 1987

49. Rich Ruszkiewicz vs. Clarion, 1982

47, Rich Ruszkiewicz vs. Bloomsburg, 1981

47, Rich Ruszkiewicz vs. California, 1979 **PUNT RETURN** 

85, Jack McCurry vs. Shippensburg, 1971 82, Tim Beacham vs. Clarion, 1980

80. Flovd Faulkner vs. California, 1986

KICKOFF RETURN

100, Cleveland Pratt vs. Lock Haven, 1987 100, Eric Bosley vs. West Liberty, 1984 98. Tim Beacham vs. Millersville, 1977

INTERCEPTION RETURN

102, Jack Case vs. Brockport, 1962 FUMBLE RETURN

80. Bob Cicerchi vs. Millersville, 1980

#### RUSHING

MOST YARDS GAINED

Game - 295, Al Raines vs. Lock Haven.

1/2 Game - 218, Al Raines vs. Lock Haven, 1969

Season - 1358, Al Raines, 1971; 1239, Dave Green, 1975

Career - 3399. Al Raines, 1969-70-71 LEADING RUSHING AVERAGES

Season - 138.8, Al Raines, 1970 (6 games) 135.8, Al Raines, 1971 (10 games)

Per Carry - 8.7, Al Raines, 1971; 7.2, Bob Klenk, 1983; 6.5, Floyd Faulkner, 1986 Career - 6.7, Al Raines, 1969-71

MOST CARRIES

Game - 36, Jim Romaniszyn vs. West Chester, 1970

Season - 217, Dave Green, 1975 Career - 506, Al Raines, 1969-71 361, Dave Green, 1975-76

PASSING

MOST YARDS GAINED

Game - 376. Scott Dodds vs. Fairmont State 1986

300. Blair Hrovat vs. California, 1982 275. Mike Hill vs. California, 1976

271, Scott Dodds vs. Lock Haven, 1986 Season - 1903, Jim Ross, 1987: 1752

Scott Dodds, 1986: 1702, Blair Hrovat,

Career - 5103, Blair Hroyat, 1981-84 MOST COMPLETIONS

Game - 25. Scott Dodds vs. Lock Haven, 1986

23. Scott Dodds vs. Fairmont State, 1986

21. Scott Dodds vs. West Chester, 1986 20. Scott Dodds vs. Mansfield, 1986

Season - 153. Scott Dodds. 1986: 147, Jim Ross, 1987; 111, Scott Dodds, 1985:

Career - 309, Blair Hrovat, 1981-84 276, Scott Dodds, 1983-86

MOST TOUCHDOWN PASSES

Game - 5. Scott Dodds vs. Fairmont State. 1986: 4. Blair Hrovat vs. Buffalo St. and Mercyhurst, 1983; vs. California, 1982.

Season - 19, Blair Hrovat, 1983; 17, Scott Dodds, 1986

Career - 49. Blair Hrovat, 1981-84 31, Scott Dodds, 1984-86 21, Jude Basile, 1973-75

MOST ATTEMPTS

Game - 42, Tom Mackey vs. Clarion, 1968 Season - 276, Jim Ross, 1987; 243, Scott Dodds, 1986; 216, Scott Dodds, 1985 Career - 618. Blair Hrovat, 1981-84

#### PASS RECEIVING

MOST YARDS GAINED

Game - 248, Tim Beacham vs. Univ. of Buffalo, 1980 (10 rec.) Season - 972, Howard Hackley, 1976

Career - 2467, Howard Hackley, 1973-76 1712, Tim Beacham, 1977-80

#### MOST RECEPTIONS

Game - 10, Bob Jahn vs. California, 1978 10. Tim Beacham vs. Fairmont, 1979 10, Tim Beacham vs. Univ. of Buffalo, 1980

Season - 47, Howard Hackley, 1976 Career - 135, Howard Hackley, 1973-76

#### MOST TOUCHDOWN RECEPTIONS

Game - 3. Bob Suren vs. Lock Haven, 1986

3. Eric Boslev vs. Buffalo State, 1983

3. Mike Romeo vs. Eureka, 1971

3 Tim Beacham vs. Univ. of Buffalo. 1980

Season - 9, Howard Hackley, 1976

Career - 18, Howard Hackley, 1973-76

14. Tim Beacham, 1977-80

10. Jim Romaniszyn, 1970-72

#### TOTAL OFFENSE MOST YARDS GAINED

Game - 358, Scott Dodds vs. Fairmont State. 1986

340. Blair Hrovat vs. Lock Haven, 1982 318. Al Raines vs. Lock Haven, 1969

Season - 1938. Blair Hrovat, 1983: 1931. Blair Hroyat, 1982: 1863, Scott Dodds, 1986

Career - 6070, Blair Hrovat, 1981-84 MOST PLAYS

Game - 48. Tom Mackey vs. Clarion, 1968

Season - 342, Blair Hrovat, 1983 Career - 995, Blair Hrovat, 1981-84

#### PUNTING

HIGHEST AVERAGE

Game - 46.4. Frank Berzansky vs. Clarion, 1971 (5 punts)

Season - 41.9, Mike Raynard, 1987 (48) 40.5, Kevin Conlan, 1984 (42)

39.4. Dan Fiegl, 1976 (57) Career - 38.5, Dan Fiegl, 1975-77

Longest - 82, Kevin Conlan vs. Clarion, 1983

#### **PUNT RETURNS**

MOST YARDS RETURNED

Season - 540, Birt Duncan, 1961 (15 ret.) Career - 540, Birt Duncan, 1961

#### KICKOFF RETURNS

MOST YARDS RETURNED

Season - 757, Eric Bosley, 1984 (27.0) 700, Cleveland Pratt, 1987 (26.9) Career - 1247, Eric Bosley, 1984 (24.0)

#### SCORING

MOST POINTS

Game - 30, Jim Romaniszyn vs. Lock Haven, 1972

Season - 98, Al Raines, 1971 Career - 236, Al Raines, 1969-71

#### MOST TOUCHDOWNS

Game - 5. Jim Romaniszyn vs. Lock Haven.

4 Al Raines vs. Lock Haven, 1970

4. Bob Mengerink vs. Slipperv Rock, 1971

Season - 16, Al Raines 1971 Career - 39, Al Raines, 1969-71

MOST FIELD GOALS Game - 4. Jim Trueman vs. Central Connecticut, 1985

3. Jim Trueman vs. Shippensburg, 1984

3 Tom Rockwell vs. Lock Haven, 1969

3. Frank Berzansky vs. Waynesburg, 1972

3. Rich Ruszkiewicz vs. Shippensburg and California, 1980: New Haven, 1982: New Haven, 1981

Season - 15, Rich Ruszkiewicz, 1982; 12, Rich Ruszkiewicz, 1981; 11, Rich Ruszkiewicz, 1980: 11. Jim Trueman.

Career - 43, Rich Ruszkiewicz, 1979-82 36. Jim Trueman, 1983-86

MOST EXTRA POINTS KICKED

Game - 9. Jim Trueman vs. Shippensburg,

8. Jim Trueman vs. District of Columbia, 1984

Season - 42, Jim Trueman, 1984 Career - 138, Jim Trueman, 1983-86

Most Consecutive - 41, Jim Trueman, 1984

29. Larry Littler, 1974-75

#### DEFENSE

MOST PASSES INTERCEPTED

Game - 4. Dan DiTullio vs. Shippensburg,

Season - 8, Dave Parker, 1982; 8, Jack McCurry, 1971

Career - 13, Ken Petardi, 1976-79 12. John Walker, 1971-73

12, Ron Miller, 1977-80 12, Dave Parker, 1980-83

MOST TACKLES

Game - 30, Rick Iorfido vs. Indiana, 1972 Season - 200, Jim Krentz, 1978; 182, Greg Sullivan, 1977; 171, Rick Iorfido, 1972

Career - 572, Jim Krentz, 1975-78 429, Greg Sullivan, 1974-77

428, Ron Gooden, 1974-77

MOST SACKS

Game - 7, Ron Link vs. California, 1981

Season - 15, Ron Link, 1981

Career - 27, Ron Link, 1977-78-80-81

#### **TEAM**

SCORING
MOST POINTS SCORED
Game - 83 vs. Alliance, 1928; 74 vs. Mercyhurst, 1983
1/2 Game - 43 vs. Mercyhurst, 1983; 42 vs.
Shippensburg, 1971
Season - 412 by 1983 team
Best Scoring Average - 41.2 by 1983 team

RUSHING
MOST YARDS GAINED
Game - 549 vs. Waynesburg, 1971
Season - 3078 by 1971 team
BEST GAME AVERAGE
307.8 by 1971 team
BEST AVERAGE PER RUSH
6.2 by 1971 team
MOST CARRIES
Game - 71 vs. California, 1979; 67 vs.
Slippery Rock, 1970

Season - 571 by 1970 team

PASSING
MOST YARDS GAINED
Game - 376 vs. Lock Haven, 1986; 327 vs.
California, 1987
Season - 1870 by 1986 team; 1793 by 1982
Leam; 1667 by 1984 team
MOST COMPLETIONS
Game - 25 vs. Lock Haven, 1986
MOST ATTEMPTS
Game - 44 vs. Clarion, 1968
Season - 315 by 1968 team
MOST TOUCHDOWN PASSES
Game - 5 vs. Fairmont State, 1986
Season - 19 by 1983 team; 19 by 1986 team

MOST YARDS GAINED
Game - 606 vs. Shippensburg, 1986; 605 vs.
Lock Haven, 1983
Season - 4611 by 1983 team; 4244 by 1971
team

PASS INTERCEPTIONS MOST INTERCEPTED Game - 6 vs. Shippensburg, 1983 Season - 26 by 1971 team

TOTAL OFFENSE

DEFENSE
FEWEST POINTS YIELDED
Season - 40 by 1928 team
FEWEST RUSHING YARDS YIELDED
Game - Minus 67 vs. Curry, 1965
Season - 645 by 1970 team
FEWEST PASS COMPLETIONS
Game - 0 (numerous times)
Season - 37 by 1965 team
FEWEST PASSING YARDS YIELDED
Game - 0 (numerous times)
Season - 441 by 1973 team

CONSECUTIVITY
MOST CONSECUTIVE WINS
18, 1970-72 (regular season)
MOST CONSECUTIVE GAMES WITHOUT
A LOSS
21, 1969-72 (regular season)
MOST CONSECUTIVE CONFERENCE
GAMES WITHOUT A LOSS
13, 1969-72
MOST CONSECUTIVE ROAD VICTORIES
15, 1981-84

**ALL-TIME BESTS** MOST WINS IN A SEASON 9 by 1982 and 1970 teams BEST OFFENSIVE AVERAGE 461.1 by 1983 team BEST DEFENSIVE RUSHING AVERAGE Game - 56.0 by 1957 team Rush - 1.7 by 1970 team BEST TOTAL DEFENSIVE AVERAGE Game - 199.3 by 1970 team BEST DEFENSIVE SCORING AVERAGE 4.3 by 1928 team (7 games) NUMBER OF WINNING SEASONS 16 50th WIN - Ashland College (45-6), 1957 100th WIN - California (47-7), 1971

150th WIN - California (58-20), 1982

## SCOTS AGAINST THEIR OPPONENTS

Service Control of the Control of th		mom. r			
COLL EGE	INITIAL	TOTAL	WON	LOCT	TIED
COLLEGE	GAME	GAMES	WON	LOST	TIED
Alfred University	1928 (L, 2-6) 1930 (L, 0-12)	1 2 9 5 4 2 2 13	0 2 5 3 1 2 2 7	$\frac{1}{0}$	0
Allegheny Alliance	1936 (L, 0-12) 1926 (W, 41-0)	á	5	4	ŏ
Ashland	1953 (W, 52-7)	5	3	$\vec{2}$	ŏ
Baldwin-Wallace	1965 (T, 13-13)	4	1	$\bar{2}$	
Bloomsburg	1981 (W 25-9)	2	2	0	0
Bridgewater	1964 (W, 47-0) 1948 (W, 7-0)	2	2	4 2 2 0 0 5 0	0
Brockport State	1948 (W, 7-0)	13	7	2	1
Buffalo State	1983 (W, 59-0) 1928 (W, 37-0)	1 2	3	Ŏ	Ŏ
Buffalo University C. W. Post	1976 (L, 13-30)	2	3	2	ŏ
California (Pa.)	1927 (W. 27-6)	1 3 2 54	20	32	2
Canisius	1930 (L. 6-39)	1	0	1	0
Carnegie Tech	1954 (L, 6-26)	1	0		0
Case Tech	1955 (L, 0-19)	2	1 3 1	1	o O
Central Connecticut	1970 (W, 17-0) 1967 (L, 12-13)	4	3	1	Ď.
Cheyney Clarion	1967 (L, 12-13) 1926 (W, 31-6)	59	25	32	2
Cortland (NY)	1972 (L, 9-14)	1 1 2 4 2 59 2 1		1	õ
Curry	1965 (W. 48-0)	1	1	0	. 0
District of Columbia	1984 (W, 58-10)		1	0	0
Duquesne University	1929 (L, 0-14) 1967 (L, 6-33)	1	0	1	o O
East Stroudsburg	1967 (L, 6-33) 1971 (W, 57-0)	6 1	1	4	Ŏ
Eureka Fairmont State	1973 (T, 0-0)	10	2	0 6	2
Findlay	1947 (L, 12-34)	1	õ	ĭ	ō
Frederick	1961 (L. 6-14)	1	2 1 2 0 0 2 5 4	1	0 1 0 0 0 0 0 0 0 0 0 0 0 0 0 0 0 0 0 0
Frostburg State	1976 (W, 53-13) 1952 (W, 19-0)	2	2	Õ	0
Geneva	1952 (W, 19-0)	1 2 6 7	2	1	o O
Grove City Hiram	1933 (L, 0-49) 1959 (T, 6-6)	í	0	3	1
Indiana (Pa.)	1926 (W, 16-0)	55	15	37	3
John Caroll University	1955 (L. 0-32)	55 3 2 1	1	37 2 1	ŏ
Kent State University	1926 (L, 0-12) 1974 (W, 22-21)	2	1	1	0
Kenyon College	1974 (W, 22-21)		1	0	0
Liberty University	1987 (L, 8-13)	1	0	13	0
Lock Haven	1958 (L, 26-33) 1960 (L, 6-12)	30	16 1	13	1
Lycoming Mansfield	1935 (L, 0-20)	222	10	11	ĭ
Mercyhurst	1982 (W. 38-8)	2		Ô	Ô
Michigan Tech	1964 (L, 7-8)	1	0	1	0
Millersville	1977 (L, 12-24)	4	1	$\frac{1}{3}$	0
Muskingum	1978 (L, 10-23)	2	1	0	O O
New Haven Ohio Northern University	1981 (W, 51-19) 1968 (W, 27-26)	3	2 2 1	i	Ŏ
Saginaw Valley	1975 (W, 21-0)	2	í	i	ŏ
Shippensburg	1957 (L. 14-20)	27	10		ĭ
Slippery Rock	1926 (L, 0-19)	56	15	35	6
Shepherd St. Francis	1957 (L, 6-7)	2	0	2	0
St. Francis	1953 (L, 6-13)	1	0	1	Ŏ
St. Vincent Thiel	1929 (L, 0-40) 1933 (L, 0-26)	ó	1	8	Ŏ
Waynesburg	1957 (L, 7-13)	3	2	1	ŏ
Wayne State	1957 (L, 7-13) 1985 (T, 23-23)	1 4 2 2 3 27 56 2 1 2 9 3 2 4 4	ī	Ô	0 0 0 0 0 0 1 6 0 0 0 0
West Chester	1970 (W, 14-6)	4	1	3	0
West Liberty	1926 (L, 0-10)	4	2	16 35 2 1 2 8 1 0 3 2	0 0
West Virginia Wesleyan	1975 (W, 21-7)	3	1 1 1 2 3 2	12	0
Westminster	1930 (L, 12-19)				
TOTALS		468	186	260	22
		7			

# **ALL-TIME SCORES 1959-1987**

			0 1707 1707		
	1959 (3-4-1)		1963 (2-6)	0	Chinnonchura 42
				7	Shippensburg42
ESC	Coach: Bob Thurbon	ESC	Coach: Jim Hazlett	* 7	Geneva0
0	Opp.	*27	Opp.		California <u>35</u>
12	Clarion	* 0	Grove City7	42	224
	Slippery Rock13		Slippery Rock14		1067 (0.7)
32 23	Indiana12 St. Vincent29	* 6	Indiana41		1967 (2-7)
36	Lock Haven13	16	Clarion7		oach: William Cutcher
6		* 8	Lock Haven14	ESC	Opp.
8	Hiram6 Mansfield0	6	Shippensburg12	12 * 6	Cheyney
0	California41	14	Brockport7 California21	* 7	East Stroudsburg33
117	127	84	123	ó	Slippery Rock6 Indiana19
11,	127	04	123	* 7	Clarion28
	1960 (3-4-1)		1964 (2-5-1)	6	Lock Haven30
	Coach: Loyal Park		Coach: Jim Hazlett	*12	Shippensburg33
ESC	Opp.	ESC	Орр.	*14	Geneva13
13	Clarion7	*47	Bridgewater0	17	California49
7	Slippery Rock13	3	Slippery Rock3	81	224
14	Indiana14	* 7	Indiana31	01	224
6	Lycoming12	14	Clarion7		1968 (2-7)
6	Lock Haven33	*22	Lock Haven25	Co	each: William Cutcher
14	John Carroll7	7	Michigan Tech8	ESC	Opp.
18	Brockport7	* 0	California14	15	East Stroudsburg49
13	California21	13	Shippensburg41	*27	Ohio Northern26
91	114	113	129	0	Slippery Rock16
				* 0	Indiana58
	1961 (4-3-1)		1965 (6-2-1)+	13	Clarion37
	Coach: Loyal Park		Coach: Jim Hazlett	*21	Lock Haven56
<b>ES</b> C	Opp.	<b>ESC</b>	Opp.	0	Shippensburg23
13	Clarion12	*13	Baldwin-Wallace13	31	Geneva7
6	Slippery Rock36	*48	Curry College0	* _7	California35
33	Indiana7	* 3	+Slippery Rock13	114	307
6	Frederick14	10	+Indiana6		
7	Lock Haven7	*14	+Clarion13		1969 (4-4-1)
20	Lycoming6	14	+Lock Haven27		oach: Bill McDonald
35	Brockport6	*35	+Shippensburg26	ESC	Opp.
19	California26	29	Bridgewater13	40	Brockport29
139	114	38	+California <u>21</u>	7	Ohio Northern27
	10/0/0/5	204	132	*40	Slippery Rock13
	1962 (3-5)		aboro was forced to for-	0	Indiana27
ECC	Coach: Jim Hazlett		s conference games due	* 0	Clarion24
ESC	Opp.	to an	ineligible player.	33	Lock Haven41
7	Grove City0		10(((1 ( 1)	*24	Shippensburg14
* 0	Slippery Rock10	C	1966 (1-6-1)	*34	Geneva12
20	Indiana14 Clarion21	ESC	each: William Cutcher	16	California <u>16</u>
*28			Opp.	194	203
20	Lock Haven14 Shippensburg27	0 7	Baldwin-Wallace68		
*28	Brockport0	* 0	Slippery Rock7		
* 6	California27	7	Indiana14 Clarion41		*Denotes Home Games
116	113	*14	Lock Haven17		Denotes nome Games
110	113	14	LOCK Havell1/		

	4050 (0.4)		
	1970 (9-1)	25	Lock Haven2
	Coach: Bill McDonald	*38	Shippensburg2
ESC	Opp.	<u>47</u>	California1
*37	Cheyney0	168	18
24	Slippery Rock0		
*31	Indiana Univ14		1974 (5-2-2)
10	Clarion6	C	oach: Bill McDonald
*34	Lock Haven21	ESC	Op
35	Shippensburg15	12	Fairmont
	PC Championship	*21	Baldwin-Wallace1
*14	West Chester6	7	Slippery Rock
	NAIA Nat. Semi-finals	* 7	Indiana2
7	Westminster20	21	Clarion
2 <del>7</del> 237	89	*14	Lock Haven
251	69		
	1071 (0.1)	0	Shippensburg1
	1971 (9-1)	22	Kenyon2
	Coach: Bill McDonald	*27	California1
ESC	Opp.	131	12
32	Waynesburg10		
*57	Eureka (Ill.)0		1975 (8-3)
*49	Slippery Rock21	C	oach: Bill McDonald
29	Indiana Univ23	<b>ESC</b>	Opp
*24	Clarion17	21	W. Va. Wesleyan
42	Lock Haven26	* 0	Fairmont2
*42	Shippensburg16	14	Baldwin-Wallace3
19	Ohio Northern0	*24	Slippery Rock1
47	California7	28	Indiana2
	PC Championship	*30	Clarion
14	West Chester35	52	Lock Haven
14 355	155	*21	Chimanahuma 1
333	133		Shippensburg1
	1070 (0.5.1)	*21	Saginaw Valley
	1972 (3-5-1)	28	California1
700	oach: Bill McDonald		PC Championship
ESC	Opp.	<u>20</u>	East Stroudsburg2
*23	Waynesburg6	259	15
7	Ashland51		
7	Slippery Rock7		1976 (6-4)
* 7	Indiana U. of Pa17	C	oach: Bill McDonald
9	Clarion10	<b>ESC</b>	Opp
*56	Lock Haven19	17	Fairmont2
* 9	Shippensburg14	*34	Cortland1
9	Cortland (NY)14	53	Frostburg1
*40	California20	19	Slippery Rock2
167	158	* 8	Indiana
107	156	25	Clarion2
	1072 (4 4 1)	*45	
0	1973 (4-4-1)		Lock Haven1
	oach: Bill McDonald	24	Shippensburg2
ESC	Орр.	*13	C.W. Post3
* 0	Fairmont0	*35	California
*11	Central Conn24	273	17
0	Ashland37		
* 3	Slippery Rock17		1977 (3-6-1)
21	Indiana U. of Pa14	C	oach: Bill McDonald
*23	Clarion22	<b>ESC</b>	Opp
			- 11

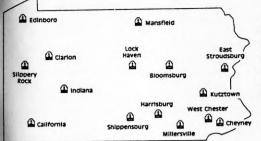
* 6 17 *19 *25 3 * 6 14 * 7 12 30 139	Fairmont       7         Saginaw Valley       21         Frostburg       0         Slippery Rock       13         Indiana       3         Clarion       10         Lock Haven       20         Shippensburg       17         Millersville       24         California       8         123
	1978 (3-6-1) Coach: Bill McDonald
ESC	Opp.
26 *10	Fairmont26 Muskingum23
*20	Millersville22
* 7	Clarion42
31	Lock Haven21
*15	Shippensburg23
7	California28
*17	Slippery Rock13
27	Indiana21
$\frac{7}{167}$	C.W. Post <u>28</u> 247
107	241
	1979 (4-6)
ESC * 0 28 6 0 * 7 18 *31 13 *13 15	Coach: Denny Creehan           Opp.           Fairmont         9           Muskingum         13           Millersville         17           Clarion         13           Lock Haven         24           Shippensburg         28           California         7           Slippery Rock         14           Indiana         9           Westminster         14           148
ESC * 0 28 6 0 * 7 18 *31 13 15 131	Coach: Denny Creehan           Opp.           Fairmont         9           Muskingum         13           Millersville         17           Clarion         13           Lock Haven         24           Shippensburg         28           California         7           Slippery Rock         14           Indiana         9           Westminster         14           1980 (6-2-1)
ESC * 0 28 6 0 * 7 18 *31 13 *13 15 131	Coach: Denny Creehan       Opp.         Fairmont       9         Muskingum       13         Millersville       17         Clarion       13         Lock Haven       24         Shippensburg       28         California       7         Slippery Rock       14         Indiana       9         Westminster       14         1980 (6-2-1)       oach: Denny Creehan
ESC * 0 28 6 0 * 7 18 *31 13 *13 15 131	Coach: Denny Creehan           Opp.           Fairmont         9           Muskingum         13           Millersville         17           Clarion         13           Lock Haven         24           Shippensburg         28           California         7           Slippery Rock         14           Indiana         9           Westminster         14           1980 (6-2-1)           oach: Denny Creehan           Opp.
ESC * 0 28 6 0 * 7 18 *31 13 *13 15 131	Coach: Denny Creehan           Opp.           Fairmont         9           Muskingum         13           Millersville         17           Clarion         13           Lock Haven         24           Shippensburg         28           California         7           Slippery Rock         14           Indiana         9           Westminster         14           1980 (6-2-1)         1980 (6-2-1)           Oach: Denny Creehan         Opp.           Westminster         0
ESC * 0 28 6 0 * 7 18 *31 13 15 131 CC ESC *24 *28	Coach: Denny Creehan           Opp.           Fairmont         9           Muskingum         13           Millersville         17           Clarion         13           Lock Haven         24           Shippensburg         28           California         7           Slippery Rock         14           Indiana         9           Westminster         14           1980 (6-2-1)         0           oach: Denny Creehan         Opp.           Westminster         0           Millersville         0
ESC * 0 28 6 0 * 7 18 *31 13 *13 15 131 CC ESC *24 *28 6	Coach: Denny Creehan           Opp.           Fairmont         9           Muskingum         13           Millersville         17           Clarion         13           Lock Haven         24           Shippensburg         28           California         7           Slippery Rock         14           Indiana         9           Westminster         14           1980 (6-2-1)         14           Oach: Denny Creehan         Opp.           Westminster         0           Millersville         0           Lock Haven         7
ESC * 0 28 6 0 * 7 18 *31 13 *13 15 131 CC ESC *24 *28 6 *22	Coach: Denny Creehan           Opp.           Fairmont         9           Muskingum         13           Millersville         17           Clarion         13           Lock Haven         24           Shippensburg         28           California         7           Slippery Rock         14           Indiana         9           Westminster         14           1980 (6-2-1)         0           oach: Denny Creehan         Opp.           Westminster         0           Millersville         0           Lock Haven         7           Shippensburg         22
ESC * 0 28 6 0 * 7 18 *31 13 *13 15 131 CC ESC *24 *28 6	Coach: Denny Creehan           Opp.           Fairmont         9           Muskingum         13           Millersville         17           Clarion         13           Lock Haven         24           Shippensburg         28           California         7           Slippery Rock         14           Indiana         9           Westminster         14           1980 (6-2-1)         0           oach: Denny Creehan         Opp.           Westminster         0           Millersville         0           Lock Haven         7           Shippensburg         22           California         13
ESC * 0 28 6 0 * 7 18 *31 13 *13 15 131 CC ESC *24 *28 6 *22 17	Coach: Denny Creehan           Opp.           Fairmont         9           Muskingum         13           Millersville         17           Clarion         13           Lock Haven         24           Shippensburg         28           California         7           Slippery Rock         14           Indiana         9           Westminster         14           1980 (6-2-1)         0           oach: Denny Creehan         Opp.           Westminster         0           Millersville         0           Lock Haven         7           Shippensburg         22

*13	Clarion <u>10</u>	48	W.Va. Wesleyan30	*16	Fairmont State20
155	84	44	Shippensburg16	217	209
		*19	California24		
	1981 (4-6)	28	Slippery Rock20		1986 (7-3)
C	Coach: Denny Creehan	*21	Indiana23		Coach: Steve Szabo
ESC	Орр.	59	Buffalo State0	EUP	Орр.
6	Fairmont13	28	Clarion8	*27	Wayne State24
*51	New Haven19	*50	Lock Haven7	*21	Mansfield28
*13	Lock Haven14	*74	Mercyhurst <u>13</u>	*24	Slippery Rock14
0	Shippensburg17	412	$1\overline{44}$	10	Indiana28
* 3	California9			9	West Chester37
12	Slippery Rock39		1984 (8-2)	*48	Clarion21
*6	Indiana7	C	oach: Denny Creehan	30	Lock Haven21
*35	Univ. of Buffalo0	EUP	Opp.	*66	Shippensburg53
27	Clarion17	40	West Liberty14	29	California24
25	Bloomsburg9	*42	W.Va. Wesleyan0	57	Fairmont State33
178	84	20	California14	321	283
	1002 (0.2.0)	*31	Slippery Rock26		200
~	1982 (9-2-0)	17	Indiana52		1987 (3-8)
	oach: Denny Creehan	40	East Stroudsburg20		Coach: Steve Szabo
ESC	Opp.	*24	Clarion35	EUP	Орр.
*34	Bloomsburg7	45	Lock Haven25	8	Liberty13
29	New Haven0	*36	Shippensburg14	21	Mansfield10
*10	Shippensburg6	*58	Dist. of Columbia10	*14	Central Conn7
58	California20	353	210	35	Slippery Rock36
*10	Slippery Rock7	000	210	*17	IUP28
6	Indiana3		1985 (5-4-1)	*28	West Chester49
33	Mansfield6		Coach: Steve Szabo	24	Clarion48
*20	Clarion22	EUP	Орр.	*31	Lock Haven21
34		23	Wayne State23	16	Shippensburg18
38	Mercyhurst8	40	Central Conn13	*17	California28
	PC Championship	* 9	California14	15	Shepherd <u>25</u>
22	East Stroudsburg 24	32	Slippery Rock21	226	283
294	110	* 9	Indiana35	220	283
	1983 (8-2)	*30	E. Stroudsburg14		
C	oach: Denny Creehan	7	Clarion26		
EUP	Opp.	*27	Lock Haven22		*Denotes Home Games
	Opp.				Denotes Home Games
*41	West Liberty3	24	Shippensburg21		

## THE COACHES AND THEIR RECORDS

NAME	SEASONS	BEST	WON	LOST	TIED	PCT.
Denny Creehan (1979-1984)	6	9-2-0, 1982	39	20	1	.658
Bill McDonald (1969-78)	10	9-1, 1970-71	54	34	7	.605
Steve Szabo (1985-1987)	3	7-3, 1986	15	15	1	.500
Loyal Park (1960-61)	2	4-3-1, 1961	7	7	2	.500
Bob Thurbon (1956-59)	4	5-4, 1956	15	16	2	.485
Sox Harrison (1926-38, 1941-42	2) 15	4-1, 1927	27	56	2	.329
Jim Hazlett (1962-65)	4	3-5, 1962	9	22	2	.288
Art McComb (1946-55)	10	3-4, 1952	14	56	4	.203
William Cutcher (1966-68)	3	2-7, 1967-68	5	20	1	.212
Orville Bailey (1939-40)	2	1-6, 1939	1	13	0	.071

# THE PENNSYLVANIA CONFERENCE



Eastern Division
Bloomsburg Univ.
Cheyney University
East Stroudsburg Univ.
Kutztown Univ.
Mansfield Univ.
Millersville Univ.
West Chester Univ.

Western Division
California Univ.
Clarion Univ.
Edinboro Univ.
IUP
Lock Haven Univ.
Shippensburg Univ.
Slippery Rock Univ.

#### 1987 ALL-CONFERENCE TEAM

Position		Player	University	Ht.	Wt.	Cl.
Tight End	(1)	Terry O'Shea	California	6-4	230	Jr.
Tackles	(2)	* Tim Grove	Slippery Rock	6-1	285	Sr.
	(-)	Mark Courtney	Edinboro	6-3	230	Jr.
Guards	(2)	Larry Wiesenbach	Clarion	6-0	230	So.
	·-/	Scott Parker	Indiana	6-2	229	Jr.
Center	(1)	Jerry Fedell	Clarion	6-2	265	Sr.
Wide Receivers	(2)	* Tony Trave	Indiana	6-2	220	Sr.
	` '	Ed Alford (Tie)	California	5-9	165	Sr.
		Ron Urbansky (Tie)	Clarion	6-3	190	Jr.
Quarterback	(1)	Doug Emminger	Clarion	5-10	175	Sr.
Running Backs	(3)	* Greg Paterra	Slippery Rock	6-0	205	Jr.
	(-/	Steve Girting	Indiana	6-2	224	Jr.
		Elbert Cole (Tie)	Edinboro	5-9	175	So.
		Bob Plummer (Tie)	Shippensburg	6-0	205	So.
Placekicker	(1)	John Sandstrom	Indiana	6-1	179	Jr.
FIRST TEAM -	` '	NSE				
Down Linemen	(4)	* Lou Weiers	Clarion	6-2	244	Sr.
	` '	Tom Kerr	Slippery Rock	5-11	215	Sr.
		Glen Richards	California	6-1	235	Sr.
		Paul Thompson	Indiana	6-2	232	Sr.
Linebackers	(4)	* Troy Jackson	Indiana	6-1	222	Sr.
	` '	Ken Raabe	Clarion	6-0	203	Sr.
		Kevin McMullan	Indiana	6-0	213	Jr.
		Mike Stephany	California	6-2	205	Jr.
Secondary	(4)	John Besic	Clarion	6-0	190	Sr.
	, ,	John Peterman	Clarion	5-10	190	Jr.
		Darren Cottrill	Indiana	6-0	185	Jr.
		Sanford Gunn (Tie)	Shippensburg	6-3	185	Fr.
		Donovan Wright (Tie)	Slippery Rock	6-3	205	So.
Punter	(1)	Mike Raynard	Edinboro	6-2	200	So.

PSAC-West "Player of the Year" - Doug Emminger, Clarion PSAC-West "Coach of the Year" - Frank Cignetti, Indiana PSAC-West "Rookie of the Year" - Sam Mannery, California \*Denotes Unanimous Choice by voting of PSAC West coaches

# PSAC FOOTBALL RECORDS

De		R RECO	RDS			. Tim Bishop	E.ST.	82-85	-,
	ssing - Most Yard				10		BLOO	M 65-67	2,126
	. Jay DeDea		M 84-8'		11	. Andre Reed	KUTZ	81-84	2,002
2		CAL	82-84	,					
	. Rich Ingold	IUP	83-83		To	tal Offense			
4		WC	85-87		1	. Kevin Russell	CAL	82-84	7,012
5		E.ST.	82-84	5,533	2	. Jay DeDea	BLOOM	M 84-87	6,384
6		CAL	66-68	5,492	3	. Jeff Petrucci	CAL	66-68	
7		E.ST.	67-69	5,197	4	. Rich Ingold	IUP	83-85	
8		EDIN	81-84	5,103	5.	. Blair Hrovat	EDIN	81-84	
9		CLAR	82-85	5,097	6.	Lynn Hieber	IUP	72-75	
	Rich Lichtel	BLOOM	M 65-67	4,953	7.	Carmen Lex	MILL	74-77	
	Lynn Hieber	IUP	72-75	4,941	8.	Al Niemela	WC	85-87	
12.	Doug Emminger	CLAR	84-87	4,926	9.	Bill Dukett	E.ST.	67-69	
					10.	Andy Baranek	E.ST.	82-84	
	ssing - Most TD'S				11.		WC	79-82	
	Jay DeDea	BLOOM	M 84-87	56	12.		SHIP	79-82	-,
2.		WC	85-87	52				., 02	5,107
3.	Jeff Petrucci	CAL	66-68	49	Mo	st Overall TD'S			
3.	Blair Hrovat	EDIN	81-84	49	1.		MILL	81-84	44
5.	Rich Ingold	IUP	83-85	48	2.	Joe Iacone	WC	60-62	
6.	Bill Dukett	E.ST.	67-69	45	3.	Ron Perkins	WC	79-82	_
6.	Tim Ebersole	SHIP	79-82		3.	Toby Barkman	E.ST.	60-63	
8.	Rich Lichtel	BLOOM			5.	Al Raines	EDIN	69-71	39
8.	Andy Baranek	E.ST.	82-84		6.	Bert Nye	WC		
10.	Mike Burke	MILL	71-74	-	7.	Larry Monsilovic		66-68	38
11.		CLAR	66-67	_	8.	Dan Cox	IUP	69-71	37
	Jack Harrington	WC	56-58	40	8.			66-69	33
	, tank manington	""	20-20	40	0.	Don Shaver	KUTZ	77-80	33
	eiving - Most Rec	eptions			Kic	k Scoring - Most	PAT'S		
	Perry Kemp	CAL	80-83	165	1.	Jim Trueman	EDIN	83-86	138
2.	Jeff Zubia	SHIP	80-83	163	2.	Barry Stevenson	WC	70-73	118
3.	Joe Senser	WC	75-78	154	3.	John Sandstrom	IUP	85-87	105
4.	Scott Benoit	E.ST.	80-83	149	4.	Jim Curley	SHIP	75-78	104
5.	Don Wilkinson	WC	66-68	148	5.	Ed Kelly	SR	73-76	100
6.	Andre Reed	<b>KUTZ</b>	81-84	142	6.	Bill May	CLAR	77-80	87
7.	Al Bowman	SHIP	68-70	141			CLIM	77-00	07
8.	Terry McFetridge	CLAR	82-85	140	Kic	k Scoring - Most I	field Goal	c	
9.	Bill Hess	WC	85-87	138	1.	Bill May	CLAR	77-80	49
10.	<b>Howard Hackley</b>	EDIN	73-76	135	2.	Rich Ruszkiewic		79-82	43
10.	Gary McCauley	CLAR	78-81	135	3.	Jim Trueman	EDIN	83-86	36
	•				٠.	Jim 11 deman	EDIN	03-00	30
Rec	eiving - Most Yard	ls Gained			Kick	k Scoring Points			
1.	Terry McFetridge	CLAR	82-85	2,711	1.	Jim Trueman	EDIN	83-86	246
	Perry Kemp	CAL	80-83	2,532	2.	Bill May	CLAR	77-80	234
3.	Howard Hackley	EDIN	73-76	2.467	3.	Rich Ruszkiewicz			182
	Don Wilkinson	WC	66-68	2,280	4.	Jeff Auker	SHIP		
5.	Jeff Zubia	SHIP	80-84	2,246	5.	John Sandstrom			177
6.	Wade Acker	SR	82-85	2,203	6.	Eric Wentling			171
7.	Tony Trave	IUP	84-87	2,191	7.	Joey Pingitore			164
8.	Joe Senser	WC	75-78	2,186		Joey I mignore	E.31.	82-84	161
				2,100					

INDIVIDU	AL SEAS	SON	
Rushing - Most Yard			
1. Joe Iacone	WC	1962	1,461
2. Joe Iacone	WC	1960	1,438
3. Ricke Stonewall	MILL	1982	1,387
4. Ed O'Reilly	SR	1974	1,384
5. Jason Sims	WC	1987	1,368
6. Al Raines	EDIN	1971	1,358
7. Joe Speese	LH	1979	1,321
8. Don Shaver	KUTZ	1979	1,292
9. Chuck Sanders	SR	1984	1,280
10. Ron Puhl	LH	1960	1,269
11. Dave Green	EDIN	1975	1,239
12. Mike Morucci	BLOOM		1,221
13. Elton Brown	CLAR	1983	1,214
Scoring - Most Overa		10//	00
1. Mickey Catello	CLAR	1966	20
2. Joe Iacone	WC	1962	19
2. Bert Nye	WC	1967	19
<ul><li>4. Don Shaver</li><li>4. Larry Monsilovic</li></ul>	KUTZ	1979	17
4. Larry Monsilovic	hIUP	1971	17
6. Al Raines	EDIN	1971	16
6. Joe Speese	LH	1979	16
6. Ron Perkins	WC	1982	16
Kick Scoring - Most	PAT'S		
1. Barry Stevenson	WC	1971	52
2. Bill Shockley	WC	1958	42
2. Jim Trueman	EDIN	1984	42
4. John Sandstrom	IUP	1985	39
5. Luke Hadfield	MILL	1986	38
5. Jim Trueman	EDIN	1986	38
7. John Sandstrom	IUP	1986	37
	C'-14 C		
Kick Scoring - Most	CLAR	1979	16
1. Bill May		1977	15
2. Bill May 2. Rich Ruszkiewic	CLAR	1982	15
	CLAR	1982	13
	E.ST.	1983	12
<ul><li>5. Joey Pingitore</li><li>5. Eric Wentling</li></ul>	WC	1984	12
5. Mike Augustin	E.ST.	1985	12
			12
Kick Scoring - Most	Kicking P	oints	
1. Jim Trueman	EDIN	1984	75
2. Rich Ruszkiewic		1982	70
2. Elic Wellulig	WC	1984	70
4. Bill May	CLAR	1977	68

#### **TEAM RECORDS**

Total Rushing Yards (single game) 559 yds. Millersville vs. Bloomsburg, 1981 549 yds. Edinboro vs. Waynesburg, 1971 501 yds. West Chester vs. Kutztown, 1971

#### Points Scored (single game) Post War

- 85 West Chester vs. Cheyney, 1958
- 76 Slippery Rock vs. Lock Haven, 1973
- 75 IUP vs. Northwood, 1968
- 74 Edinboro vs. Mercyhurst, 1983

Points Scored (by 2 teams/single game) 119 Edinboro 66 Shippensburg 53, 1986

#### INDIVIDUAL RECORDS

#### Most Rushing Yards (single game)

- 350 Ricke Stonewall-Millersville vs. New Haven, 1982
- 318 Mike Kresovich-Lock Haven vs. IUP, 1981
- 295 Al Raines-Edinboro vs. Lock Haven,
- 292 Doug Young-Slippery Rock vs. Clarion,

#### Longest Field Goal Made

- 55 yds. Eric Wentling-West Chester vs. Bloomsburg, 1983
- 52 yds. Barry Brunner-Millersville vs. Bloomsburg, 1974
- 52 vds. Darren Weber-Edinboro vs. IUP,
- 51 yds. Ed Kelly-Slippery Rock vs. California,

#### Longest Kickoff Return

- 102 Fred Lenig-Lock Haven vs. Mansfield,
- 101 S. Meszaros-Bloomsburg vs. Shippensburg, 1981
- 100 Eric Bosley-Edinboro vs. W. Liberty, 1984
- 100 Brent Thomas-Millersville vs. Mansfield,
- 100 Cleveland Pratt-Edinboro vs. Lock Haven, 1987


#### **Longest Interception Return**

- 102 Jack Case-Edinboro vs. Brockport,
- 102 Ray Kaspar-Millersville vs. Curry, 1967
- 101 Jim Oplinger-E. Stroudsburg vs. Cheyney, 1956

## FIGHTING SCOT MEDIA OUTLETS

NEWSPAPERS:			
Corry Evening Journal	Sports Director	28 West South St.	(814) 665-8291
	•	Corry, Pa. 16407	(01.) 000 02)1
Edinboro Independent	Sports Director	109-D Erie St.	(814) 734-1234
i i i i i i i i i i i i i i i i i i i		Edinboro, Pa. 16412	
Erie Daily Times	Kevin Cuneo	205 West 12th St.	(814) 456-8531
A		Erie, Pa. 16534	
Erie Morning News	Jim Camp	205 West 12th St.	(814) 456-8531
		Erie, Pa. 16534	
Meadville Tribune	Craig Phillips	947 Federal Court	(814) 724-6370
D'a L L D . G		Meadville, Pa. 16335	
Pittsburgh Post-Gazette	Marino Parascenzo	50 Blvd. of the Allies	(412) 263-1621
Dittahamah Daga	D V' 1	Pittsburgh, Pa. 15222	
Pittsburgh Press	Ray Kienzl	P.O. Box 566	(412) 263-1462
Sportsweek	Pat Cuneo	Pittsburgh, Pa. 15230	(014) 457 0501
oports week	rat Culleo	205 West 12th St. Erie, Pa. 16534	(814) 456-8531
Warren Times Observer	Bob McCray	P.O. Box 188	(914) 722 9200
Walter Third Coberver	Doo McClay	Warren, Pa. 16365	(814) 723-8200
The Spectator	Tom Stanko	Faculty Annex	(814) 732-2736
TELEVISION STATIONS:		racarty randox	(014) 132-2130
WICU (NBC)	Mike Ruzzi	3514 State St.	(814) 454-5201
		Erie, Pa. 16508	(014) 434-3201
WJET (ABC)	John Evans	8455 Waterford Pike Rd.	(814) 864-4902
		Erie, Pa. 16501	(,,, ., -2
WQLN (PBS)	Paul Brown	8425 Waterford Pike Rd.	(814) 868-4654
		Erie, Pa. 16501	
WSEE (CBS)	Gary Drapcho	1220 Peach St.	(814) 454-5084
		Erie, Pa. 16502	
RADIO STATIONS:			
K104 (WCCK)	Andy Pressman	1946 West 26th St.	(814) 838-5104
WEOZ	C . D:	Erie, Pa. 16502	
WEOZ	Sports Director	827 Park Avenue	(814) 333-3747
WEYZ	Sports Director	Meadville, Pa. 16335	(01.4) 450 0041
WEIZ	Sports Director	1946 West 26th St.	(814) 452-2041
WFSE	Gary Christiansen	Erie, Pa. 16502 104 Compton Hall	(914) 722 2000
	Gary Christiansen	Edinboro, Pa. 16444	(814) 732-2889
WJET	Kevin Benson	1635 Ash St.	(814) 455-1400
		Erie, PA. 16503	(014) 455-1400
WRIE	Paul Chestnutt	P.O. Box 2072	(814) 796-6777
		Erie, Pa. 16512	(011) 170 0111
WSEG	Ron Raymond	3850 Walker Blvd.	(814) 868-4627
		Erie, Pa. 16508	(,
WXKC/WLKK	Larry Baker	471 Robison Rd. West	(814) 868-5355
		Erie, Pa. 16509	
WZPR/WMGW	Ray Horner	Downtown Mall	(814) 724-1111
VZI IQ WING W	Ray Horner		
	Ray Horner	Meadville, Pa. 16335	
WIRE SERVICES:			
	Byron Yake	717 Liberty Ave.	(412) 281-3747
WIRE SERVICES: AP	Byron Yake Alan Robinson	717 Liberty Ave. Pittsburgh, Pa. 15222	
WIRE SERVICES:	Byron Yake	717 Liberty Ave.	(412) 281-3747 (412) 553-5300

## THE STATE SYSTEM OF HIGHER EDUCATION



Chancellor James H. McCormick

- The state universities spent the first 100 years of existence training teachers for Pennsylvania's schools. The Normal School Act of 1857 established regional teacher training institutions throughout the Commonwealth. The School Code of 1911 called for the state purchase of all normal schools, and by 1921 the present configuration of 14 state-owned universities was established. The 14 normal schools evolved from state normal schools, to state teachers colleges, to state colleges. On November 12, 1982, Act 188 was signed into law establishing on July 1, 1983 the Pennsylvania State System of Higher Education. Thus, the 13 former state colleges joined with Indiana University of Pennsylvania to achieve university status. The universities have a cumulative history of 1,600 years.
- There are 14 universities in the State System of Higher Education with three branch campuses and the McKeever Environmental Center.
- The total student population among the System universities is 89,000. While 89% of students are from Pennsylvania, they represent many other states and foreign countries.
- The total university campus has over 4,000 acres in 19 Pennsylvania counties.

- Buildings for classrooms, residences, administration and student support number 655.
- Collectively the 14 universities offer 220 undergraduate and 96 graduate degree programs, led by 4,500 full-time faculty members
- An average 75% of undergraduate students receive some form of financial assistance to help meet costs.
- Several study abroad programs are available in System universities. System universities are part of the Pennsylvania Council for International Education.
- All the universities support life-long learning programs throughout the academic year. Many feature Elderhostel.
- Most universities have honors programs, student counseling and career planning, cooperative education, and internship programs.
- System library holdings total more than 5 million volumes and 12 million periodicals, microforms, and audio materials.
- ☐ The universities in the State System of Higher Education are fully accredited by the Middle States Association of Colleges and Secondary Schools, the National Council for Accreditation of Teacher Education, and several appropriate national professional organizations.
- Last year, the System awarded 15,128 degrees, over 40% in arts and sciences, 25% in education, 24% in business, and 8% in health-related fields.
- System graduates living in the Commonwealth number over 240,000.



# EDINBORO UNIVERSITY of Pennsylvania

## 1988 FOOTBALL SCHEDULE

September	3	Sat.	LIBERTY UNIVERSITY (1:00 p.m.)
September	10	Sat.	SAGINAW VALLEY (1:00 p.m.)
September	17	Sat.	at University of New Haven (1:30 p.m.)
September	24	Sat.	at IUP (1:30 p.m.)
October	1	Sat.	at Kutztown University (1:00 p.m.)
October	8	Sat.	CLARION UNIVERSITY (1:30 p.m.) (Homecoming)
October	15	Sat.	at Lock Haven University (2:00 p.m.)
October	22	Sat.	SHIPPENSBURG UNIVERSITY (1:00 p.m.)
October	29	Sat.	at California University (1:30 p.m.)
November	5	Sat.	SLIPPERY ROCK UNIVERSITY (1:00 p.m.)



