
BLOOMSBURG FOOTBALL 1984



BLOOMSBURG UNIVERSITY

"A Commitment To Excellence"

Bloomsburg University is a multi-purpose instition of higher education serving the citizens of Pennsylvania as one of the 14 Commonwealth-owned Universities. With a commitment to provide a quality, affordable education for all qualified students, Bloomsburg combines the tradition of an institution founded in 1839 with modern learning, living, and recreational programs and facilities. Commonwealth funding provides 55 percent of Bloomsburg's annual operating budget.

Undergraduate students may enroll in degree programs in 64 areas of study in the arts and sciences, business, teacher education, nursing, and health sciences. A program in engineering is offered in conjunction with the Pennsylvania State University, and preparation for post-baccalaureate study at professional schools is offered. Unique educational opportunities are available through advanced placement, study abroad, professional practicum, internships, independent study and the Center for Academic Development programs.

At the graduate level, the master's degree is offered in 25 areas of study and there are ten supervisory certification programs in the field of teacher education.

Extended program offerings provide continuing, life-long learning opportunities for people of all ages and eduational interests through non-degree courses, non-credit mini-courses, international studies and exchanges, cooperative education, courses offered at off-campus locations and by public service television, and credit for work experience.

Enrollment for the Fall semester, 1983, totalled 6,316 students. There were 4,959 full-time and 850 part-time undergraduates, and 99 full-time and 408 part-time graduate students. Instruction is provided by a 342-member faculty.

The University's 173-acre campus overlooks the Town of Bloomsburg and the scenic Susquehanna Valley. Carver Hall, built in 1867, provides a contrast with the modern facilities that include seven residence halls, a library, a 2,000-seat auditorium, student union, dining hall, gymnasium, administration building, five classroom buildings, athletic fields, and recreational areas on the lower campus.

An athletic complex and recreational area occupy the school's 100-acre upper campus. In addition, the James H. McCormick Center for Human Services is the newest building on the lower campus and is being used for the first time this fall.

Lcoated less than two miles from an Interstate 80 interchange and 22 miles from Interstate 81, Bloomsburg is within one hour's driving time from Wilkes-Barre/Scranton, Hazleton, and Williamsport, 1½ hours from Harrisburg, 2½ hours from Philadelphia, and 3 hours from New York City. The community is 45 miles from the Avoca International Airport and is serviced by major bus lines.

Bloomsburg has an enviable placement record. Of the 1,183 who graduated in the 1982-83 academic year, 81% had meaningful employment or were in graduate school one year later.

Active files of over 25,000 living alumni are kept by the university. Graduates of BU have distinguished themselves in areas including law, medicine (one is a Nobel Laureate), science, architecture, education, industry, and research.

The Bloomsburg University is fully accredited by the Middle States Association of Colleges and Schools, the National Council for the Accreditation of Teacher Education, and the Pennsylvania State Board of Education.

TABLE OF CONTENTS

Bloomsburg University — "A Commitment to Excellence"	Inside Front Cover
Quick Facts and Contacts at BU	
Head Coach George Landis	2
The BU Coaching Staff	3
The Season Ahead	4-5
Pre-Season Roster	6-7
A Look at the Veterans for 1984	8-10
1983 In Review	11-12
1983 Pennsylvania Conference Standings	12
BU Statistics from 1983	13-14
BU Individual Honors from 1983	
BU Football Over the Years	15
BU Record Against 1984 Opponents	
The Pennsylvania Conference	
Meet the 1984 Opponents	17-26
BU All-Time Records	
1984 Schedule	Back Cover

Printing funded by Bloomsburg University Community Government Association

TO THE MEDIA

For further information concerning Bloomsburg Football, contact Sports Information Director Jim Hollister, Waller Administration Building, Bloomsburg University, Bloomsburg, PA 17815 (phone: 717-389-4413, office; 717-784-7756, home.)

QUICK FACTS AND CONTACTS

Location: Bloomsburg, PA 17815

Enrollment: 6,300

General Information: 717-389-4000 President: Dr. Larry W. Jones (Interim)

Athletic Director: Roger Sanders (phone: 717-389-4360)

Athletic Department: 717-389-4049

Colors: Maroon and Gold

Stadium: Robert B. Redman (5,000)

Pressbox: 717-389-4353

Football Office: 717-389-4359 or 389-4364 Trainer: Art Hopkins (phone: 717-389-4401)


Equipment Manager: Ron Morgan (phone: 717-389-4374)

Conference: Pennsylvania (Eastern Division)

1983 Overall Record: 5-5-0 1983 Division Record: 4-2-0 (2nd)

GEORGE J. LANDIS HEAD COACH





A former assistant coach at Dartmouth College, Landis replaced R. Clark Boler in January of 1982 and has a two year mark of 6-12-1. In his initial campaign at the helm, the Huskies posted a 1-7-1 record but showed vast improvement in almost every category over the previous year when BU was winless in ten starts. A year ago, Landis' charges, which consisted of almost 80% freshmen and sophomores, notched the school's first non-losing season since 1978 by registering a record of 5-5. In addition, the youthful team came within one victory of winning the Pennsylvania Conference's Eastern Division and making a first-ever trip to the PC's title contest "The State Game." A 13-7 loss to perennial power East Stroudsburg in the ninth game of the season was all that stood between the Huskies and a championship meeting with Western Division winner and eventual PC Champion Clarion. Bloomsburg finished at 4-2 in the division and a second place showing.

Landis, 34, a native of Linwood, NJ, helped guide Dartmouth to an Ivy League co-championship with Yale in 1981 and worked with the Big Green defense that led the entire ECAC, in team defense, allowing just 13.7 points per game that season.

The new coach lettered for three years at Penn State and played in the 1969 and 1970 Orange Bowls in the Nittany Lions' defensive backfield. In 1970, he was named to the All East defensive team and was also honored as South Jersey's College "Athlete of the Year." He went to Penn State from Mainland Regional High School in Linwood, NJ, where he was a varsity starter for all four years and gained All-American honors. He also played varsity basketball for three years and baseball for four years.

He holds both the Bachelor of Science in education and Master of Education degrees from Penn State.

His coaching experience started at Penn State where he assisted on the Nittany Lions' staff while earning his graduate degree. He was the defensive backfield coach at Villanova and Cornell Universities before taking a head coaching position at Mainland Regional H.S. where he served for two years. In 1978, he joined the Dartmouth coaching staff as defensive backfield coach.



THE B.U. COACHING STAFF



L to R, kneeling — Frank Williams, Joe DeMelfi, George Landis, Lou Mingrone, Joe Gubernot. L to R, standing — Bob Gutshall, Lou Maranzana, Kent Smeltz, Ron Grzybowski.

LOU MARANZANA — Defensive Coordinator/Linebackers

Coached linebackers at Dartmouth in 1980 and 1981 and worked with the "Big Green" defense that led the entire ECAC in team defense (13.7 ppg.) in the latter season. A former head coach at Chaminade (FL) High School. Played defensive end and tight end as an undergraduate at Dartmouth.

JOE DEMELFI — Offensive Line

A former assistant coach at BU who returned to the staff in 1982. He was selected as Delta State University's Most Valuable Player as an undergraduate as well as earning MVP honors in the PIAA "Big 33" Game during his high school career. Currently serves as Bloomsburg's Assistant Dean of Student Life.

RON GRZYBOWSKI — Defensive Line

In his second season as a member of the Huskies' staff. A former head coach at Lourdes Regional High School in Shamokin, PA. A graduate of the University of North Carolina where he was an offensive guard. Drafted by the Dallas Cowboys following graduation at UNC.

JOE GUBERNOT — Receivers

Another second-year person on the staff, he works with the Bloomsburg pass receiving corps. Served as head coach at Shamokin (PA) High School for five years compiling a 33-24-1 mark. Led the Indians to the 1975 Eastern Conference "AAA" Championship.

BOB GUTSHALL — Offensive Backfield

Returned to the staff two seasons ago to take charge of the offensive backs. Previously served as a BU coach from 1970-74. Gained Little All-American honors at Lock Haven.

LOU MINGRONE — Kickers

Joined the football staff after a successful seven-year stint as Bloomsburg's head soccer coach. While in charge of the Husky booters, he compiled a record of 65-42-3.

KENT SMELTZ — Outside Linebackers

Served as the Huskies' graduate assistant for the past two seasons. A graduate of Mansfield where he was a four-year starter and 1982 winner of the school's "Maxson Award" as top scholar/athlete.

FRANK WILLIAMS — Defensive Backs

Returned to the Bloomsburg staff in 1982 after spending a year at Bucknell. Prior to that, he was a Husky assistant coach for 1976-80. He was an All-Pennsylvania Conference selection at Kutztown and is a member of the Bear's Hall of Fame.

THE SEASON AHEAD

It appears that the 1984 edition of Bloomsburg Univeristy football can be tabbed as a bona-fide challenger. Third year Head Coach George Landis' Huskies are coming off the school's first non-losing season since 1978 after posting a 5-5 record a year ago. In addition, the youthful unit built a 4-2 mark in the Pennsylvania Conference Eastern Division and had a shot at the division crown but dropped a tough 13-7 decision to perennial power East Stroudsburg in a November showdown and settled for a second-place tie with Kutztown.

Eighteen starters will return to battle for their positions with several other veterans as well as a host of newcomers.

As has been the case over Landis' first two years at the helm, the building

process continues with only six seniors listed on the roster.

Putting more points on the scoreboard has to be an immediate goal for the Huskies as they scored three or more touchdowns only three times in 1983, averaging 14.2 points per game while giving up an average of 15.0 ppg.

Quarterback Mike Glovas (6-3, 195) returns but will be hard pressed for his job by sophomore Jay Dedea (6-3, 200). Dedea actually won the starting role last season but sustained a season-ending knee injury in the opening contest, and Glovas took over the reins. In the nine starts, he completed 80 of 178 passes for 890 yards and four touchdowns.

Dedea, in BU's 18-7 loss at Slippery Rock to open the campaign, connected

on 18 of 28 aerials for 199 yards and the lone score.

Sophomore Kevin Grande (6-5, 205), the leading receiver last season, will most likely move from split end to tight end. He caught 20 passes for 307 yards and two touchdowns. Wide receiver Ken Liebel (5-8, 150) is a long ball threat as he was tops on the club in yards per catch (16.7) while hauling in 11 bombs for 184 yards. Liebel also doubled as the team's punt return specialist, handling 20 opponent punts for 168 yards.

The top pass catcher from two years ago, Joe Dowd (6-0, 165), returns after sitting out last season with a knee injury. He caught 30 passes for 431 yards.

All-purpose runningback Jeff Flickner (5-11, 190) made the successful move from fullback to tailback in place of the injured Vernon Rochester and rushed for 800 yards on 204 carries and six touchdowns. In addition, the sophomore caught 11 passes for 87 yards and an additional touchdown and returned five kickoffs for 105 yards. The leading candidates to fill the fullback slot appear to be Calvin Robinson (6-0, 210), a transfer from Saginaw Valley, or veteran Bob Keil (5-6, 175), who gained 120 yards on 28 carries last year.

The offensive line should be one of the stronger areas for the Huskies as four of five starters from 1983 are back. Associated Press Little All-American Honorable Mention center Mike Jupina (5-10,220) is in the middle and has guard Kevin Trusty (6-2, 215) with Doug DeLambo (6-5, 245), a PC East 2nd team selection, and Dave Tracy (6-3, 235) at the tackles on either side. The other guard, Mark Williams, also returns but has moved to outside linebacker.

When Bloomsburg was successful on offense, balance was the key as the Huskies ended the season with 1,144 rushing yards and 1,145 yards via the

airways.

All-American first team linebacker Frank Sheptock (6-1, 210) heads the Huskies' defensive unit, which forced 31 turnovers in the ten games last season. Sheptock, an inside linebacker who accumulated 140 tackles, almost twice as many as the next defender, was responsible for several of the opponent miscues and did recover four fumbles and intercepted three passes. The other inside spot was occupied by newcomer Jake Williams (6-0, 195) where he ranked third on the team in tackles with 72 and also intercepted two passes. Williams will move to the defensive backfield this season.

Up front, nose guard Mark Landis (6-4, 265) was the top performer with 74 tackles to go along with four guarterback sacks and a fumble recovery.

Landis will probably move back to tackle, a position he played two years ago, to replace graduated Academic All-American Dave Pepper. The nose position will be an area the coaching staff will have to fill from a host of players including returnee Ken Killian (6-2, 220). The other tackle position was held by sophomore Jim Tyson (6-2, 235), and he had four sacks and two fumble recoveries to go with 45 tackles.

Probably the strongest area on the field for BU will be the defensive backfield where the four starters are back and all four were among the defensive point leaders in 1983. At the corners, are junior Tony Woods (6-0, 195) and sophomore Ron Sahm (6-0, 180). The duo combined for 94 tackles, three intereceptions, two fumble recoveries, and 13 knocked-down passes. The team's leader in interceptions with five, Randy Bullock (6-0, 180), will be back at free safety. As the Huskies' last line of defense, the junior also had 48 tackles and a fumble recovery.

Cas Kosciolek (6-2, 195) rounds out the veteran foursome at the rover

position where he contributed 60 tackles and three interceptions.

An area, which Landis and his staff have stressed over the past two years, the kicking game, will have a new look as Rick Farris has departed. Farris, who signed as a free agent with the Kansas City Chiefs in the off-season, was perfect on 14 extra point tries and connected on five of eight field goal attempts. Junior Bob Gabel (5-8, 170), who set a Bloomsburg record with 64 punts a year ago, returns in that role.

Last season, Bloomsburg proved to be a second-half team outscoring the opposition, 86-60, after the intermission. Those second-half fireworks helped the young squad put together a four-game winning skein after three losses to open the season before losses to Kutztown and East Stroudsburg prior to a

triumph over Lycoming in the season finale.

The youth movement that began over two seasons ago appears to be taking shape, and the Huskies seem ready to challenge for conference honors.



Quarterback Mike Glovas in the pocket!

PRE-SEASON ROSTER FOR 1984

1984 UPPERCLASSMEN

Name	Pos.	Class	Ht.	Wt.	Hometown	High School
Abert, Dave	OLB	Jr.	5-10	190	Easton	Notre Dame
Abromaitis, Kevin	G	So.	6-0	210	Oreland	Springfield
Bidelspach, Brian	WR	Sr.	6-1	200	Hanover	Southwestern
Bullock, Randy	DB	Jr.	6-0	190	Maine, NY	Maine-Endwell
Catts, Gary	OLB	Jr.	6-0	200	Barrington, NJ	Haddon Hts.
Clift, Scott	LB	So.	6-1	210	Bowie, MD	DeMatha
Cook, Wes	NG	So.	6-2	230	Hollidaysburg	Hollidaysburg
Dedea, Jay	QB	So.	6-3	200	Altoona	Altoona
DeLambo, Doug	OT	Jr.	6-5	255	Fallston, MD	Calvert Hall
Dowd, Joe	WR	Jr.	5-11	180	Mahanoy City	Mahanoy Area
	LB	Sr.	5-11	200	Chalfont	Central Bucks Wes
Erdman, Matt	TB	So.	5-11	195	Warren	Warren
lickner, Jeff	P	Jr.	5-8	170		Mechanicsburg
Sabel, Bob					Mechanicsburg	
Blovas, Mike	QB	Jr.	6-3	195	Easton	Wilson Borough
Brande, Kevin	TE	So.	6-5	210	Pottstown	Owen J. Roberts
laidacher, Henry	DB	Sr.	6-1	185	Avenel, NJ	Colonia
larris, Leo	DB	Jr.	5-8	160	Monroeton	Towanda
leckman, Dave	OLB	So.	6-2	205	Berwick	Berwick
loffman, Dwayne	OLB	Sr.	6-1	205	Dillsburg	Northern York
ones, Ken	NG	Sr.	5-10	210	Media	Penncrest
ones, Tim	K	So.	6-0	170	Bloomsburg	Bloomsburg
upina, Mike	C	Sr.	5-10	225	Lansford	Panther Valley
Cahlau, Butch	LB	So.	5-11	210	Lake Hiawatha	Parsippany
Keil, Bob	FB	Jr.	5-6	185	King of Prussia	Upper Merion
Killian, Ken	NG	So.	6-2	225	Pittsburgh	Western PA School
Allian, Nen	NG	30.	0-2	220	rittaburgii	for the Deaf
Kosciolek, Cas	DB	Jr.	6-2	195	Lansford	Marian Catholic
andis, Mark	DT	Jr.	6-4	265	York	York Vo-Tech
iebel, Ken	WR	So.	5-8	160	New Bloomfield	W. Perry
ockward, Bill	OG	So.	6-1	220	W. Caldwell, NJ	James Caldwell
McGuire, Earl	OLB	So.	6-2	200	Milton	Milton
Michael, David	LB	So.	6-1	200	Turbotville	Warrior Run
Miller, Steve	DT	Sr.	6-0	225	Wernersville	Conrad Weiser
Newman, Todd	WR	Jr.	5-8	155	Douglasville	St. Pius X
Phillips, Bob	OG	So.	6-2	225	Nanticoke	J.S. Fine
Quick, Sam	C	So.	6-2	230	Mahanoy City	Mahanoy Area
Rexrode, Mike	DB	So.	5-8	160	Annville	Annville-Cleona
	FB	Jr.	6-0	205	Northfield	Mainland Reg.
Robinson, Calvin	WR	So.	5-9	160		
Robinson, Mike					Reading	Reading
Sahm, Ron	DB	So.	6-0	185	Williamsport	Williamsport
Scriven, Brian	TB	So.	6-1	200	Wyncote	Cheltenham
Sellman, Jim	OT/G	So.	6-1	230	King of Prussia	Upper Merion
Sheptock, Frank	LB	Jr.	6-1	210	Kulpmont	Mt. Carmel
Shuga, Dave	TB	Jr.	5-8	180	Berwick	Berwick
Skidmore, Scott	OT	So.	6-2	245	Painted Post, NY	Corning West
Spangenberg, Jim	FB	So.	5-10	185	Glenolden	Academy Park
Spindler, Jim	OLB	So.	6-1	195	Scranton	West Scranton
Strack, Jim	OG/LB	So.	6-1	205	Chester, NY	Bayley-Ellard
Swaldi, B.J.	G	So.	6-2	230	Mt. Carmel	Mt. Carmel
Tracy, Dave	OT	Jr.	6-3	240	Brodbecks	Southwestern
Trusty, Kevin	OG	So.	6-2	225	Cheltenham	Cheltenham
Tyson, Jim	DT	So.	6-2	245	Milton	Milton
	NG	So.	5-9	215	Dallas	Dallas
Wall, Roy			-			
Whelchel, Rich	OT	So.	6-3	255	Gilberton	Mahanoy Area
Williams, Jake	DB	So.	6-0	195	Easton	Easton
Williams, Mark	OLB	So.	6-2	215	Bloomsburg	Central Columbia
Woodhouse, Pete	DB	So.	6-2	180	Corning, NY	Corning West
Woodhouse, Pete Woods, Tony Zalewski, Tom	DB DB C	So. Jr. So.	6-2 6-0 5-11	180 195 230	Lancaster	J.P. McCaskey Lourdes

		198	4 FI	RESHMEN	
Name	Pos.	Ht.	Wt.	Hometown	High School
Adkisson, Brian	DB	6-0	180	Pleasantville, NJ	Egg Harbor Township
Anthony, Rob	QB	6-0	180	Kunkletown	Pleasant Valley
Baer, Scott	OLB	6-2	230	Red Lion	Red Lion
Berkant, Bob	OT	6-2	240	Ashley	Hanover Area
Brooking, Jon	DB/LB	5-11	190	Washington, D.C.	Archbishop Carroll
Coates, Michael	DB	6-3	180	Laplata, MD	Laplata
Coleman, Dwight	DB	5-8	180	Trenton, NJ	Notre Dame
Coolidge, Brad	G/LB	6-1	210	Wellsboro	Wellsboro
Craig, Carlton	WR	5-11	165	Philadelphia	John Bartram
Drumheller, Jay	ТВ	5-9	190	Paxinos	Southern Columbia
Fisher, Paul	DB	5-11	185	Alexandria, VA	Mt. Vernon
Fontana, Tom	LB/C	5-11	205	Pottstown	Owen J. Roberts
Fulmer, John	C/G	6-2	230	Elysburg	Southern Columbia
Futch, Tom	RB	5-11	170	Penllyn	Wissahickon
Gallagher, Joe	OLB	6-1	190	Succasunna, NJ	Roxbury
Ginyard, Terrance	G	6-2	230	District Heights, MD	Archbishop Carroll
Gross, Chris	TE/DE	6-4	215	Keyport, NJ	Keyport
Gurn, Terry	QB	6-3	190	Hallstead	Montrose
Haidacher, James	FB	6-1	195	Avenel, NJ	Colonia
Hettich, Duane	OLB	6-2	220	Towanda	Towanda
Horvath, Tom	OT	6-2	220	Easton	Easton
Hynoski, Steve	RB	5-10	185	Red Lion	Red Lion
Jankowski, Ed	P	6-0	185	Catawissa	Southern Columbia
Keegan, John	QB	6-2	190	Burlington, NJ	Burlington City
Kelly, Robert	LB	6-0	195	Willow Grove	Upper Moreland
Kitchenman, Dave	DB	6-0	180	Levittown	Pennsbury
Lawson, Derek	TB	6-2	185	Rockville, MD	Rockville
Lee, Joshua	DT	6-3	230	Baltimore, MD	Baltimore Poly.
Legato, Mark	G	6-1	215	Millington, NJ	Watchung
Liott, Tony	DB	5-11	165	Maple Glen	Hatboro-Horsham
Lotsis, Drew	K	5-7	145	Lansdowne	Penn Wood
Luciano, Damon	QB	6-0	180	Altoona	Altoona
Maciejewski, Steve	DT	6-1	250	Kulpmont	Lourdes
Major, Mike	G	6-0	210	Yorktown Hts., NY	Yorktown
Miller, Ron	G	5-11	215	Nescopeck	Berwick
Noye, James	WR	5-9	170	Altoona	Altoona
Nunkester, Roger	G	6-0	205	Berwick	Berwick
O'Toole, Jim	NG	6-0	195		Cardinal O'Hara
Ottomanelli, Vinny	DT	6-2	230	Staten Island, NY	New Dorp
Pickett, Wade	DB	5-10	180	Laceyville	Wyalusing Valley
Rockmore, John	OLB/TE	6-2	195	Clearfield	Clearfield
Rosser, Richard	WR	6-1	185	Scranton	W. Scranton
Sallusti, Phil	LB	6-2	205	Harrisburg	Central Dauphin East
Sasser, Nick	NG	6-0	220	Columbia, MD	Wilde Lake
Screen, Kedrick	FB	6-0	195	Spring Gardens, NY	Springfield Gardens
Slivka, Jeff	FB/LB	6-0	190	Nesquehoning	Panther Valley
Slonac, Dave	RB	6-0	185	Saint Michael	Foust Hills
Still, Curtis	WR	5-11	170		Pleasantville
Streussnig, Shawn	K	5-11	175	Pittsburgh	Plum
Sullivan, Todd	K	6-0	175	Quakertown	Quakertown
Venesky, Paul	QB	6-0	175	Elnora	Cambria Heights
Warren, Jay	DB	5-11	170	Chalfont	Central Bucks West
Wesley, Levan	DB	5-11	180	Patchogue, NY	Bayport
	FB/LB	6-0	195	Perkasie	Pennridge
Wimmer, Jeff					
Wimmer, Jeff Wynkoop, Walt	WR/TE	6-1	190	Phillipsburg, NJ	Phillipsburg

A LOOK AT THE VETERANS FOR 1984







MIKE GLOVAS



JEFF FLICKNER



DAVE SHUGA

OFFENSE —

Quarterbacks — Jay Dedea won the starting role here a year ago but sustained a knee injury following the campaign's opening game and sat out the rest of the season. In that contest, he completed 18 of 28 passes for 199 yards and one touchdown. Backup Mike Glovas took over after Dedea went down and performed admirably while leading the Huskies to their five victories. He connected on 80 of 178 attempted passes for 890 yards and four touchdowns.



BRIAN SCRIVEN



BOB KEIL



KEVIN GRANDE



JOE DOWD

Runningbacks — After a fine freshman season, Jeff Flickner returns at tailback following a move from fullback. He started there during the first three games of the season but moved to the tailback slot in place of injured Vernon Rochester. He rushed for 800 yards on 204 carries and had six touchdowns. In addition, Flickner caught 11 passes for 87 yards and one score and returned five kickoffs for 105 yards. Dave Shuga, who saw very limited action in 1983, is the other veteran at the position. Brian Scirven, formerly an outside linebacker, made the successful move to tailback in the spring and could see a lot of action.

With the move of Flickner to tailback, Bob Keil saw some playing time at fullback where he carried the ball 28 times for 120 yards and a touchdown. Also vying for the starting berth will be transfer Calvin Robinson.



KEN LIEBEL



BRAIN BIDELSPACH



MIKE JUPINA



DOUG DeLAMBO

Receivers — The top two pass catchers during the last two seasons both return as do two other proven receivers. Kevin Grande snagged 20 aerials for 307 yards and two touchdowns in 1983 to lead all BU performers while Joe Dowd hauled in 30 passes for 431 yards in 1982. Dowd sat out last season with a knee injury but returns at wide receiver, and Grande will probably move to tight end.

Long ball threat Ken Liebel had 11 catches for 184 yards a year ago, and flanker Brian Bidelspach accounted for another 78 yards on four receptions and three rushes.



DAVE TRACY



KEVIN TRUSTY



BOB PHILLIPS



FRANK SHEPTOCK

Offensive Line — Four of five starters return led by AP Little All-American Honorable Mention and Pennsylvania Conference Eastern Division first team selection Mike Jupina at center. Jupina will also serve as one of the Huskies' co-captains in 1984. A pair of juniors will man the tackle spots with PC East second team choice, Doug DeLambo, on the right side and Dave Tracy on the left. A player, who started on the line his first year with the team, Kevin Trusty, returns at right guard, and sophomore Bob Phillips could assume the left guard position after seeing much playing time there last season. B.J. Swaldi, a transfer from West Chester, could be one newcomer that could see a lot of time on the field.



BUTCH KAHLAU



MATT ERDMAN



DAVE HECKMAN



DWAYNE HOFFMAN

DEFENSE —

Inside Linebackers — The heart of the defense with AP Little All-American first team pick Frank Sheptock leading the way. An All-ECAC South and PC East first team selection a year ago, also, he recorded 140 tackles which was almost twice as many as the next Husky defender. In addition, he had four fumble recoveries and three interceptions.

Butch Kahlau and Matt Erdman will look to step in full-time in place of Jake Williams, who has made the move to cornerback. Kahlau saw quite a bit of action while Erdman was sidelined most of the season with an injury.



GARY CATTS



MARK WILLIAMS



JIM SPINDLER



MARK LANDIS

Outside linebackers — With the move of Scriven to tailback, Dave Heckman and Jim Spindler, two players who started during their freshman seasons, look to have the inside track. However, veterans like Dwayne Hoffman and Gary Catts, along with Mark Williams, who moved from guard, could solidify an area that concerned the coaching staff entering spring drills.







KEN KILLIAN



WES COOK



TONY WOODS

Defensive line — Two of three starters return on the front wall with CoSIDA Academic All-American Dave Pepper, the lone performer to graduate. Mark Landis will move back to his original position at tackle from the nose guard spot, and sophomore Jim Tyson will remain at the other tackle. Landis was second on the club last season in tackles with 74, and Tyson added 45 others. The duo also combined for eight sacks and three fumble recoveries. A pair of backups in 1983, Ken Killian and Wes Cook, who was an offensive guard, will try for the starting berth at nose guard.



RON SAHM



LEO HARRIS



JAKE WILLIAMS



RANDY BULLOCK

Defensive Secondary — Definitely the strongest area on the squad with at least one proven performer at each position. At the corners, 1983 starters Tony Woods and Ron Sahm return, along with backup Leo Harris and the team's third best tackler a year ago, Jake Williams, who moved from inside linebacker. Also back are free safety Randy Bullock and rover Cas Kosciolek, as well as reserves Pete Woodhouse and Hank Haidacher. Last season, the group got together for 280 tackles, 13 interceptions, and recovered three fumbles.



CAS KOSCIOLEK



PETE WOODHOUSE



HANK HAIDACHER



BOB GABEL

Kicking — Two year starter, Bob Gabel, is back as the Huskies' punter where he set a school record by booting the ball 64 times in 1983. The rest of the kicking game is wide open with the departure of Rick Farris. Following graduation, Farris signed a free agent contract with the Kansas City Chiefs.

1983 IN REVIEW

The 1983 football season was one everyone around the program entered optimistically, but also realistically. Second year head coach George Landis' team had shown much improvement despite going 1-7-1 the previous year; however, over 80% of the squad consisted of freshmen and sophomores and solid experience was definitely lacking at most positions. An 0-3 start and the loss of the starting quarterback had some raising questions, but the young Huskies rebounded winning their next four straight contests despite the loss of star runningback Vernon Rochester who suffered a severe spinal cord injury. Following consecutive losses to Kutztown and perennial power East Stroudsburg, Bloomsburg closed its first non-losing season since 1978 with a season-ending triumph at home over Lycoming to finish with a record of 5-5.

GAME ONE — SLIPPERY ROCK 18, BLOOMSBURG 7

Two turnovers and a blocked punt helped the homestanding Rockets build a 15-0 lead in the first quarter and coast to victory in the season-opener for both squads. A five yard pass from Jay Dedea to Kevin Grande was the Huskies' lone score. The TD capped a 72 yard drive that took 11 plays. Rick Farris added the extra point. Dedea completed 18 of 28 passes for 199 yards with Grande and tight end Stan Kucewicz each with five catches.

GAME TWO — SHIPPENSBURG 10, BLOOMSBURG 9

A two-point conversion attempt that failed with 37 seconds remaining in the game proved to be the difference in this contest. An 80 yard, 13 play drive in the final three minutes culminated by a 13 yard touchdown run by Vernon Rochester set up the conversion try after the Red Raiders broke a 3-3- tie with a fourth quarter score of their own. Farris again accounted for the other points by booting a 36 yard field goal in the third quarter. Mike Glovas made his first varsity start at quarterback and completed ten passes for 125 yards, three of them to Ken Liebel for 57 yards.

GAME THREE — LOCK HAVEN 28, BLOOMSBURG 10

The Huskies' worst performance of the season despite an outstanding effort by Rochester. Bloomsburg held a 10-7 lead in the second quarter on a 63 yard touchdown run by Rochester and Farris' extra point. The senior kicker also had a 25 yard field goal, but then the roof caved in. The Bald Eagles took a 14-10 lead into the lockerroom and added two touchdowns to the final total. On the afternoon, Rochester accounted for 208 yards with 158 rushing, 28 receiving and a kickoff return for 22 yards.

GAME FOUR — BLOOMSBURG 10, MANSFIELD 6

Defense was the story in the Huskies' first victory of the season as linebackers Frank Sheptock and Jake Williams led four stands against serious Mountie scoring threats. The duo combined for 24 tackles and Williams had two interceptions. BU scored on its first possession despite a 15 minute delay while medical personnel removed the Huskies' Vernon Rochester from the field when he suffered a severe injury. Bob Keil scored on a one yard dive and Farris' conversion gave the visitors all the points they needed. He later added a field goal of 43 yards.

GAME FIVE — BLOOMSBURG 25, WEST CHESTER 24

A 21 yard Glovas-to-Grande touchdown pass with 1:52 left in the game capped a furious Husky comeback in the fourth quarter. Bloomsburg entered the final period trailing 24-5 but got the opportunity for the win on touchdown runs by Jeff Flickner and John Kelley before defensive back Ron Sahm blocked a West Chester punt to set up the winning score. Flickner rushed for 106 yards on the day and Grande had four receptions for 112 yards. Farris kicked a 41 yard field goal, the fourth consecutive game in which he had a three-pointer.

GAME SIX — BLOOMSBURG 22, MILLERSVILLE 14

For the second week in a row, a fourth quarter rally pulled the Huskies to a victory. Flickner and Kelley again capped drives with scoring runs in the last stanza.

Flickner also scored in the third period and Farris kicked another field goal. The tailback had an outstanding afternoon rushing 33 times for 178 yards and the two touchdowns. The win helped the Huskies equal their best start ever in the PC Eastern Division. Punter Bob Gabel had a 41.5 average for the day.

GAME SEVEN — BLOOMSBURG 17, CHEYNEY 13

The first homecoming game victory for Bloomsburg since 1979, but more importantly, it kept the Huskies tied for first place in the PC East. The defense keyed this fourth straight win with three pass interceptions and Sheptock earned "Player of the Game" honors with 17 tackles and an interception. Flickner had his third 100 plus

yard game as he rushed for 169 yards on 37 carries. Kelley and Flickner again scored the touchdowns and Farris made good on another field goal marking the sixth straight game he was successful.

GAME EIGHT — KUTZTOWN 14, BLOOMSBURG 7

The homestanding Bears snapped the winning streak at four games but not without a struggle. The Huskies drove to the Kutztown 10 yard line in the final seconds, but with no timeouts left, the clock continued to run and the Huskies couldn't prevent the loss. Butch Kahlau set up the final attempt when he recovered a fumble on the Kutztown 43. The lone Husky score came early in the fourth quarter on a Flickner one yard plunge.

GAME NINE — EAST STROUDSBURG 13, BLOOMSBURG 7

A showdown for the title in the PC Eastern Division, the first time Bloomsburg had ever been in contest for the division crown. Two late interceptions by the Warriors stifled potential winning drives and gave the visitors a trip to the "State Game." Bloomsburg scored early in the last period on a Glovas-to-Jim Weisenburger 14 yard pass that capped an 80 yard march. Defensive back Tony Woods had a fine afternoon for Bloomsburg with 14 tackles and a pass interception.

GAME TEN — BLOOMSBURG 28, LYCOMING 10

Highest offensive output of the season for the Huskies and the win assured BU of its first non-losing season in five years and only the fourth since 1970. Flickner scored two touchdowns on a run of 81 yards and a 33 yard reception and tight end Stan Kucewicz ended his career in fitting fashion with TD receptions of four and 41 yards. The latter pass was from flanker Kevin Grande. Randy Bullock and Cas Kosciolek led the tough defense with an interception each.

defense with an interc	eption each.			
FINAL RESULTS:	Slippery Rock	18	Bloomsburg	7
	Shippensburg	10	Bloomsburg	9
	Lock Haven	28	Bloomsburg	10
	Bloomsburg	10	Mansfield	6
	Bloomsburg	25	West Chester	24
	Bloomsburg	22	Millersville	14
	Bloomsburg	17	Cheyney	13
	Kutztown	14	Bloomsburg	7
	East Stroudsburg	13	Bloomsburg	7
	Bloomsburg	28	Lycoming	10

1983 PENNSYLVANIA CONFERENCE FINAL STANDINGS

EASTERN	Di	vision		0	verall	
DIVISION	W-L	PF	PA	W-L	PF	PA
*East Stroudsburg	5-1	169	70	7-4	270	148
Kutztown	4-2	85	85	6-4	161	177
Bloomsburg	4-2	88	84	5-5	142	150
Millersville	3-3	123	103	4-6	179	221
West Chester	2-3	79	78	7-3	223	160
Mansfield	1-4	52	109	4-6	128	186
Cheyney	1-5	81	128	2-7	109	173
WESTERN	Di	vision		Overall		
DIVISION	W-L	PF	PA	W-L	PF	PA
**Clarion	5-1	177	100	9-2	260	192
Edinboro	4-2	190	98	8-2	412	144
California	4-2	178	122	7-3	303	138
Indiana	4-2	186	110	5-5	267	194
Slippery Rock	3-3	91	112	6-4	171	191
Shippensburg	1-5	107	200	4-6	201	274
Lock Haven	0-6	46	233	3-7	104	267

^{*}Eastern Division Champion

^{**}Western Division Champion, defeated East Stroudsburg in State Game for Pennsylvania Conference Championship

B.U. STATISTICS FROM 1983

Jeff Flickner John Kelley John	RUSHING Name		Att.	Yds.		Avg.	TD
John Kelley Bob Keil							6
Bob Keil							3
Mike Glovas							3
Brian Bidelspach Eric Watts 2							sage in
Jim Weisenburger							
Jim Weisenburger			3				
Dave Shuga			2				
Tom Vines			1				
Tom Vines			2				
Ken Bartenfelter 3 9 3.0 Troy Sellers 1 -2 -2.0 Bob Gabel 1 -8 -8.0 Vernon Rochester 45 195 4.3 Jay Dedea 10 -55 5.0 Team 1 -10 -10.0 Bloomsburg 410 1144 2.8 1 Opponents 459 1783 3.9 PASSING Name Att. Comp. Yds. Avg. TD In Mike Glovas 178 80 890 11.1 4 Troy Sellers 6 3 16 5.3 Jeff Flickner 1 0 0 0 0.0 Kevin Grande 1 1 40 40.0 1 Jay Dedea 28 18 199 11.1 1 Jay Dedea 28 18 199 11.1 1 Bloomsburg 215 100 1145 11.2 6 Opponents 241 122 1300 10.7 6 RECEIVING Name No. Yds. Avg. T Revin Grande 20 307 15.5 Jim Weisenburger 18 221 12.3 Stan Kucewicz 17 208 12.2 Ken Liebel 11 1 84 16.7 John Kelley 12 59 4.9 Brian Bidelspach 4 42 10.5 Jeff Flickner 1 1 87 7.9 Vernon Rochester 9 37 4.1 Bloomsburg 102 1145 11.2 Opponents 122 1300 10.7 PUNTING Name No. Yds. Avg. Bl Bob Gabel 64 2263 35.4 Opponents 56 2012 35.9 KICKOFF RETURNS Name No. Yds. Avg. Bl Bob Gabel 64 2263 35.4 Opponents 56 2012 35.9 KICKOFF RETURNS Name No. Yds. Avg. Bl Bob Sabel 64 2263 35.4 Opponents 56 2012 35.9 KICKOFF RETURNS Name No. Yds. Avg. Bl Bob Gabel 64 2263 35.4 Opponents 56 2012 35.9 KICKOFF RETURNS Name No. Yds. Avg. Bl Bob Gabel 64 2263 35.4 Opponents 7 10 263 263 Opponents 7 10 263 263 Opponents 7 10 20 20 20 Opponents 8 10 20 20 20 Opponents 8 10 20 20 20 Opponents 9 10 20 20 20 Opponents 9 26 543 20			3				
Troy Sellers				-1			
Bob Gabel				9			
Vernon Rochester							
Jay Dedea							
Team							2
Bloomsburg	Jay Dedea		10				
Opponents 459 1783 3.9 PASSING Name Att. Comp. Yds. Avg. TD In Mike Glovas 178 80 890 11.1 4 10 10 10 10 10 10 00 <td>Team</td> <td></td> <td></td> <td></td> <td></td> <td>-10.0</td> <td></td>	Team					-10.0	
PASSING Name	Bloomsburg		410	1144		2.8	12
PASSING Name			459	1783		3.9	10
Name Att. Comp. Yds. Avg. TD In Mike Glovas 178 80 890 11.1 4 170 1 4 170 1 4 170 1 4 170 1 1 4 1 1 0 0 0.0<							
Mike Glovas 178 80 890 11.1 4 Troy Sellers 6 3 16 5.3 Jeff Flickner 1 0 0 0.0 Bob Gabel 1 0 0 0.0 Kevin Grande 1 1 40 40.0 1 Jay Dedea 28 18 199 11.1 1 Bloomsburg 215 102 1145 11.2 6 Opponents 241 122 1300 10.7 6 RECEIVING No. Yds. Avg. T Kevin Grande 20 307 15.5 J Jim Weisenburger 18 221 12.3 Stan Kucewicz 17 208 12.2 Ken Liebel 11 184 16.7 J J J 4.9 B B B B B B B B B B B B B B B		A++	Comp	Vde	Ava	TD	Int.
Troy Sellers 6 3 16 5.3 Jeff Flickner 1 0 0 0.0 Bob Gabel 1 0 0 0.0 Kevin Grande 1 1 40 40.0 1 Jay Dedea 28 18 199 11.1 1 Bloomsburg 215 102 1145 11.2 6 Opponents 241 122 1300 10.7 6 RECEIVING Recelvin Grande 20 307 15.5 3 Jim Weisenburger 18 221 12.3 12.2 13.2 12.2 14.1 16.7 19.5 19.5 19.5 10.5 11.2 10.5 10.5 12.2 12.2							
Jeff Flickner						4	15
Bob Gabel							
Kevin Grande 1 1 40 40.0 1 Jay Dedea 28 18 199 11.1 1 Bloomsburg 215 102 1145 11.2 6 Opponents 241 122 1300 10.7 6 RECEIVING Name No. Yds. Avg. T Kevin Grande 20 307 15.5 J Jim Welsenburger 18 221 12.3 Stan Kucewicz 17 208 12.2 Ken Liebel 11 184 16.7 10.3 10.3 10.2 14.4 16.7 10.5 10.5 10.5 10.5 10.5 10.5 10.5 10.5 10.5 10.5 10.5 11.2 10.5							
Jay Dedea 28 18 199 11.1 1						No Valuett	
Bloomsburg 215 102 1145 11.2 6							
Opponents 241 122 1300 10.7 6 RECEIVING No. Yds. Avg. T Kevin Grande 20 307 15.5 Jim Weisenburger 18 221 12.3 Stan Kucewicz 17 208 12.2 Ken Liebel 11 184 16.7 John Kelley 12 59 4.9 Brian Bidelspach 4 42 10.5 Jeff Flickner 11 87 7.9 Vernon Rochester 9 37 4.1 Bloomsburg 102 1145 11.2 Opponents 122 1300 10.7 PUNTING No. Yds. Avg. Bl Bob Gabel 64 2263 35.4 Opponents 56 2012 35.9 KICKOFF RETURNS No. Yds. Av Eric Watts 10 263 26 Tony Woods 3 52							3
No. Yds. Avg. T							19
Name No. Yds. Avg. T Kevin Grande 20 307 15.5 Jim Weisenburger 18 221 12.3 Stan Kucewicz 17 208 12.2 Ken Liebel 11 184 16.7 John Kelley 12 59 4.9 Brian Bidelspach 4 42 10.5 Jeff Flickner 11 87 7.9 Vernon Rochester 9 37 4.1 Bloomsburg 102 1145 11.2 Opponents 122 1300 10.7 PUNTING No. Yds. Avg. Bl Bob Gabel 64 2263 35.4 Opponents 56 2012 35.9 KICKOFF RETURNS No. Yds. Avg. Eric Watts 10 263 26 Tony Woods 3 52 17 Jeff Flickner 5 105 21	Opponents	241	122	1300	10.7	6	18
Name No. Yds. Avg. T Kevin Grande 20 307 15.5 Jim Weisenburger 18 221 12.3 Stan Kucewicz 17 208 12.2 Ken Liebel 11 184 16.7 John Kelley 12 59 4.9 Brian Bidelspach 4 42 10.5 Jeff Flickner 11 87 7.9 Vernon Rochester 9 37 4.1 Bloomsburg 102 1145 11.2 Opponents 122 1300 10.7 PUNTING No. Yds. Avg. Bl Bob Gabel 64 2263 35.4 Opponents 56 2012 35.9 KICKOFF RETURNS No. Yds. Avg. Eric Watts 10 263 26 Tony Woods 3 52 17 Jeff Flickner 5 105 21	RECEIVING						
Kevin Grande 20 307 15.5 Jim Weisenburger 18 221 12.3 Stan Kucewicz 17 208 12.2 Ken Liebel 11 184 16.7 John Kelley 12 59 4.9 Brian Bidelspach 4 42 10.5 Jeff Flickner 11 87 7.9 Vernon Rochester 9 37 4.1 Bloomsburg 102 1145 11.2 Opponents 122 1300 10.7 PUNTING Name No. Yds. Avg. Bl Bob Gabel 64 2263 35.4 Opponents 56 2012 35.9 KICKOFF RETURNS No. Yds. Av Eric Watts 10 263 26 Tony Woods 3 52 17 Jeff Flickner 5 105 21 John Kelley 1 20 20 Bob Keil 1 9 9			No.	Yds.		Ava.	TD
Jim Weisenburger							2
Stan Kucewicz 17 208 12.2 Ken Liebel 11 184 16.7 John Kelley 12 59 4.9 Brian Bidelspach 4 42 10.5 Jeff Flickner 11 87 7.9 Vernon Rochester 9 37 4.1 Bloomsburg 102 1145 11.2 Opponents 122 1300 10.7 PUNTING No. Yds. Avg. Bl Bob Gabel 64 2263 35.4 Opponents 56 2012 35.9 KICKOFF RETURNS No. Yds. Av Eric Watts 10 263 26 Tony Woods 3 52 17 Jeff Flickner 5 105 21 John Kelley 1 20 20 Bob Kell 1 9 9 Ken Bartenfelter 3 28 9 Dave Shuga 1 18 18 Vernon Rochester 2 48 24 Bloomsburg 26 543 20							1
Ken Liebel 11 184 16.7 John Kelley 12 59 4.9 Brian Bidelspach 4 42 10.5 Jeff Flickner 11 87 7.9 Vernon Rochester 9 37 4.1 Bloomsburg 102 1145 11.2 Opponents 122 1300 10.7 PUNTING No. Yds. Avg. Bl Bob Gabel 64 2263 35.4 Opponents 56 2012 35.9 KICKOFF RETURNS No. Yds. Av Eric Watts 10 263 26 Tony Woods 3 52 17 Jeff Flickner 5 105 21 John Kelley 1 20 20 Bob Keil 1 9 9 Ken Bartenfelter 3 28 9 Dave Shuga 1 18 18 Vernon Rochester 2 48 24 Bloomsburg 26 543							2
John Kelley							-
Brian Bidelspach 4 42 10.5 Jeff Flickner 11 87 7.9 Vernon Rochester 9 37 4.1 Bloomsburg 102 1145 11.2 Opponents 122 1300 10.7 PUNTING Name No. Yds. Avg. Bl Bob Gabel 64 2263 35.4 Opponents 56 2012 35.9 KICKOFF RETURNS No. Yds. Av Eric Watts 10 263 26 Tony Woods 3 52 17 Jeff Flickner 5 105 21 John Kelley 1 20 20 Bob Keil 1 9 9 Ken Bartenfelter 3 28 9 Dave Shuga 1 18 18 Vernon Rochester 2 48 24 Bloomsburg 26 543 20 </td <td></td> <td></td> <td></td> <td></td> <td></td> <td></td> <td></td>							
Jeff Flickner 11 87 7.9 Vernon Rochester 9 37 4.1 Bloomsburg 102 1145 11.2 Opponents 122 1300 10.7 PUNTING Name No. Yds. Avg. Bl Bob Gabel 64 2263 35.4 Opponents 56 2012 35.9 KICKOFF RETURNS No. Yds. Av Eric Watts 10 263 26 Tony Woods 3 52 17 Jeff Flickner 5 105 21 John Kelley 1 20 20 Bob Keil 1 9 9 Ken Bartenfelter 3 28 9 Dave Shuga 1 18 18 Vernon Rochester 2 48 24 Bloomsburg 26 543 20							
Vernon Rochester 9 37 4.1 Bloomsburg 102 1145 11.2 Opponents 122 1300 10.7 PUNTING Name No. Yds. Avg. Bl Bob Gabel 64 2263 35.4 Opponents 56 2012 35.9 KICKOFF RETURNS No. Yds. Av Eric Watts 10 263 26 Tony Woods 3 52 17 Jeff Flickner 5 105 21 John Kelley 1 20 20 Bob Keil 1 9 9 Ken Bartenfelter 3 28 9 Dave Shuga 1 18 18 Vernon Rochester 2 48 24 Bloomsburg 26 543 20							
Bloomsburg							Elford 1
Opponents 122 1300 10.7 PUNTING Name No. Yds. Avg. Bl Bob Gabel 64 2263 35.4 Opponents 56 2012 35.9 KICKOFF RETURNS Name No. Yds. Av Eric Watts 10 263 26 Tony Woods 3 52 17 Jeff Flickner 5 105 21 John Kelley 1 20 20 Bob Keil 1 9 9 Ken Bartenfelter 3 28 9 Dave Shuga 1 18 18 Vernon Rochester 2 48 24 Bloomsburg 26 543 20					14 14		
PUNTING No. Yds. Avg. Bl Bob Gabel 64 2263 35.4 Opponents 56 2012 35.9 KICKOFF RETURNS No. Yds. Av Eric Watts 10 263 26 Tony Woods 3 52 17 Jeff Flickner 5 105 21 John Kelley 1 20 20 Bob Keil 1 9 9 Ken Bartenfelter 3 28 9 Dave Shuga 1 18 18 Vernon Rochester 2 48 24 Bloomsburg 26 543 20							(
Name No. Yds. Avg. BI Bob Gabel 64 2263 35.4 Opponents 56 2012 35.9 KICKOFF RETURNS No. Yds. Av Eric Watts 10 263 26 Tony Woods 3 52 17 Jeff Flickner 5 105 21 John Kelley 1 20 20 Bob Keil 1 9 9 Ken Bartenfelter 3 28 9 Dave Shuga 1 18 18 Vernon Rochester 2 48 24 Bloomsburg 26 543 20	Opponents		122	1300		10.7	(
Name No. Yds. Avg. BI Bob Gabel 64 2263 35.4 Opponents 56 2012 35.9 KICKOFF RETURNS No. Yds. Av Eric Watts 10 263 26 Tony Woods 3 52 17 Jeff Flickner 5 105 21 John Kelley 1 20 20 Bob Keil 1 9 9 Ken Bartenfelter 3 28 9 Dave Shuga 1 18 18 Vernon Rochester 2 48 24 Bloomsburg 26 543 20	DUNTING						
Bob Gabel 64 2263 35.4 Opponents 56 2012 35.9 KICKOFF RETURNS No. Yds. Av Eric Watts 10 263 26 Tony Woods 3 52 17 Jeff Flickner 5 105 21 John Kelley 1 20 20 Bob Keil 1 9 9 Ken Bartenfelter 3 28 9 Dave Shuga 1 18 18 Vernon Rochester 2 48 24 Bloomsburg 26 543 20			No	Vda		Ava	DIL
Opponents 56 2012 35.9 KICKOFF RETURNS No. Yds. Av Particle Watts 10 263 26 Tony Woods 3 52 17 Jeff Flickner 5 105 21 John Kelley 1 20 20 Bob Keil 1 9 9 Ken Bartenfelter 3 28 9 Dave Shuga 1 18 18 Vernon Rochester 2 48 24 Bloomsburg 26 543 20							
KICKOFF RETURNS No. Yds. Av Pric Watts 10 263 26 Tony Woods 3 52 17 Jeff Flickner 5 105 21 John Kelley 1 20 20 Bob Keil 1 9 9 Ken Bartenfelter 3 28 9 Dave Shuga 1 18 18 Vernon Rochester 2 48 24 Bloomsburg 26 543 20							1
Name No. Yds. Av Eric Watts 10 263 26 Tony Woods 3 52 17 Jeff Flickner 5 105 21 John Kelley 1 20 20 Bob Keil 1 9 9 Ken Bartenfelter 3 28 9 Dave Shuga 1 18 18 Vernon Rochester 2 48 24 Bloomsburg 26 543 20	Opponents		56	2012		35.9	1
Name No. Yds. Av Eric Watts 10 263 26 Tony Woods 3 52 17 Jeff Flickner 5 105 21 John Kelley 1 20 20 Bob Keil 1 9 9 Ken Bartenfelter 3 28 9 Dave Shuga 1 18 18 Vernon Rochester 2 48 24 Bloomsburg 26 543 20	KICKOFF RETURNS						
Eric Watts 10 263 26 Tony Woods 3 52 17 Jeff Flickner 5 105 21 John Kelley 1 20 20 Bob Keil 1 9 9 Ken Bartenfelter 3 28 9 Dave Shuga 1 18 18 Vernon Rochester 2 48 24 Bloomsburg 26 543 20			No.		Yds.		Avg
Tony Woods 3 52 17 Jeff Flickner 5 105 21 John Kelley 1 20 20 Bob Keil 1 9 9 Ken Bartenfelter 3 28 9 Dave Shuga 1 18 18 Vernon Rochester 2 48 24 Bloomsburg 26 543 20		11111					26.3
Jeff Flickner 5 105 21 John Kelley 1 20 20 Bob Keil 1 9 9 Ken Bartenfelter 3 28 9 Dave Shuga 1 18 18 Vernon Rochester 2 48 24 Bloomsburg 26 543 20							17.3
John Kelley 1 20 20 Bob Keil 1 9 9 Ken Bartenfelter 3 28 9 Dave Shuga 1 18 18 Vernon Rochester 2 48 24 Bloomsburg 26 543 20			5				21.0
Bob Keil 1 9 9 Ken Bartenfelter 3 28 9 Dave Shuga 1 18 18 Vernon Rochester 2 48 24 Bloomsburg 26 543 20							20.0
Ken Bartenfelter 3 28 9 Dave Shuga 1 18 18 Vernon Rochester 2 48 24 Bloomsburg 26 543 20							9.0
Dave Shuga 1 18 18 Vernon Rochester 2 48 24 Bloomsburg 26 543 20			2				9.3
Vernon Rochester 2 48 24 Bloomsburg 26 543 20							
Bloomsburg 26 543 20			1	- 35			
							24.0
Opponents 20 402 20							20.9
	Opponents		20		402		20.

PUNT RETURNS

Name	No.	Yds.	Avg.
Ken Liebel	20	168	8.4
Tony Woods	1	2	2.0
Bloomsburg	21	170	8.1
Opponents	28	175	6.3

SCORING		Extra	Points			
Name	TD	1 Pt.	2 Pts.	FG	Safeties	Pts.
Jeff Flickner	7					42
John Kelley	3					18
Kevin Grande	2					12
Stan Kucewicz	2					12
Bob Keil	1					6
Jim Weisenburger	1					6
Vernon Rochester	2					12
Jim Tyson					1	2
Rick Farris		14		6		32
Bloomsburg	18	14		6	1	142
Opponents	*19	15		7		150

^{*3} Touchdowns were scored by the opposing defenses on pass interceptions

SCORING BY QUARTERS

	1	2	3	4	Total
Bloomsburg	33	23	26	60	142
Opponents	42	48	29	31	150

PENALTIES

	No.	Yds.
Bloomsburg	68	500
Opponents	89	754

FIRST DOWNS

	BU	OPP.
Rushing	59	84
Passing	55	61
Penalty	14	15
Totals	128	160
FUMBLES		
	No.	Lost
Bloomsburg	23	16
Opponents	23	12

DEFENSIVE TOP PERFORMERS

Name	UAT	AT	Total	Other	Pts.
Frank Sheptock	65	75	140	4 Fumb. Rec., 3 Int., 2 Blkd. Passes	236
Tony Woods	38	18	56	2 Int., 1 Fumb. Rec., 9 Blkd. Passes	125
Mark Landis	28	46	74	4 QB Sacks, 1 Fumb. Rec.	117
Jake Williams	30	42	72	2 Int., 2 Blkd. Passes	116
Randy Bullock	18	30	48	5 Int., 5 Blkd. Passes, 1 Fumb. Rec.	104
Cas Kosciolek	21	39	60	3 Int., 4 Blkd. Passes	104
Dave Pepper	20	34	54	5 QB Sacks, 2 Blkd. Passes	93
Ron Sahm	27	11	38	1 Int., 1 Blkd. Punt, 1 Fumb. Rec., 4 Blkd. Passes	86
Jim Tyson	13	32	45	1 Safety, 2 Fumb. Rec., 4 QB Sacks, 1 Blkd. Pass	83

INDIVIDUAL HONORS FROM 1983

FRANK SHEPTOCK — Inside Linebacker

- Associated Press Little All-American First Team
- Pennsylvania Conference Eastern Division First Team
- ECAC All-Star Team
- · ECAC Weekly Honor Roll five times
- Bloomsburg University Underclass Athlete of the Year
- Pennsylvania Conference Eastern Division Player of the Week

MIKE JUPINA — Center

1929 - 4-3

- Associated Press Little All-American Honorable Mention
- Pennsylvania Conference Eastern Division First Team

JEFF FLICKNER — Tailback

- Pennsylvania Conference Eastern Division Second Team
- Pennsylvania Conference Eastern Division Player of the Week
- · ECAC Rookie of the Week three times

DAVE PEPPER — Defensive Tackle

- CoSIDA Academic All-American First Team
- Pennsylvania Conference Eastern Division Second Team

DOUG DeLAMBO — Offensive Tackle

 Pennsylvania Conference Eastern Division Second Team

JAKE WILLIAMS — Inside Linebacker

- Pennsylvania Conference Eastern Division Player of the Week
- · ECAC Rookie of the Week

KEVIN GRANDE — Wide Receiver

· ECAC Rookie of the Week

VERNON ROCHESTER — Tailback

ECAC Weekly Honor Roll

TONY WOODS — Cornerback

ECAC Weekly Honor Roll

RANDY BULLOCK — Free Safety

ECAC Weekly Honor Roll

BU FOOTBALL — OVER THE YEARS

1896 — 1-3 1897 — 0-4 1898 — 0-2 1899 — No Record 1900 — No Record 1901 — 0-2 1902 — 2-1 1903 — 3-1 1904 — 1-1 1905 — 2-1 1906 — No Record 1907 — 0-2 1908 — 2-2 1909 — 0-1 1910 — 2-2 1911 — 2-3-3 1912 — 5-3-1 1913 — 5-3 1914 — 5-4	1930 — 3-3-1 1931 — 2-2-3 1932 — 1-3-2 1933 — 2-5 1934 — 4-3-1 1935 — 4-3-1 1936 — 1-7 1937 — 3-4 1938 — 1-6-1 1939 — 0-8 1940 — 1-6 1941 — 1-4 1942 — No Record 1943 — No Record 1944 — 2-3 1945 — 2-2 1946 — 4-3-1 1947 — 6-2 1948 — 9-0	1964 — 2-5-1 1965 — 4-4 1966 — 4-4 1967 — 6-3 1968 — 3-4-1 1969 — 2-6 1970 — 5-3 1971 — 4-5 1972 — 5-5 1973 — 4-5	1974 — 1-7-1 1975 — 1-8 1976 — 2-7 1977 — 4-5 1978 — 6-4 1979 — 2-8 1980 — 1-8 1981 — 0-10 1982 — 1-7-1 1983 — 5-5
1915 — 5-1-1	1949 — 8-1		
1916 — 4-4-1	1950 — 7-1	DECOD	D AGAINST
1917 — 4-2-1	1951 — 8-0		
1918 — No Record	1952 — 5-2-1	1984 OI	PPONENTS
1919 — 1-5	1953 — 6-2		
1919 — 1-5 1920 — 1-5	1954 — 6-2	Shinnonshura	19-29-0
1920 — 1-5 1921 — 1-5-1	1955 — 5-2-1		
1921 — 1-5-1	1955 — 5-2-1 1956 — 3-4		
			urg 16-34-2
1923 — 5-3 1924 — 2-5	1957 — 2-5		
	1958 — 5-2-1		33-20-4
1925 — 3-5	1959 — 3-4-1		21-21-4
1926 — 4-3	1960 — 6-2		6-4-2
1927 — 3-5	1961 — 4-4		19-18-0
1928 — 4-4	1962 — 3-4-1	vvest Chester	6-33-0

1963 — 3-5

Lycoming 3-0-0

PENNSYLVANIA STATE ATHLETIC CONFERENCE

The Pennsylvania State Athletic Conference is comprised of 14 schools in the Pennsylvania State System of Higher Education. This new governing body took over from the Department of Education on July 1, 1983, and the change was also reflected in the granting of university status to all member institutions formerly known as "state colleges."

The conference is under the leadership of a Board of Directors consisting

of the 14 university presidents.

The conference sponsors championship competition in ten sports for men and ten for women as follows: Fall Season — MEN - cross country, football, soccer; WOMEN - cross country, field hockey, tennis and volleyball. Winter Season — MEN - Basketball, swimming and diving, and wrestling; WOMEN - basketball, gymnastics, swimming and diving. Spring Season — MEN - baseball, golf, tennis, and track and field; WOMEN - lacrosse, softball, and track and field.

All 14 schools are members of Division II of the National Collegiate Athletic Association (NCAA). In Individual sports, however, some schools have elected to compete in other NCAA divisions.


Athletes and teams have won numerous honors in national competition and have helped the PSAC become one of the most respected "small college" conferences in the nation.

PSAC COMMISSIONER

Donald G. Kelley was appointed as the first Commissioner of the Pennsylvania State Athletic Conference (PSAC) on July 1, 1983.

As Commissioner, Mr. Kelley acts as the chief administrative officer of the PSAC and serves as a liaison between the Board of Directors of the PSAC and the Directors of Athletics for the fourteen state universities.

Kelley's headquarters are located in the Hershey Information Center adjacent to Hersheypark in Hershey, PA. Prior to his appointment, the Conference was under the direction of the university Presidents and was administered by the university Athletic Directors.



Donald G. Kelley

For more information on the Pennsylvania State Athletic Conference, contact the Hershey headquarters at (717) 534-2826.

MEMBER SCHOOLS

Bloomsburg Kutztown
California Lock Haven
Cheyney Mansfield
Clarion Millersville
East Stroudsburg Shippensburg
Edinboro Slippery Rock
Indiana West Chester

MEET THE 1984 OPPONENTS

SHIPPENSBURG UNIVERSITY September 8 — 1:30 P.M. Seth Grove Stadium, Shippensburg, PA

SU FACTS AND CONTACTS

Location: Shippensburg, PA 17527 Enrollment: 6,000 Nickname: Red Raiders Colors: Red and Blue Head Coach: Vito Ragazzo Overall Record (yrs.): 32-20-1 (5) 1983 Record: 4-6-0

Athletic Director: Dr. James Pribula Sports Information Director: John Alosi Phone: Office — 717-532-1201

Home — 717-532-4435
Pressbox Phone: 717-532-1391
Lettermen Returning: 35
Basic Offense: I Formation

Basic Defense: 5-2



HEAD COACH VITO RAGAZZO

1984	SCHED	ULE
------	-------	-----

1983 RESULTS

	1304 GOLLEDGEE		1300 HEODE TO
Sept. 8	Bloomsburg	1:30	10 — at Bloomsburg 9
Sept. 15	at Kutztown	1:30	40 — C. W. Post 27
Sept. 22	2 Clarion	1:30	16 — Edinboro 44
Sept. 29	at Lock Haven	1:30	12 — at Clarion 48
Oct. 6	at Millersville	1:30	17 — Lock Haven
Oct. 13	California	1:30	15 — at West Chester 29
Oct. 20	at Slippery Rock	1:30	21 — at California 28
OCt. 27	Indiana	1:30	23 — Slippery Rock 24
Nov. 3	at Edinboro	1:30	18 — at Indiana 41
Nov. 10	Cheyney	1:30	29 — James Madison 9

LAST YEAR'S GAME

	Scoring				
	1	2	3	4	Total
Bloomsburg	0	0	3	6	9
Shippensburg	3	0	0	7	10

SCORING SUMMARY

SU	9:25 (1) Auker — 34 yard field goal 0-3	
BU	10-56	(3) Farris — 36 yard field goal 3-3	
SU	3:32 (4) Beans — 5 yard run (Auker kick) 3-10	
BU	0:37 (4	Rochester — 13 yard run (pass failed)	9-10

	BU	SU	
First Downs	12	14	
Rushing Att./Net Yards	33/68	52/181	
Passes Att./Comp./Int.	30/10/2	22/11/1	
Net Yards Passing	125	79	
Total Offensive Plays	63	74	
Total Net Yards	193	260	
Fumbles/Lost	2/1	2/1	
Penalties/Yards	5/33	8/75	
Punts/Average	10/37.4	10/39.9	

LOCK HAVEN UNIVERSITY

September 15 — 1:30 P.M. Redman Stadium, Bloomsburg, PA

LHU FACTS AND CONTACTS

Location: Lock Haven, PA 17745

Enrollment: 2,550
Nickname: Bald Eagles
Colors: Crimson and White
Head Coach: Jack Fisher
Overall Record (yrs.): 29-31-1 (6)

1983 Record: 3-7-0

Athletic Director: Dr. Charles Eberle

Sports Information Director: Buck O'Reilly

Phone: Office — 717-893-2350 Home — 717-748-2676 Pressbox Phone: 717-893-2390

Lettermen Returning: Basic Offense: Option Basic Defense: 5-2



HEAD COACH JACK FISHER

1984 SCHEDULE

1983 RESULTS

Lycoming	2:00	0 — at Lycoming
at Bloomsburg	1:30	28 — Bloomsburg 10
at Mansfield	1:30	10 — Clarion
Shippensburg	2:00	17 — New Haven 0
at California	1:30	15 — at Shippensburg 17
Slippery Rock	2:00	14 — California 62
at Indiana	2:00	0 — at Slippery Rock 17
Edinboro	1:30	0 — Indiana 49
at Clarion	1:30	7 — at Edinboro 50
Buffalo	1:30	13 — at Mansfield 10
	at Bloomsburg at Mansfield Shippensburg at California Slippery Rock at Indiana Edinboro at Clarion	Lycoming 2:00 at Bloomsburg 1:30 at Mansfield 1:30 Shippensburg 2:00 at California 1:30 Slippery Rock 2:00 at Indiana 2:00 Edinboro 1:30 at Clarion 1:30 Buffalo 1:30

LAST YEAR'S GAME

	Scorin	ng				
	1	2	3	4	Total	
Bloomsburg	10	0	0	0	10	
Lock Haven	7	7	7	7	28	

SCORING SUMMARY

LHU	12:50	(1)	Schell — 12 yard pass from Greer (Quir	nn kick)	0-7
BU	11:19	(1)	Rochester — 63 yard run (Farris kick)	7-7	
BU	0:25 (1) F	arris — 25 yard field goal 10-7		
LHU	1:12	(2)	Kresovich — 22 yard run (Quinn kick)	10-14	
LHU	10:13	(3)	Kresovich — 18 yard run (Quinn kick)	10-21	
LHU	5:55	(4)	Ritter — 4 yard pass interception 10)-28	

BU	LHU	
11	16	
41/133	42/197	
21/10/4	26/14/1	
56	128	
62	66	
189	325	
4/3	2/0	
9/77	15/111	
6/34.8	7/39.0	
	11 41/133 21/10/4 56 62 189 4/3 9/77	11 16 41/133 42/197 21/10/4 26/14/1 56 128 62 66 189 325 4/3 2/0 9/77 15/111

EAST STROUDSBURG UNIVERSITY

September 22 — 1:30 P.M. Redman Stadium, Bloomsburg, PA

ESU FACTS AND CONTACTS

Location: East Stroudsburg, PA 18301

Enrollment: 3,750 Nickname: Warriors Colors: Red and Black Head Coach: Dennis Douds Overall Record (yrs.): 73-27-1 (10)

1983 Record: 7-4

Athletic Director: Clyde Witman

Sports Information Director: Pete Nevins

Phone: Office — 717-424-3322 Home — 717-421-4146

Pressbox Phone: 717-424-3586 Lettermen Returning: 36 Basic Offense: Multiple I Basic Defense: 60 (4-4)



HEAD COACH DENNY DOUDS

1984 SCHEDULE Sept. 8 Southern Connecticut 1:30 Sept. 15 at Montclair State 8:00 Sept. 22 at Bloomsburg 1:30 Sept. 29 Kutztown 1:30 Oct. 5 at West Chester 7:30 Oct. 13 Edinboro 2:00 Oct. 20 Cheyney 1:30 Oct. 27 at Mansfield 1:30 Nov. 3 Millersville 1:30 Nov. 10 at Lafayette 1:30

LAST YEAR'S GAME

	Scori	ng				
	1	2	3	4	Total	
Bloomsburg	0	0	0	7	7	
E. Stroudsburg	0	10	3	0	13	

SCORING SUMMARY

ESU	13:44	(2)	Pingitore — 25 yard field goal 0-3	
ESU	3:07	(2)	Baranek — 1 yard run (Pingitore kick) 0-10	
ESU	3:44	(3)	Pingitore — 35 yard field goal 0-13	
BU	13:16	(4)	Weisenburger — 14 yard pass from Glovas (Farris kick)	7-13

	OIAIIOIIOO	
	BU	ESU
First Downs	11	19
Rushing Att./Net Yards	33/66	47/114
Passes Att./Comp./Int.	29/8/3	33/22/3
Net Yards Passing	83	184
Total Offensive Plays	62	80
Total Net Yards	149	298
Fumbles/Lost	2/2	1/1
Penalties/Yards	6/55	8/70
Punts/Average	7/36.4	6/35.0

CHEYNEY UNIVERSITY

September 29 — 1:30 P.M. Cheyney Stadium, Cheyney, PA

CU FACTS AND CONTACTS

Location: Cheyney, PA 19319

Enrollment: 1,800 Nickname: Wolves Colors: Blue and White Head Coach: Andy Hinson Overall Record (yrs.): 19-30-1 (5) 1983 Record: 3-7-0

Athletic Director: Andy Hinson

Sports Information Director: George Heaslip

Phone: Office — 215-399-2000 Home — 215-593-6764

Pressbox Phone: N/A Lettermen Returning: 19 Basic Offense: Wing T Basic Defense: 5-2



ANDY HINSON HEAD COACH

1983 RESULTS

IOOOTILOOLIO
8 — West Virginia State 7
0 — at Norfolk State 17
7 — at West Chester 21
14 — at Mansfield 15
19 — East Stroudsburg 27
7 — Kutztown 28
13 — at Bloomsburg 17
21 — at Millersville 20
20 — Salisbury State 21

1984 SCHEDULE

Sept. 8	at West Virginia State	1:30
Sept. 15	Norfolk State*	1:30
Sept. 22	at Millersville	1:30
Sept. 29	Bloomsburg	1:30
Oct. 6	at Kutztown	1:30
Oct. 13	West Chester	1:30
Oct. 20	at East Stroudsburg	1:30
Oct. 27	Clarion	1:30
Nov. 3	Mansfield	1:30
Nov. 10	at Shippensburg	1:30

LAST YEAR'S GAME

	Scori	ng				
	1	2	3	4	Total	
Bloomsburg	7	3	7	0	17	
Cheyney	0	7	6	0	13	

SCORING SUMMARY

4:08	(1)	Kelley — 7 yard run (Farris kick)	7-0
12:46	(2)	Farris — 27 yard field goal 10-0)
1:57	(2)	Brock — 1 yard run (Baptiste kick)	10-7
12:09	(3)	Flickner — 2 yard run (Farris kick)	17-7
2:16	(3)	Brock — 10 yard run (run failed)	17-13
	12:46 1:57 12:09	12:46 (2) 1:57 (2) 12:09 (3)	1:57 (2) Brock — 1 yard run (Baptiste kick) 12:09 (3) Flickner — 2 yard run (Farris kick)

The second secon	BU	CU
First Downs	15	20
rushing Att./Net Yards	51/220	45/164
Passes Att./Comp./Int.	13/6/0	27/15/3
Net Yards Passing	73	128
Total Offensive Plays	64	72
Total Net Yards	293	292
Fumbles/Lost	2/2	1/0
Penalties/Yards	10/62	7/60
Punts/Average	4/31.5	3/42.0

MANSFIELD UNIVERSITY

October 6 — 1:30 P.M. Redman Stadium, Bloomsburg, PA

MU FACTS AND CONTACTS

Location: Mansfield, PA 16933

Enrollment: 2,600

Nickname: Mountaineers Colors: Red and Black Head Coach: Tom Elsasser Overall Record (yrs.): 4-6 (1)

1983 Record: 4-6

Athletic Director: Dr. Richard Finley Sports Information Director: TBA Phone: Office — 717-662-4114 Home — N/A

Pressbox Phone: N/A
Lettermen Returning: 19
Basic Offense: Slot I
Basic Defense: Multiple 50



HEAD COACH TOM ELSASSER

1984 SCHEDULE

1983 RESULTS

Sept. 8	Brockport State	1:30	28 — at Dist. of Columbia 14
Sept. 15	at Buffalo U	1:30	31 — at Brockport State 7
Sept. 22	Lock Haven	1:30	7 — California 6
Sept. 29	Millersville	1:30	6 — Bloomsburg 10
Oct. 6	at Bloomsburg	1:30	15 — Cheyney
Oct. 13	Kutztown	1:30	10 — at Millersville 21
Oct. 20	at West Chester	1:30	8 — at East Stroudsburg 50
Oct. 27	East Stroudsburg	1:30	0 — at Towson State
Nov. 3	at Cheyney	1:30	13 — Kutztown
Nov. 10	at Slippery Rock	1:30	10 — Lock Haven

LAST YEAR'S GAME

	Scoring					
	1	2	3	4	Total	
Bloomsburg	7	0	3	0	10	
Mansfield	0	0	6	0	6	

SCORING SUMMARY

BU	7:59	(1)	Keil — 1 yard run (Farris kick) 7-0	
MU	7:23	(3)	Myers — 35 yard pass interception (run failed)	7-6
BU	2:23	(3)	Farris — 43 yard field goal 10-6	

	BU	MU
First Downs	12	12
Rushing Att./Net Yards	50/141	46/175
Passes Att./Comp./Int.	17/10/3	20/7/3
Net Yards Passing	99	65
Total Offensive Plays	67	66
Total Net Yards	240	240
Fumbles/Lost	4/2	2/2
Penalties/Yards	8/68	8/75
Punts/Average	5/29.0	6/34.8

MILLERSVILLE UNIVERSITY

October 13 — 1:30 P.M.

Biemesderfer Stadium, Millersville, PA **MU FACTS AND CONTACTS**

Location: Millersville, PA 17551

Enrollment: 4,700 Nickname: Marauders Colors: Black and Gold

Head Coach: Dr. Gene Carpenter Overall Record (yrs.): 87-42-3 (14)

1983 Record: 4-6

Athletic Director: Dr. Gene Carpenter **Sports Information Director: Greg Wright**

Phone: Office — 717-872-3100 Home — N/A

Pressbox Phone: N/A **Lettermen Returning: 23** Basic Offense: Multiple Veer

Basic Defense: 5-2



HEAD COACH GENE CARPENTER

1984 SCHEDIII F

1983 RESULTS

	1004 OUILDOLL		100011200210
Sept. 8	at Shepherd	1:30	14 — at Shepherd 37
Sept. 15	at Slippery Rock	1:30	27 — Slippery Rock 28
Sept. 22	Cheyney	1:30	20 — Kutztown 6
Sept. 29	at Mansfield	1:30	16 — at West Chester 10
Oct. 6	Shippensburg	1:30	21 — Mansfield 10
Oct. 13	Bloomsburg	1:30	14 — Bloomsburg 22
Oct. 20	at Kutztown	1:30	12 — at East Stroudsburg 34
Oct. 27	West Chester	1:30	20 — Cheyney 21
Nov. 3	at East Stroudsburg	1:30	7 — at Towson State 45
Nov. 10	New Haven	1:00	28 — at New Haven 8

LAST YEAR'S GAME

	Scori	ng				
	1	2	3	4	Total	
Bloomsburg	0	3	6	13	22	
Millersville	0	14	0	0	14	

SCORING SUMMARY

BU	Farris — 25 yard field goal 3-0	
MU	Lumpkin — 73 yard pass from Caplan (Brubaker kick)	3-7
MU	Costelli — 38 yard pass interception (Brubaker kick)	3-14
BU	Flickner — 6 yard run (pass failed) 9-14	
BU	Kelley — 5 yard run (run failed) 15-14	
BU	Flickner — 32 yard run (Farris kick) 22-14	

	BU	MU	
First Downs	14	15	
Rushing Att./Net Yards	51/290	49/243	
Passes Att./Comp. Int.	14/5/2	16/7/2	
Net Yards Passing	62	150	
Total Offensive Plays	65	65	
Total Net Yards	352	393	
Fumbles/Lost	2/1	6/4	
Penalties/Yards	4/23	9/81	
Punts/Average	6/41.5	4/26.5	

CALIFORNIA UNIVERSITY

October 20 — 1:30 P.M. Redman Stadium, Bloomsburg, PA

CU FACTS AND CONTACTS

Location: California, PA 15419

Enrollment: 5,000
Nickname: Vulcans
Colors: Red and Black
Head Coach: Jeff Petrucci
Overall Record (yrs.): 16-13-1 (3)

1983 Record: 7-3

Athletic Director: Jan McConnell Sports Information Director: Alan Natali

Phone: Office — 412-938-4552 Home — 412-785-4835

Pressbox Phone: N/A Lettermen Returning: 34 Basic Offense: Pro Set Basic Defense: 5-2



HEAD COACH JEFF PETRUCCI

1984 SCHEDULE

	1304 SCITEDOLL	
Sept. 8	at Westminster	1:30
Sept. 15	at Towson State	7:30
Sept. 22	Edinboro	1:30
Sept. 29	at Clarion	1:30
Oct. 6	Lock Haven	1:30
Oct. 13	at Shippensburg	1:30
Oct. 20	at Bloomsburg	1:30
Oct. 27	Slippery Rock	2:00
Nov. 3	Waynesburg	1:30
Nov. 10	at Indiana	1:30

1983 RESULTS

13 — Shepherd 6
6 — at Mansfield 7
21 — Indiana
24 — at Edinboro 19
20 — Clarion 24
62 — at Lock Haven
28 — Shippensburg 21
48 — at W. Va. Wesleyan 0
58 — Frostburg State
23 at Slippory Pock

MEET THE OPPONENTS



GARY BERO



DINO DeCARIO



FRANK VULCANO

SERIES RECORD

	SEKIES	KE	CORD	
1928	California	6	Bloomsburg	0
1929	Bloomsburg	6	California	0
1930	California	20	Bloomsburg	0
1931	Bloomsburg	0	California	0
1952	Bloomsburg	0	California	0
1953	Bloomsburg	20	California	13
1954	Bloomsburg	20	California	13
1955	Bloomsburg	7	California	6
1956	California	31	Bloomsburg	6
1957	Bloomsburg	26	California	12
1971	Bloomsburg	35	California	26
1972	California	42	Bloomsburg	14

KUTZTOWN UNIVERSITY

October 27 — 1:30 P.M. Redman Stadium, Bloomsburg, PA KU FACTS AND CONTACTS

Location: Kutztown, PA 19530

Enrollment: 5,000

Nickname: Golden Bears Colors: Maroon and Gold Head Coach: Al Leonzi

Overall Record (yrs.): First Year

1983 Record: 6-4

Athletic Director: Irv Hess

Sports Information Director: Kelley Neyhart

Phone: Office — 215-683-4182 Home — 215-683-5967

Pressbox Phone: N/A Lettermen Returning: 24 Basic Offense: Wing T Basic Defense: 5-2



HEAD COACH AL LEONZI

1984 SCHEDULE

1983 RESULTS

	1304 SCHEDULE		1300 NEGULIO
Sept. 8	Glassboro State	1:30	28 — C.W. Post 25
Sept. 15	Shippensburg	1:30	14 — at Clarion 24
Sept. 22	at Lafayette	1:30	6 — at Millersville 20
Sept. 29	at East Stroudsburg	1:30	7 — East Stroudsburg 31
Oct. 6	Cheyney	1:30	21 — at Glassboro State 15
Oct. 13	at Mansfield	1:30	28 — at Cheyney 7
OCt. 20	Millersville	1:30	16 — West Chester 7
Oct. 27	at Bloomsburg	1:30	14 — Bloomsburg 7
Nov. 3	Slippery Rock	1:30	14 — at Mansfield 13
Nov. 9	at West Chester	7:30	13 — at Lafayette 28

LAST YEAR'S GAME

	Scori	ng				
	1	2	3	4	Total	_
Bloomsburg	0	0	0	7	7	
Kutztown	0	7	0	7	14	

SCORING SUMMARY

KU	0:41	(2)	Magistro — 2 yard run (Fairchild kick) 0-7	
BU	14:58	(4)	Flickner — 2 yard run (Farris kick) 7-7	
KU	8:49	(4)	Reed — 25 yard pass from Kline (Fairchild kick)	7-14

RU	KU
	21
	45/130
21/14/1	31/18/1
160	215
64	76
217	345
2/2	5/2
6/45	7/58
7/37.4	7/31.1
	160 64 217 2/2 6/45

WEST CHESTER UNIVERSITY

November 3 — 1:30 P.M.
Farrell Stadium, West Chester, PA
WCU FACTS AND CONTACTS

Location: West Chester, PA 19383

Enrollment: 8,449

Nickname: Golden Rams Colors: Purple and Gold Head Coach: Dan Hale

Overall Record (yrs.): First Year

1983 Record: 7-3

Athletic Director: Richard Yoder

Sports Information Director: Nevin Morris

Phone: Office — 215-436-3316 Home — 215-436-5629 Pressbox Phone: 215-436-2160

Lettermen Returning: 37
Basic Offense: Split Back Veer

Basic Defense: 5-2



DANNY HALE HEAD COACH

1984 SCHEDULE

Sept. 8	at American International	1:30	35 - at 1
Sept. 15	at Glassboro State	7:30	10 - Gla
Sept. 22	at Delaware	1:30	21 - Ch
Sept. 29	at Indiana	1:30	10 - Mil
Oct. 5	East Stroudsburg	7:30	25 - at
Oct. 13	at Cheyney	1:30	29 - Shi
Oct. 20	Mansfield	1:30	7 — at
Oct. 27	at Millersville	1:30	17 — at 1
Nov. 3	Bloomsburg	1:30	30 - at I
Nov. 9	Kutztown	7:30	40 - Ind

1983 RESULTS

ICCOTILECTIO
35 — at Delaware 27
10 — Glassboro State 0
21 — Cheyney 7
10 — Millersville 16
25 — at Bloomsburg 24
29 — Shippensburg 15
7 — at Kutztown 16
17 — at East Stroudsburg 14
30 — at Fayetteville St
40 — Indiana

LAST YEAR'S GAME

 -	-	 -	-		
					Scoring
					1

	1	2	3	4	Total	
Bloomsburg	2	3	0	23	25	
West Chester	14	3	7	0	24	

SCORING SUMMARY

WCU 8:51 (1) Irving — 10 yard pass from Horrocks (Wentling kick)	0-7
WCU 7:45 (1) Horrocks — 31 yard run (Wentling kick) 0-14	
BU 1:34 (1) Safety Tyson tackles Horrocks in endzone 2-14	
BU 3:56 (2) Farris — 41 yard field goal 5-14	
WCU 0:29 (2) Wentling — 55 yard field goal 5-17	
WCU 5:27 (3) Irving — 6 yard run (Wentling kick) 5-24	
BU 14:17 (4) Flickner — 1 yard run (Farris kick) 12—24	
BU 4:35 (4) Kelley — 4 yard run (Farris kick) 19-24	
BU 1:52 (4) Grande — 21 yard pass from Glovas (Pass failed) 25-2	24

	OIAIIOIIOO		
	BU	WCU	
First Downs	18	16	
Rushing Att./Net Yards	48/134	40/311	
Passes Att./Comp./Int.	28/12/1	24/8/1	
Net Yards Passing	166	80	
Net Yards Passing	166	80	
Total Offensive Plays	76	64	
Total Net Yards	304	391	
Fumbles/Lost	1/1	2/1	
Penalties/Yards	3/20	8/75	
Punts/Average	6/36.2	6/36.2	

LYCOMING COLLEGE

November 10 — 1:30 P.M. College Field, Williamsport, PA

LC FACTS AND CONTACTS

Location: Williamsport, PA 17701

Enrollment: 1,250
Nickname: Warriors
Colors: Blue and Gold
Head Coach: Frank Girardi
Overall Record: 7-2-1

Athletic Director: Frank Girardi

Sports Information Director: Jerry Zufelt

Phone: Office — 717-326-1951 Home — 717-326-0851

Pressbox Phone: N/A Lettermen Returning: 36

Basic Offense: Pro I, Split Backs

Basic Defense: 5-2



HEAD COACH FRANK GIRARDI

4	QS	AS	C	CH	IE	n	П		E
-	30	34	0	υг	16	u	u	ы	_

1983 RESULTS

Sept. 8	at Lock Haven	1:30 p.m.	LOCK HAVEN	14-0	W
	at Susquehanna	1:30 p.m.	SUSQUEHANNA	3-3	Т
Sept. 22	at Wilkes	1:30 p.m.	WILKES	59-0	W
Sept. 29	WIDENER	1:30 p.m.	at Widener	37-0	W
Oct. 6	at Albright	7:30 p.m.	ALBRIGHT	14-0	W
Oct. 13	UPSALA	1:30 p.m.	at Upsala	31-0	W
Oct. 20	MORAVIAN	1:30 p.m.	at Morvian	7-10	L
Oct. 27	at Juniata	1:30 p.m.	JUNIATA	20-7	W
Nov. 3	at Delaware Valley	1:30 p.m.	DELAWARE VALLEY	21-20	W
Nov. 10	BLOOMSBURG	1:30 p.m.	at Bloomsburg	10-28	L

LAST YEAR'S GAME

	Scori	ng				
	1	2	3	4	Total	
Bloomsburg	7	7	7	7	28	
Lycoming	3	0	0	7	10	

SCORING SUMMARY

12:32	(1)	Flickner - 81 yard run (Farris kick) 7-0	
8:44	(1)	Fricke — 34 yard field goal 7-3	
7:27	(2)	Flickner — 28 yard pass from Glovas (Farris kick)	14-3
1:28	(3)	Kucewicz — 4 yard pass from Glovas (Farris kick)	21-3
14:04	(4)	Kucewicz — 40 yard pass from Grande (Farris kick)	28-3
12:08	(4)	Breslin — 29 yard pass from Barreth (Fricke kick)	28-10
	8:44 7:27 1:28 14:04	8:44 (1) 7:27 (2) 1:28 (3) 14:04 (4)	8:44 (1) Fricke — 34 yard field goal 7-3 7:27 (2) Flickner — 28 yard pass from Glovas (Farris kick) 1:28 (3) Kucewicz — 4 yard pass from Glovas (Farris kick) 14:04 (4) Kucewicz — 40 yard pass from Grande (Farris kick)

	BU	LC
First Downs	11	16
Passes Att./Comp./Yards	37/133	48/143
Passes Att./Comp./Int.	14/9/0	23/10/3
Net Yards Passing	123	101
Total Offensive Plays	51	71
Total Net Yards	256	244
Fumbles/Lost	2/1	1/0
Penalties/Yards	10/70	9/84
Punts/Average	7/30.2	4/24.0

B.U. ALL-TIME RECORDS

SINGLE GAME RECORDS

	SINGLE	AINE RECORDS		
PASSING				
Most Attempts	55	R. Lichtel	West Chester	1967
Most. Comp.	32	R. Lichtel	L. Haven/Mansf.	1967
Most Yd. Gain	360	R. Lichtel	Mansfield	1967
Most TD's	5	R. Lichtel	L. Haven/Mansf.	1967
Longest Pass	91	T. Schneider	E. Stroudsburg	1969
Longest TD	91	T. Schneider	E. Stroudsburg	1969
			E. Stroudsburg	1972
Best Average	80%	J. Geiger		
Most Interceptions	5	J. Geiger	Lock Haven	1972
	5	K. Zipko	West Chester	1975
Yds./Comp. (minimum 5)	30.4	D. Rohrer	Shippensburg	1961
RUSHING				
Most Carries	38	J. Gruber	E. Stroudsburg	1972
	207		Kutztown	1977
Most Yards		M. Morucci		
Highest Average	23.3	B. Firestine	Mansfield	1968
Longest Run	86	E. Watts	California	1956
Most TD's	3	J. Geiger	Cheyney	1972
	3	J. Gruber	E. Stroudsburg	1972
	3	M. Morucci	E. Stroudsburg	1977
Longest TD	84	M. Morucci	Kutztown	1977
RECEIVING				
Most Caught	15	R. Tucker	Susquehanna/	1967
			West Chester	
Most Yards	290	R. Tucker	Susquehanna	1967
Most TD's	4	S. Kucharski	Shippensburg	1967
	4	R. Tucker	Millersville	1967
Longest & Longest TD	91	G. Berger	E. Stroudsburg	1969
Longest & Longest 1D	91		E. Stroudsburg	1969
Mana Indonesial and		G. Berger		
Most Interceptions	3	D. Weir	Kutztown	1967
	3	L. Welles	Kutz./Shipp.	1974
Most Rt. TD	1	(Too Numerous)		
Longest Interception	85	M. Scott	King's	1961
Longest for TD	85	M. Scott	Kings	1961
TOTAL OFFENSE				
	04	D Liebtel	Marat Observer	1007
Most Plays	61	R. Lichtel	West Chester	1967
Most Yards	425	R. Lichtel	Shippensburg	1967
Highest Average	9.1	R. Lichtel	Shippensburg	1967
Most Points	26	R. Tucker	Millersville	1967
All Purpose	347	J. Browning	King's	1954
Total Yards	425	R. Lichtel	Shippensburg	1967
PUNTING		5 6. 111		4074
Most Punts	12	D. Stellfox	Lock Haven	1971
Longest	83	S. Covington	Delaware St.	1957
Highest Average	53.0	S. Covington	Mansfield	1957
Most Blocked	1 .	(Too Numerous)		
DETUDNO				
RETURNS				
Most Punt Returns	5	M. Kolojejchick	Lock Haven	1969
			Susquehanna	1968
Most Yards	101	K. Liebel	Lock Haven	1983
Highest Average	80	J. Browning	California	1954
Longest Punt	80	J. Browning	California	1954
Longest TD	76	J. Browning	King's	1954
Most for TD	1	J. Browning	King's	1954
	6	B. Staton		1975
Most Kickoff Returns			Shippensburg	
Longest Kickoff	101	S. Meszaros	Shippensburg	1981
Longest for TD	101	S. Meszaros	Shippensburg	1981
Highest Average	32.2	C. Bender	Millersville	1973
Most for TD	1	B. Firestine	Mansf./Cheyney	1968

0000000					
SCORING		C V.	ah avald	Chinnanahuun	
Most TD's	4		charski	Shippensburg Millersville	
Mont 1 : DAT	8	R. Tu	perholtzer	Scranton	
Most 1 + PAT Most 2 + PAT	1		Numerous)	Scranton	
Most FG Attempts	4		perholtzer	Lock Haven	1970
Most FG Attempts	4		deral	Mansfield	1968
			Kenna	Wilkes	1979
Most FG Made	2		Kenna	Wilkes	1979
WOST T G WAGE	_		perholtzer	Lock Haven	1970
Longest Attempt	55	R. Fa		Shippensburg	1981
Longest Conversion	51		Kenna	ompronosarg	1979
Most Safeties	1		Numerous)		
Most Points	26	R. Tu		Millersville	1967
	SEAS	ON RE	CORDS		
PASSING					
Most Attempts		415	R. Lichte	el	1967
Most. Comp.		189	R. Lichte		1967
Most Yd. Gain	2	771	R. Lichte	- 1	1967
Most TD's		26	R. Lichte	el	1967
Best Average	53.	5%	J. Peroti	ti	1977
Most Interceptions		23	R. Licht	el	1967
Least Interceptions		3	J. Geige	er	1970
Yds./Comp. (minimum 5)		15.6	M. Canz	ler	1976
Yds./Game	30	07.8	R. Licht	el	1967
RUSHING					
Most Carries		281	M. Moru	ıcci	1979
Most Yards	1	221	M. Moru	icci	1979
Highest Average		6.2	J. Johns	son	1960
Most TD's		12	R. Lang		
RECEIVING					
Most Caught		77	R. Tuck		1967
Most Yards	1	325	R. Tuck		1967
Most TD's		13	R. Tuck		1967
Most Interceptions		10	L. Welle	S	1974
TOTAL OFFENSE				- Info	1007
Most Plays		415	R. Licht		1967
Most Yards	2	2515	R. Licht		1967
Highest Average		8.6	T. Schn		1969
Mant Dainta		22.8	G. Berg		1969
Most Points		101	R. Tuck		1967 1979
All Purpose Total Yards		496 2463	M. Moru R. Licht		1967
	-	403	n. Licit	.61	1307
PUNTING					
Most Punts		64	B. Gabe	el	1983
Highest Average		43.8	L. Welle		1873
Most Blocked		4-	J. Appe	Iton	1975
RETURNS					
Most Punt Returns		23	M. Kolo	jejchick	1968
Most Yards		260		jejchick	1968
Highest Average		12.7		jejchick	1970
Most for TD		1	J. Brow	, ,	1954
Most Kickoff Returns		26	B. State		1975
Highest Average		35.2	B. Fires		1968
Most for TD		2	B. Fires		1968
The state of the s					

SCORING			
Most TD's	13	R. Tucker	1967
Most 1 + PAT	21	Cumens	1954
Most 2 + PAT	3	R. Tucker	1967
	3	L. Beinhower	1967
Most FG Attempts	7	N. Oberholtzer	1974
Most FG Made	6	N. Oberholtzer	1970
Most Points/Game	11.2	R. Tucker	1967
	CAREER RE	CORD	
PASSING			
Most Attempts	651	R. Lichtel	1965-67
Most Comp.	332	R. Lichtel	1965-67
Most Yd. Gain	4953	R. Lichtel	1965-67
Most TD's	43	R. Lichtel	1965-67
Best Average	55%	T. Brokenshire	1970
Most Interceptions	45	J. Geiger	1971-73
Least Interceptions	3	T. Brokenshire	1970
	3	J. Markowski	1974-75
Yds./Comp. (minimum 5)	14.9	R. Lichtel	1965-67
Yds./Game	215.3	R. Lichtel	1965-67
RUSHING			
	705	M M	4070 70
Most Carries Most Yards	785	M. Morucci	1976-79
1001	3536	M. Morucci	1976-79
Highest Average Most TD's	4.9	J. Gruber M. Morucci	1971-73
MOSTIDS	20	M. MOTUCCI	1976-79
RECEIVING			
Most Caught	131	R. Tucker	1965-67
Most Yards	2126	R. Tucker	1965-67
Most TD's	21	S. Kucharski	1965-67
Most Interceptions	13	C. Betterly	1976-78
	13	L. Welles	1972-74
TOTAL OFFENSE			
Most Plays	815	M. Morucci	1976-79
Most Yards	4546	J. Geiger	1971-73
Most Points	162	M. Morucci	1976-79
All Purpose	3914	M. Morucci	1976-79
total Yards	4546	R. Lichtel	1965-69
PUNTING			
Most Punts	155	L. Welles	1972-74
Highest Average	40.3	L. Welles	1972-74
riigiiootzivorago	40.0	E. Welles	131214
RETURNS			
Most Punt Returns	4.7	M. Kolojejchick	1968-70
Most Yards	453	M. Kolojejchick	1968-70
Highest Average	20.9	Toth	1971
Most for TD	1	J. Browning	
Most Kickoff Returns	44	J. Hipp	1976-79
Highest Average	23.96	B. Firestine	1968-70
Most for TD	2	C. Bender	1972-75
COOPING			
SCORING	-		
Most TD's	27	M. Morucci	1976-79
Most 1 + PAT	40	N. Oberholtzer	1970-73
Most FG Made Most Points	8	N. Oberholtzer	1970-73
Most Points Most Points/Game	162 7.6	M. Morucci	1976-79
Wost Forms/Game	7.0	S. Kucharski	1965-67

BLOOMSBURG FOOTBALL 1984

September 8 at Shippensburg

September 15 LOCK HAVEN

(University Family Day)

September 22 EAST STROUDSBURG

(Maroon and Gold Day)

September 29 at Cheyney

October 6 MANSFIELD

(Parents' Day)

October 13 at Millersville

October 20 CALIFORNIA (PA)

(Community Appreciation Day)

October 27 KUTZTOWN

(Homecoming)

November 3 at West Chester

November 10 at Lycoming

*ALL GAMES 1:30 P.M.

